Brief China Economic Update

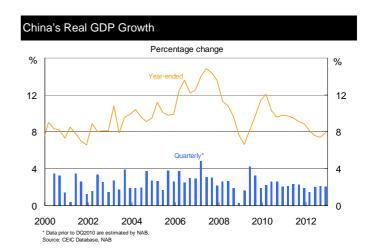
National Australia Bank

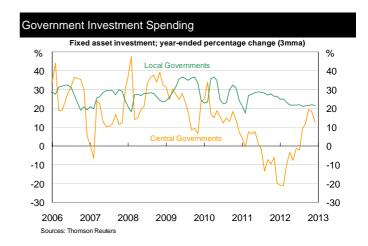
Today's economic data releases for China came in broadly in line with expectations, providing evidence that the economic slowdown may have bottomed in the September quarter. The national accounts show that the economy expanded by 7.9% over the year to the December quarter, up from 7.6% in the June guarter, which is the first time growth has accelerated in two years. However, revised q-o-q growth rates suggest the economy's growth momentum stabilised around the June quarter and has remained relatively steady; q-o-q growth was 2% in the quarter (from a 2.1% revised rate in Q3). The outcome was slightly stronger than our forecast for 7.6% y-o-y growth made late last year, largely reflecting the much stronger than expected foreign trade result. Average growth for 2012 came in at 7.8%, slightly stronger than our previous forecast of 7.7%. Note that all figures in this brief may change slightly once all revisions to the data are available.

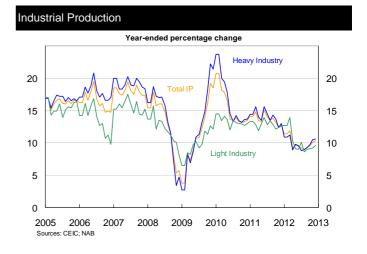
China's partial economic indicators recorded some improving trends over recent months, although some of the outcomes for December were a little mixed. Overall however, the trend appear to support our expectation for a continued recovery in GDP growth in H1 2013, assisted by ongoing government spending although public investment appears to have slowed in December and improving confidence in the real estate and external trade sectors. Consumption should also remain supportive.

Looking at the particulars, industrial production was broadly in line with market expectations, increasing 10.3% over the year to December, up slightly from 10.1% the previous month. Electricity production, considered a bellwether of economic activity, decelerated slightly to 7.6%. Growth in cement production also slowed, possibly reflecting the easing in construction, but the auto sector showed signs of recovery with production growth accelerating to 5.3 per cent over the year. Seasonally adjusted data show that month on month growth in total IP remained at 0.9%. The solid IP result was consistent with the closely watched manufacturing PMI measures, with both the HSBC and official measures pointing to modest growth for the month. While the acceleration of IP by heavy industries had been indicative of the government's investment stimulus program, light industry picked up in December, possibly reflecting improved demand for tradable goods.

Turning to consumption, nominal retail sales growth accelerated again to 15.2% over the year to December (up from 14.9%), although this was partly driven by an increase in the price of consumer goods. Real retail sales growth remained around 13%. By commodity, sales growth of furniture and construction materials picked up, as did the sale of autos and petrol. Retail sales growth has been supported by solid increases in per capita disposable income, which has increased 11/2 per cent over the year (faster than nominal GDP). Consumer confidence eased slightly in December, by remains buoyed by rapid income growth, subdued inflation, and renewed optimism following the recent leadership transition.







Fixed asset investment continued to grow at a robust pace in December, although our estimates suggest that the pace of growth has eased slightly; FAI increased 20.2% y-o-y (down from 20.9%). The improvement we saw in real estate investment last month appears to have been partly unwound, although construction may have been affected by cold weather. Government investment also slowed in the month (see chart on p.1). The business climate index and entrepreneur confidence both improved in the fourth quarter, signalling that improving sentiment toward the economy and real estate sector could soon filter through to business activity.

External trade data for December (released earlier this month) surprised on the upside, suggesting that external demand has picked up, while better than expected imports also bodes well for domestic demand. The trade surplus rose sharply in the month to US\$31.2bn. Growth in merchandise exports came in at 14.1% over the year, well above market expectations of 5%. This outcome reflected a broad based improvement in exports, and is consistent with an improvement in export orders in recent months. Exports to most major trading partners accelerated, which included a surprising pick up in exports to Europe. Nevertheless, the outlook for export demand remains uncertain in the current climate.

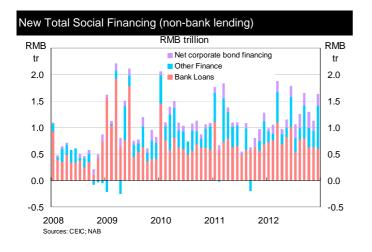
Year-ended CPI growth rose to 2.5% in December (from 2% over the year to November), driven by an acceleration in food costs – partly attributable to supply disruptions from cold weather. While base effects are expected to boost headline CPI numbers over coming months, upstream prices are still suggesting relatively benign inflation pressures; the PPI fell 1.9% over the year.

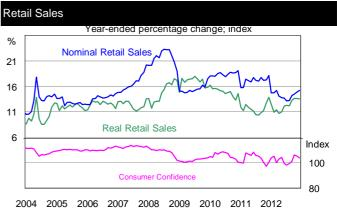
Chances of another interest rate cut by the PBoC have all but evaporated due to improvements in activity, and while we have not ruled out another cut in reserve requirements, the PBoC has scaled back net liquidity injections in recent months. We continue to expect a 50bp reduction in reserve requirements early this year to alleviate tightness in money markets. New bank loans came in below expectation in December (RMB 454 bn), but an acceleration in non-bank lending suggests that the demand for credit remains robust. This year we expect growth to recover to around 8%, with the PBoC possibly commencing monetary tightening later in the year if inflation pressures start to return.

Statistical releases available here:

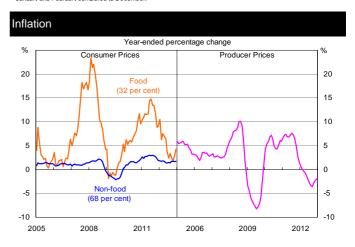
National Bureau of Statistics

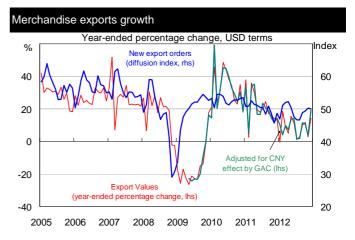
A more comprehensive note will be released in the coming week.

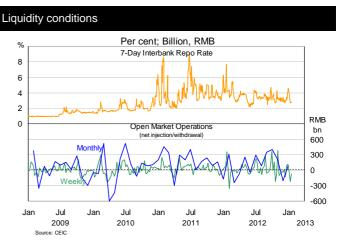




* No observation is shown for January due to the effect of Chinese New Year; Feburary shows the average of January and February compared to December.







China Briefing 18 January 2013

Signs of a real estate turn around in China?

- Of all the potential uncertainties facing the Chinese economy - sluggish global demand, European sovereign debt risks, local government debts - the risk of a domestic real estate market collapse (or conversely, a renewed bubble) is considered to be one of the biggest risks to watch for many analysts. The real estate sector has been a major driver of Chinese growth, thus a sharp correction would have a significant impact on other sectors of the economy. The sector directly contributes over 10 per cent of GDP via real estate investment (see graph), however, the total contribution to the economy is much larger once wealth and income effects are included, not to mention the benefits reaped by related industries.
- Chinese authorities have introduced a number of policy measures in recent years to address concerns over a real estate bubble and growing unrest over the lack of affordable housing. Such measures included stricter requirements on down payments, restrictions on multiple home purchases, a very large affordable housing construction scheme and the introduction of property taxes in Shanghai and Chongging. There was also a noticeable tightening in monetary policy through 2010/11, with numerous interest rate and reserve requirement ratio hikes, although these were targeted at inflationary pressures more generally.
- These policies appeared to have had some success in deflating the sector over the past 12-months, although more benign economic conditions (at home and abroad) would have also played a part. Residential real estate investment has now slowed relative to the rest of the economy (which has also eased), while house prices have declined from their peaks. Official statistics show prices for new houses are currently around 0.9 per cent below previous peaks, while existing dwellings are 1.9 per cent lower. This is a fairly significant reversal in an economy when incomes are growing rapidly. Consequently, home affordability appears to have improved last year, particularly in cities where property curbs were strictest, although price-to-income ratios remain elevated by most standards.
- However, with the economy slowing more rapidly than many anticipated last year, authorities (particularly some local governments that are heavily reliant on income from property transactions) hinted that they may begin to temper some of the curbs on real estate - a sentiment that was swiftly quashed by central government. Officials have continued to emphasise the need for property curbs, although the emphasis appears to have shifted towards cracking down on speculative investment rather than lowering prices as well.
- Nevertheless, monetary conditions have been loosened via 150bp in cuts to RRR and 50bps in cuts to interest rates in late 2011 and 2012 (along with an increase in interest rate setting flexibility for banks). Credit has also been made more available for first home buyers. Following this, real estate bank loans picked up after H1 2012, driven by a rise in mortgage credit (developer credit has remained relatively steady). Both the volume and value of residential transactions have picked up in H2 2012, and real estate investment has also started to improve in recent months.
- Given these trends, it is possible that authorities would move to stifle the apparent recovery in the sector if necessary to prevent another bubble from forming. With real estate credit, prices and construction activity all picking up, authorities will be sure to keep a close watch on the sector, particularly as the rising stock of unsold floor space continues to put pressure on developers. Authorities are already widely

Direct contribution of real estate sector has been large



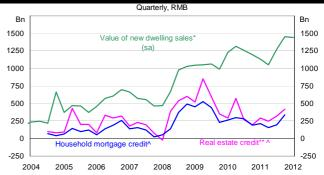
House Price to Income Ratios



ite; Shenzhen is using 2011 data

es: CEIC: NAB estimates

Mortgage Credit and New Dwelling Sales

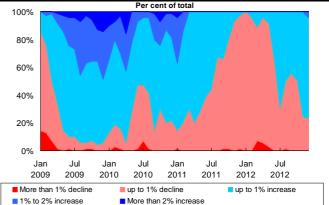


* Estimated by NAB. Includes only new dwellings (pre-sales or completed).

** Includes finance to real estate developers

^Non-break adjusted

Monthly Residential Prices Growth Per cent of total 100%



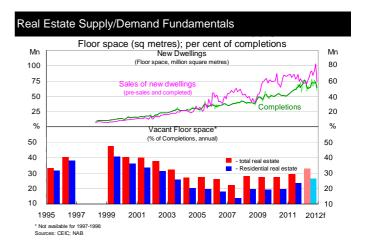
China Briefing 18 January 2013

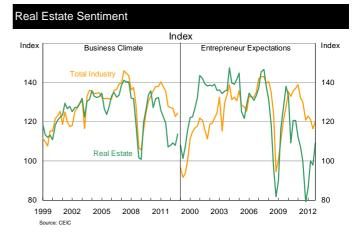
expected to expand the current property tax trial to more cities this year, although this may be used to phase out the existing administrative curbs.

 Significant amounts of investment in property over the past decade and the rise of shadow banking activity have heightened the risks stemming from the sector. Measures taken to date have managed to strike a reasonable balance between maintaining economic growth while helping to align the real estate market to fundamentals. Maintaining greater balance in the sector will be a major challenges facing China's new leadership.

For more information, please contact

James Glenn 0392088129





China Briefing 18 January 2013

Global Markets Research

Peter Jolly Global Head of Research +61 2 9237 1406

Australia

Economics

Rob Henderson Chief Economist, Markets +61 2 9237 1836

Spiros Papadopoulos Senior Economist +61 3 8641 0978

David de Garis Senior Economist +61 3 8641 3045

FX Strategy

Ray Attrill Global Co-Head of FX Strategy +61 2 9237 1848

Emma Lawson Senior Currency Strategist +61 2 9237 8154

Interest Rate Strategy

Skye Masters Head of Interest Rate Strategy +61 2 9295 1196

Rodrigo Catril Interest Rate Strategist +61 2 9293 7109

Credit Research

Michael Bush Head of Credit Research +61 3 8641 0575

Ken Hanton Senior Credit Analyst +61 2 9237 1405

Equities

Peter Cashmore Senior Real Estate Equity Analyst +61 2 9237 8156

Jenny Khamphet Senior Real Estate Equity Analyst +61 2 9237 9538

New Zealand

Stephen Toplis Head of Research, NZ +64 4 474 6905

Craig Ebert Senior Economist +64 4 474 6799

Doug Steel Markets Economist +64 4 474 6923

Mike Jones Currency Strategist +64 4 924 7652

Kymberly Martin Strategist +64 4 924 7654

UK/Europe

Nick Parsons
Head of Research, UK/Europe,
and Global Co-Head of FX Strategy

+ 44 207 710 2993

Gavin Friend Markets Strategist +44 207 710 2155

Tom Vosa Head of Market Economics +44 207 710 1573

Simon Ballard Senior Credit Strategist +44 207 710 2917

+44 207 710 1532

Derek Allassani Research Production Manager

Group Economics

Alan Oster Group Chief Economist +61 3 8634 2927

Tom Taylor

Head of Economics, International

+61 3 8634 1883

Rob Brooker

Head of Australian Economics

+61 3 8634 1663

Alexandra Knight Economist – Australia +(61 3) 9208 8035

Vacant

Economist – Agribusiness +(61 3) 8634 3470

Dean Pearson

Head of Industry Analysis +(61 3) 8634 2331

Robert De Iure

Senior Economist – Property

+(61 3) 8634 4611

Brien McDonald

Economist - Industry Analysis

+(61 3) 8634 3837

Gerard Burg

Economist - Industry Analysis

+(61 3) 8634 2778

John Sharma

Economist - Sovereign Risk

+(61 3) 8634 4514

James Glenn Economist – Asia +(61 3) 9208 8129

Tony Kelly

Economist – International +(61 3) 9208 5049

Important Notice

This document has been prepared by National Australia Bank Limited ABN 12 004 044 937 AFSL 230686 ("NAB"). Any advice contained in this document has been prepared without taking into account your objectives, financial situation or needs. Before acting on any advice in this document, NAB recommends that you consider whether the advice is appropriate for your circumstances. NAB recommends that you obtain and consider the relevant Product Disclosure Statement or other disclosure document, before making any decision about a product including whether to acquire or to continue to hold it.

China Briefing 18 January 2013

Important Notices

Disclaimer: This document has been prepared by National Australia Bank Limited ABN 12 004 044 937 AFSL 230686 ("NAB"). Any advice contained in this document has been prepared without taking into account your objectives, financial situation or needs. Before acting on any advice in this document, NAB recommends that you consider whether the advice is appropriate for your circumstances. NAB recommends that you obtain and consider the relevant Product Disclosure Statement or other disclosure document, before making any decision about a product including whether to acquire or to continue to hold it. Products are issued by NAB unless otherwise specified.

So far as laws and regulatory requirements permit, NAB, its related companies, associated entities and any officer, employee, agent, adviser or contractor thereof (the "NAB Group") does not warrant or represent that the information, recommendations, opinions or conclusions contained in this document ("Information") is accurate, reliable, complete or current. The Information is indicative and prepared for information purposes only and does not purport to contain all matters relevant to any particular investment or financial instrument. The Information is not intended to be relied upon and in all cases anyone proposing to use the Information should independently verify and check its accuracy, completeness, reliability and suitability obtain appropriate professional advice. The Information is not intended to create any legal or fiduciary relationship and nothing contained in this document will be considered an invitation to engage in business, a recommendation, guidance, invitation, inducement, proposal, advice or solicitation to provide investment, financial or banking services or an invitation to engage in business or invest, buy, sell or deal in any securities or other financial instruments.

The Information is subject to change without notice, but the NAB Group shall not be under any duty to update or correct it. All statements as to future matters are not guaranteed to be accurate and any statements as to past performance do not represent future performance.

The NAB Group takes various positions and/or roles in relation to financial products and services, and (subject to NAB policies) may hold a position or act as a price-maker in the financial instruments of any company or issuer discussed within this document, or act and receive fees as an underwriter, placement agent, adviser, broker or lender to such company or issuer. The NAB Group may transact, for its own account or for the account of any client(s), the securities of or other financial instruments relating to any company or issuer described in the Information, including in a manner that is inconsistent with or contrary to the Information.

Subject to any terms implied by law and which cannot be excluded, the NAB Group shall not be liable for any errors, omissions, defects or misrepresentations in the Information (including by reasons of negligence, negligent misstatement or otherwise) or for any loss or damage (whether direct or indirect) suffered by persons who use or rely on the Information. If any law prohibits the exclusion of such liability, the NAB Group limits its liability to the re-supply of the Information, provided that such limitation is permitted by law and is fair and reasonable.

This document is intended for clients of the NAB Group only and may not be reproduced or distributed without the consent of NAB. The Information is governed by, and is to be construed in accordance with, the laws in force in the State of Victoria, Australia.

Analyst Disclaimer: The Information accurately reflects the personal views of the author(s) about the securities, issuers and other subject matters discussed, and is based upon sources reasonably believed to be reliable and accurate. The views of the author(s) do not necessarily reflect the views of the NAB Group. No part of the compensation of the author(s) was, is, or will be, directly or indirectly, related to any specific recommendations or views expressed. Research analysts responsible for this report receive compensation based upon, among other factors, the overall profitability of the Global Markets Division of NAB.

United Kingdom: If this document is distributed in the United Kingdom, such distribution is by National Australia Bank Limited, 88 Wood Street, London EC2V 7QQ. Registered in England BR1924. Head Office: 800 Bourke Street, Docklands, Victoria, 3008. Incorporated with limited liability in the State of Victoria, Australia. Authorised and regulated in the UK by the Financial Services Authority. This document is intended for Investment Professionals (as such term is defined in the Financial Services and Markets Act 2000 (Financial Promotion) Order 2005), such persons having professional experience in matters relating to investments, and should not be passed to, or relied upon by, any other person who does not have professional experience in matters relating to investments, including but not limited to persons defined as retail clients by the rules of the United Kingdom's Financial Services Authority.

USA: If this document is distributed in the United States, such distribution is by nabSecurities, LLC. This document is not intended as an offer or solicitation for the purchase or sale of any securities, financial instrument or product or to provide financial services. It is not the intention of nabSecurities to create legal relations on the basis of information provided herein.

Hong Kong: In Hong Kong this document is for distribution only to "professional investors" within the meaning of Schedule 1 to the Securities and Futures Ordinance (Cap. 571, Laws of Hong Kong) ("SFO") and any rules made thereunder and may not be redistributed in whole or in part in Hong Kong to any person. Issued by National Australia Bank Limited, a licensed bank under the Banking Ordinance (Cap. 155, Laws of Hong Kong) and a registered institution under the SFO (central entity number: AAO169).

New Zealand: This publication has been provided for general information only. Although every effort has been made to ensure this publication is accurate the contents should not be relied upon or used as a basis for entering into any products described in this publication. To the extent that any information or recommendations in this publication constitute financial advice, they do not take into account any person's particular financial situation or goals. Bank of New Zealand strongly recommends readers seek independent legal/financial advice prior to acting in relation to any of the matters discussed in this publication. Neither Bank of New Zealand nor any person involved in this publication accepts any liability for any loss or damage whatsoever may directly or indirectly result from any advice, opinion, information, representation or omission, whether negligent or otherwise, contained in this publication. National Australia Bank Limited is not a registered bank in New Zealand.

Japan: National Australia Bank Ltd. has no license of securities-related business in Japan. Therefore, this document is only for your information purpose and is not intended as an offer or solicitation for the purchase or sale of the securities described herein or for any other action.