# **Brief China Economic Update**

# National Australia Bank

The most recent batch of partial economic indicators provide further evidence that China's economy may be stabilising, supported by improved foreign demand and a shift in policy stance. There may have also been a delayed impact from rapid credit growth earlier in the year, although tighter monetary conditions since June will be offsetting.

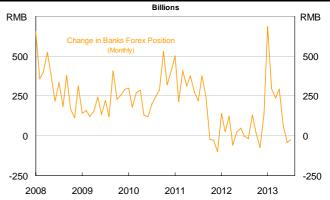
Domestic demand is tracking better. Industrial production, business investment and retail sales were all above expectations for the month, in line with our forecast for China's growth to stabilise in the second half of 2013. Better than expected exports growth has been a welcome sign for the economy, although other big export oriented countries in the region have not been faring quite so well. Concerns over the coming US Fed tapering have also exposed vulnerabilities within emerging Asia, although the biggest problems have largely been restricted to the big deficit countries such as India. Nevertheless, indicators suggest that net foreign inflows have halted, contributing to tighter liquidity conditions within China that may weigh on domestic activity.

The recent pick up in activity is not expected to continue much beyond the end of this year as efforts to rebalance and restructure the economy gain more traction. We have maintained our forecast of 7.5% growth for 2013, decelerating to 71/4% next year. Regarding the monetary policy outlook, we expect the central bank to continue ensuring adequate liquidity for domestic banks while maintaining tighter overall monetary conditions to discourage speculative investment and rapid credit growth. The main policy instruments – reserve requirements and benchmark lending rates – are expected to remain unchanged for some time despite relatively benign inflation. However, a cut to reserve requirements can not be completely ruled out and may depend on how US Fed QE tapering unfolds. Also, we would expect to see more aggressive monetary easing should growth be at risk of dipping below the implied 7% floor. In contrast, we expect fiscal policy to remain accommodative, albeit more targeted than in the past.

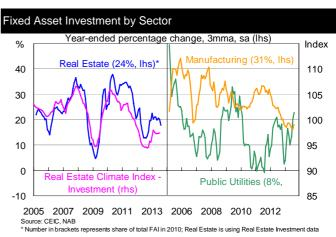
Turning to the partial indicators in more detail, industrial production growth accelerated to 10.4% y-o-y in August (from 9.7%), consistent with rising merchandise exports, business investment and retail sales. Both major manufacturing PMI's also rose in the month. The official NBS index increased to 51 (from 50.3) indicating further expansion for large and state owned enterprises. The Markit index, more representative of small and medium sized firms, was 50.1 in August (up from 47.7) indicating a more modest expansion. By type, production of construction related material remains robust. Steel output rose 15.6% over the year to August, while cement production eased slightly to 8.2%. As for other products, vehicle and textile production eased to 14.8% and 8.1% respectively, while power generation accelerated to 13.4%.

On the services side, the PMI eased in August, but is still pointing to robust expansion (53.9, down from 54.1). The employment component picked up in the month and continues to show expansion in labour demand. Favourable government policies and a structural shift in the Chinese economy should see this sector continue to expand.

### Net capital inflows have stopped, but no sign of dramatic outflow Billions



#### **Industrial Production** Seasonally and Chinese New Year adjusted Index Index Industrial production growth (Year-ended % change, lbs 20 60 16 55 12 50 8 45 40 NBS PM 0 35 2005 2006 2007 2008 2009 2010 2011 2012 2013 Adjusted for Chinese New Year Source: CEIC, Nah



China Briefing 10 September 2013

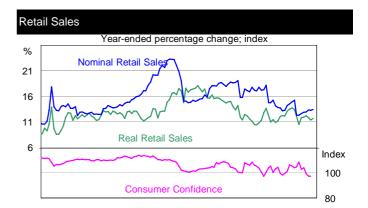
Our estimates of fixed asset investment growth show that momentum picked up again in August with growth rising to 21.6% y-o-y, up from 20.2% y-o-y in July. By sector, manufacturing investment showed signs of improvement having faced headwinds from overcapacity in some industries and weak profits growth, rising 22% y-o-y in August (up from 17% in July) Utilities investment eased back from the relatively rapid growth in recent months, which could reflect an easing in public infrastructure investment, although the series tends to be volatile; growth is still elevated in trend terms. In August, central government investment growth eased sharply to 3% (down from 24%), partly reflecting base effects following a 13% m-o-m jump last August. Growth in real estate investment has been volatile over the past year, but remains above 2012 lows. However, growth eased noticeably in August to around 13% y-o-y. Forward indicators of investment were mixed this month, but annual growth in newly started investment projects picked up. Growth in total floor space started in the month softened, but real estate developer finance rose.

Nominal retail sales growth was slightly better than market expectations in August, rising to 13.4% y-o-y (up from 13.2% the previous month). However, this is still below the governments target rate of 141/2% for 2013. Accounting for retail prices in the month real growth in retail sales was 11.6% y-o-y (up from 11.3% the previous month). Retail sales have held up reasonably well in light of a noticeable deterioration in consumer confidence, which remained around all time lows in July, and slower income growth in the first half of the year. However, with consumer price inflation remaining muted and the economy apparently stabilising, confidence may start to improve over coming months. The employment component of the PMI picked up to its second highest level in more than a year, but points to below trend labour demand. By product, softer sales growth in automobiles, jewellery and communication devices was offset by stronger growth in other categories, particularly for food items, textiles, household electronics, furniture and construction materials. Plans to levy consumption taxes on more luxury goods could weigh on consumption growth, but may also see a bringing forward of demand.


Trade data for August are looking a little more positive and should continue to pick up as the global economy improves going into 2014. Growth in merchandise export values was 7.2% y-o-y to August (following 5.1% in July and a very weak -3.3% the previous month). This was above market expectations, but still soft relative to history. After adjusting for seasonality, exports rose by 2.2% m-o-m in August. By product, high tech exports rose 6% in August to be up 10.3% y-o-y, while mechanical and electrical exports were up 2.5% to be 7.2% higher over the year. Exports of lower-end goods were softer. This outcome was consistent with an improvement in manufacturing export orders during July and a number of policy measures introduced in recent months to assist the exports sector – these included tax waivers, simpler export procedures, financial support, and a pledge to maintain a more stable exchange rate.

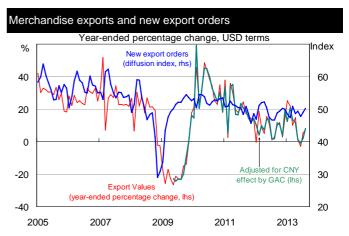
While global growth is expected to improve further, there appears to be a shift taking place in the composition of global growth away from emerging markets and towards the large advanced economies. Growth in the advanced economies remains low, but the trends are improving. Stronger growth in the US is expected to see US Fed "tapering" to begin in coming months, while stimulus measures are having a positive impact on Japan. Even Europe is gradually shifting out of recession. In contrast, headwinds facing a number of emerging economies have had an impact on business sentiment, trade and industry data.

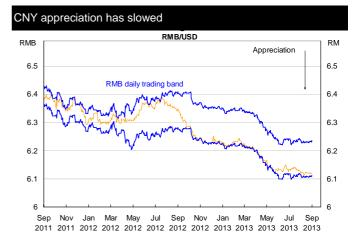
Nevertheless, growth in exports to other east Asian economies (excluding Japan) have picked up from the lows that followed a

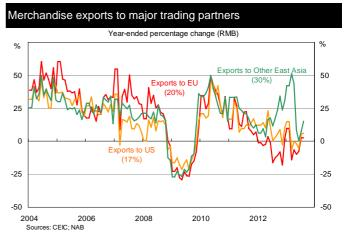


2004 2005 2006 2007 2008 2009 2010 2011 2012 2013









China Briefing 10 September 2013

government crack down on hot money flows and misreporting of trade data. Exports to the United Kingdom, European Union and United States rose by 12.3%, 7.1% and 5.3% y-o-y respectively. Exports to Hong Kong, which were heavily affected by controls on hot money flows, rose in August to be up 6.4% y-o-y, while exports to emerging Asian economies were up sharply.

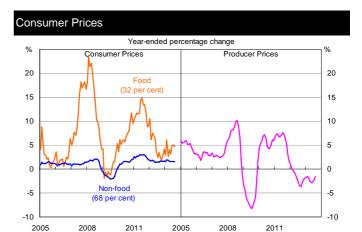
In contrast to exports, imports growth did not build upon the improvement recorded last month. Growth over the year was recorded at 7%, which was below market expectations but much better than the rate of growth posted during the second half of last year. Official estimates suggest that imports fell by 0.4% m-o-m (sa). Nevertheless, the composition of imports tentatively points to more stable domestic demand with imports of goods not for processing and re-export remaining solid in the month. However, imports of raw commodities fell from July's high levels. Imports of crude oil fell by 18% in the month, but remained 161/2% higher on last year, while copper imports fell by 5.6% to be 9% higher y-o-y. Iron ore imports fell 5.6% in August to be 10% higher y-o-y (well down on the 25% y-o-y growth recorded last month). Nevertheless, iron ore demand has remained relatively robust given the tough conditions facing Chinese steel producers, although steel prices have lifted from their June lows, bolstered by government efforts to boost infrastructure spending. With imports growth dipping below expectations, the trade surplus widened in August to US\$28.5 billion (up from US\$17.8 billion in July), the largest since January.

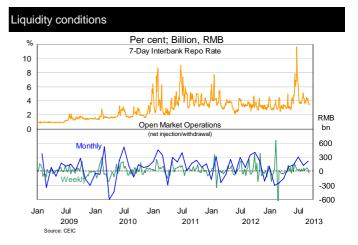
The inflation story has not changed in China since last month. CPI inflation has remained well within the official target of 3.5% for 17 consecutive months; year-ended CPI inflation eased slightly to 2.6% y-o-y in August. Food prices growth softened to 4.7% y-o-y (down from 5.1% in July). Non-food inflation also eased slightly in the month to be 1.5% higher over the year (down from 1.6%). Base effects and an improving global economy could see a boost in the headline CPI over the rest of the year, although idle capacity in some industries has been keeping upstream prices at bay. However, producer prices provided some hope that deflation in the industrial sector may be coming to an end. The PPI rose slightly in the month but remains 1.6% below August of last year (from -2.3% y-o-y in July).

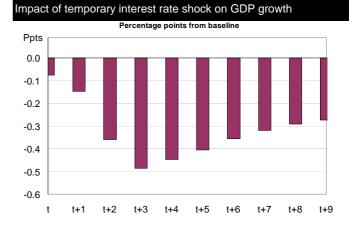
#### Policy expectation:

Subdued inflation pressures have stoked confidence that the central bank will have scope to stimulate the economy if necessary. However, the PBoC may still be hampered by efforts to rein in rapid credit growth and shadow banking. Consequently, GDP growth will probably need to be at risk of falling below the implied floor of acceptable growth (suggested to be around 7%) before the central bank will abandon these efforts and more aggressively stimulate growth. Rather, we expect to see a continuation of the current policy mix which has involved greater management of short-term money market rates to ensure sufficient liquidity for banks, but a tightening of monetary conditions at longer maturities to discourage speculative investment and credit growth. Interest rates across the yield curve have already risen by around 150bp in recent months. Our modelling of a temporary rise in rates of this magnitude suggests a deviation in GDP growth of up to 0.5 ppts from baseline (chart). Nevertheless, total social financing rose more than expected in August to RMB 1,570 billion, while new yuan loans rose less than expected (RMN 711.3 billion). The increase was driven largely by a jump in non-bank lending.

The central bank injected liquidity via money market operations in late August, but injections have generally been too small to significantly ease liquidity. The 7-day interbank repo rate picked up ahead of the end-of-month liquidity squeeze (driven by regulatory requirement) but has subsequently eased back below 3½%. We expect the PBoC to continue to use open market







operations to keep liquidity in the interbank market at acceptable levels although a cut to reserve requirements can not be ruled out if liquidity deteriorates (possibly through a reversal of foreign capital inflows as US Fed tapering begins).

Fiscal and administrative policies will continue to be targeted at supporting near term growth in desirable areas of the economy (eg. infrastructure, environment, SME's, social spending etc.), and data on fiscal spending suggest there is scope for stimulus spending of a similar magnitude to H2 2012. However, local government (LG) debts are still an area of concern – despite efforts to encourage more private funding of public investment products. A review of LG debts is currently underway that may shed more light on the issue (results expected around October).

#### For more information, please contact

James Glenn 0392088129

## **Global Markets Research**

Peter Jolly Global Head of Research +61 2 9237 1406

#### **Australia**

#### **Economics**

Rob Henderson Chief Economist, Markets +61 2 9237 1836

Spiros Papadopoulos Senior Economist +61 3 8641 0978

David de Garis Senior Economist +61 3 8641 3045

#### **FX Strategy**

Ray Attrill Global Co-Head of FX Strategy +61 2 9237 1848

Emma Lawson Senior Currency Strategist +61 2 9237 8154

#### Interest Rate Strategy

Skye Masters
Head of Interest Rate Strategy
+61 2 9295 1196

Rodrigo Catril Interest Rate Strategist +61 2 9293 7109

#### **Credit Research**

Michael Bush Head of Credit Research +61 3 8641 0575

Ken Hanton Senior Credit Analyst +61 2 9237 1405

#### **Equities**

Peter Cashmore Senior Real Estate Equity Analyst +61 2 9237 8156

Jenny Khamphet Senior Real Estate Equity Analyst +61 2 9237 9538

#### **New Zealand**

Stephen Toplis Head of Research, NZ +64 4 474 6905

Craig Ebert Senior Economist +64 4 474 6799

Doug Steel Markets Economist +64 4 474 6923

Mike Jones Currency Strategist +64 4 924 7652

Kymberly Martin Strategist +64 4 924 7654

### **UK/Europe**

Nick Parsons
Head of Research, UK/Europe,
and Global Co-Head of FX Strategy
+ 44 207 710 2993

Gavin Friend Markets Strategist +44 207 710 2155

Tom Vosa Head of Market Economics

+44 207 710 1573 Simon Ballard

Senior Credit Strategist +44 207 710 2917

Derek Allassani

Research Production Manager +44 207 710 1532

# **Group Economics**

Alan Oster Group Chief Economist +61 3 8634 2927

Tom Taylor

Head of Economics, International

+61 3 8634 1883

Rob Brooker

Head of Australian Economics

+61 3 8634 1663

Alexandra Knight Economist – Australia +(61 3) 9208 8035

Vyanne Lai

Economist – Agribusiness +(61 3) 8634 3470

Dean Pearson

Head of Industry Analysis +(61 3) 8634 2331

Robert De lure

Senior Economist - Property

+(61 3) 8634 4611

Brien McDonald

Economist – Industry Analysis

+(61 3) 8634 3837

Gerard Burg

Economist - Industry Analysis

+(61 3) 8634 2778

John Sharma

Economist – Sovereign Risk

+(61 3) 8634 4514

James Glenn Economist – Asia +(61 3) 9208 8129

Tony Kelly

Economist – International +(61 3) 9208 5049

# **Important Notice**

This document has been prepared by National Australia Bank Limited ABN 12 004 044 937 AFSL 230686 ("NAB"). Any advice contained in this document has been prepared without taking into account your objectives, financial situation or needs. Before acting on any advice in this document, NAB recommends that you consider whether the advice is appropriate for your circumstances. NAB recommends that you obtain and consider the relevant Product Disclosure Statement or other disclosure document, before making any decision about a product including whether to acquire or to continue to hold it.

China Briefing 10 September 2013

#### **Important Notices**

**Disclaimer:** This document has been prepared by National Australia Bank Limited ABN 12 004 044 937 AFSL 230686 ("NAB"). Any advice contained in this document has been prepared without taking into account your objectives, financial situation or needs. Before acting on any advice in this document, NAB recommends that you consider whether the advice is appropriate for your circumstances. NAB recommends that you obtain and consider the relevant Product Disclosure Statement or other disclosure document, before making any decision about a product including whether to acquire or to continue to hold it. Products are issued by NAB unless otherwise specified.

So far as laws and regulatory requirements permit, NAB, its related companies, associated entities and any officer, employee, agent, adviser or contractor thereof (the "NAB Group") does not warrant or represent that the information, recommendations, opinions or conclusions contained in this document ("Information") is accurate, reliable, complete or current. The Information is indicative and prepared for information purposes only and does not purport to contain all matters relevant to any particular investment or financial instrument. The Information is not intended to be relied upon and in all cases anyone proposing to use the Information should independently verify and check its accuracy, completeness, reliability and suitability obtain appropriate professional advice. The Information is not intended to create any legal or fiduciary relationship and nothing contained in this document will be considered an invitation to engage in business, a recommendation, guidance, invitation, inducement, proposal, advice or solicitation to provide investment, financial or banking services or an invitation to engage in business or invest, buy, sell or deal in any securities or other financial instruments.

The Information is subject to change without notice, but the NAB Group shall not be under any duty to update or correct it. All statements as to future matters are not guaranteed to be accurate and any statements as to past performance do not represent future performance.

The NAB Group takes various positions and/or roles in relation to financial products and services, and (subject to NAB policies) may hold a position or act as a price-maker in the financial instruments of any company or issuer discussed within this document, or act and receive fees as an underwriter, placement agent, adviser, broker or lender to such company or issuer. The NAB Group may transact, for its own account or for the account of any client(s), the securities of or other financial instruments relating to any company or issuer described in the Information, including in a manner that is inconsistent with or contrary to the Information.

Subject to any terms implied by law and which cannot be excluded, the NAB Group shall not be liable for any errors, omissions, defects or misrepresentations in the Information (including by reasons of negligence, negligent misstatement or otherwise) or for any loss or damage (whether direct or indirect) suffered by persons who use or rely on the Information. If any law prohibits the exclusion of such liability, the NAB Group limits its liability to the re-supply of the Information, provided that such limitation is permitted by law and is fair and reasonable.

This document is intended for clients of the NAB Group only and may not be reproduced or distributed without the consent of NAB. The Information is governed by, and is to be construed in accordance with, the laws in force in the State of Victoria, Australia.

Analyst Disclaimer: The Information accurately reflects the personal views of the author(s) about the securities, issuers and other subject matters discussed, and is based upon sources reasonably believed to be reliable and accurate. The views of the author(s) do not necessarily reflect the views of the NAB Group. No part of the compensation of the author(s) was, is, or will be, directly or indirectly, related to any specific recommendations or views expressed. Research analysts responsible for this report receive compensation based upon, among other factors, the overall profitability of the Global Markets Division of NAB.

United Kingdom: If this document is distributed in the United Kingdom, such distribution is by National Australia Bank Limited, 88 Wood Street, London EC2V 7QQ. Registered in England BR1924. Head Office: 800 Bourke Street, Docklands, Victoria, 3008. Incorporated with limited liability in the State of Victoria, Australia. Authorised and regulated in the UK by the Financial Services Authority. This document is intended for Investment Professionals (as such term is defined in the Financial Services and Markets Act 2000 (Financial Promotion) Order 2005), such persons having professional experience in matters relating to investments, and should not be passed to, or relied upon by, any other person who does not have professional experience in matters relating to investments, including but not limited to persons defined as retail clients by the rules of the United Kingdom's Financial Services Authority.

**USA:** If this document is distributed in the United States, such distribution is by nabSecurities, LLC. This document is not intended as an offer or solicitation for the purchase or sale of any securities, financial instrument or product or to provide financial services. It is not the intention of nabSecurities to create legal relations on the basis of information provided herein.

Hong Kong: In Hong Kong this document is for distribution only to "professional investors" within the meaning of Schedule 1 to the Securities and Futures Ordinance (Cap. 571, Laws of Hong Kong) ("SFO") and any rules made thereunder and may not be redistributed in whole or in part in Hong Kong to any person. Issued by National Australia Bank Limited, a licensed bank under the Banking Ordinance (Cap. 155, Laws of Hong Kong) and a registered institution under the SFO (central entity number: AAO169).

New Zealand: This publication has been provided for general information only. Although every effort has been made to ensure this publication is accurate the contents should not be relied upon or used as a basis for entering into any products described in this publication. To the extent that any information or recommendations in this publication constitute financial advice, they do not take into account any person's particular financial situation or goals. Bank of New Zealand strongly recommends readers seek independent legal/financial advice prior to acting in relation to any of the matters discussed in this publication. Neither Bank of New Zealand nor any person involved in this publication accepts any liability for any loss or damage whatsoever may directly or indirectly result from any advice, opinion, information, representation or omission, whether negligent or otherwise, contained in this publication. National Australia Bank Limited is not a registered bank in New Zealand.

**Japan:** National Australia Bank Ltd. has no license of securities-related business in Japan. Therefore, this document is only for your information purpose and is not intended as an offer or solicitation for the purchase or sale of the securities described herein or for any other action.