

# MLC Quarterly Australian Wealth Sentiment Survey q1 2014

Consumer balance sheets are becoming more conservative, with a heavy emphasis on deposits and paying off debt, and a decline in intentions to invest in direct shares and superannuation.

Less than 5% of Australians think they will have more than enough to retire on, with women particularly concerned.

While there was a wide-reaching fall in share ownership intentions, those on higher incomes are still more likely to identify shares as part of their portfolio mix. Professionals and singles were the only identified categories to continue intentions to increase direct share holdings. VIC, OLD, SA/NT, and NSW showed a decrease in shares as part of their current portfolio mix with TAS and WA the only states to indicate an increase. For investment intentions, all states indicated a decrease in shares over the next three months, and only VIC and NSW showed a reduction in debt repayment intentions. In our special report: MLC Retirement Survey also released today, we examine key drivers concerning financial adequacy for retirement. More than half of Australians do not expect to have enough money to retire, with almost one third expecting a large financial shortfall. By gender, a much larger proportion of women fear they will have insufficient funds to retire compared to men.

Source: 'MLC Wealth Sentiment survey', February 2014, conducted by Gundabluey Research with analysis by NAB Group Economics, 2,051 respondents, weights applied to age, location, and gender. A look at wealth sentiment in more detail reveals:

#### Investment strategy – current

- Investors maintain a conservative risk stance with superannuation, debt repayment, and cash the preferred investment options, with slightly fewer associating their current portfolio mix with direct shares.
- Males continue to have more diversified portfolios across asset types, especially shares.
- Higher income earners typically hold a more diverse higher portfolio mix, especially shares and property, but tend to avoid fixed income securities or alternative investments.

#### Investment strategy – next three months

- Debt repayment and deposits are still the main focus, with reduced interest in shares in this quarter.
- Females intend to increase holdings in investment property and reduce debt.
- SA/NT residents have the strongest intention to divest shares, bonds, and balanced funds, investing more into super.
- Higher income earners favour debt repayment and property, lower income earners still prefer cash.
- Those employed in professional occupations have strong intentions to invest in property, and still slightly positive on shares, while those in technical trades have the strongest intentions to divest shares and hold cash.

- By age, 30–49 year olds are particularly interested in paying off debt and, along with 18–29 year olds, moving into investment property, with those aged 50+ intent on more super and cash.
- By household size, larger households display a strong intention to deleverage and acquire property.

# Concerns about superannuation and investments

- The key concern is still a failure to provide sufficient funds for retirement, with concerns over changes to superannuation rules ranked second.
- Queenslanders are most concerned about funding retirement, missing investment opportunities, and rule changes to super.
- Females are typically more concerned than men across all categories, except rule changes to super.
- Divorced people are most concerned about having inadequate funds for retirement, losing money, inflation, and rule changes to super.

## Life insurance

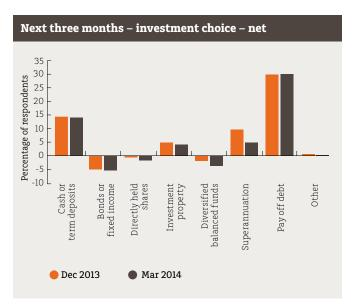
 Demand for life insurance is strongest among higher income earners, and weakest in single person households.

#### **Time to retirement**

 Those with greater than five years to retirement have the strongest intention to invest for growth. This intention also typifies technical and professional workers, higher income earners, people below 50, and those with kids.

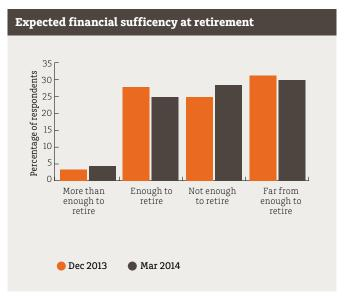
# MLC Quarterly Australian Wealth Sentiment Survey **Q1 2014**

Intentions to add super fall, with more divestment in shares and funds. Debt repayment and deposits still the main focus.

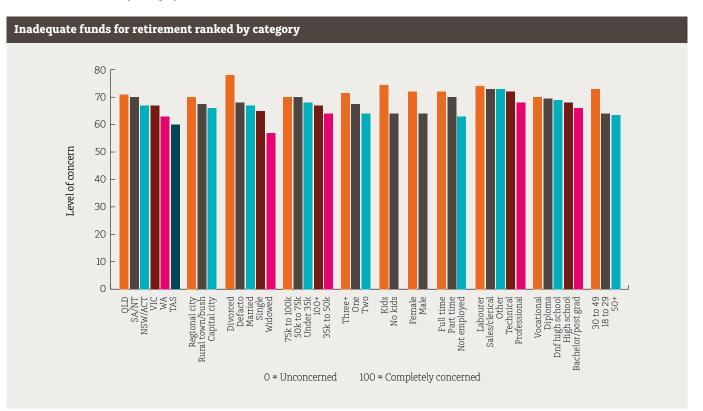


#### **Concerns about superannuation and investments**

In our Quarterly MLC Australian Wealth Sentiment Survey, one question we ask is what concerns respondents have about risks in superannuation and retirement. The following chart shows the concern that continually ranks highest – inadequate funds for retirement—by category. In order to understand Over half of all participants indicate they expect not to have enough money to retire on.

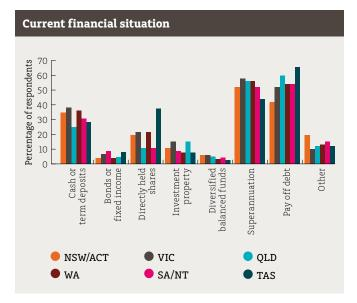


why respondents are concerned about the prospects of being inadequately prepared for retirement, our special report also released this quarter, takes an in-depth look at key drivers of this concern.

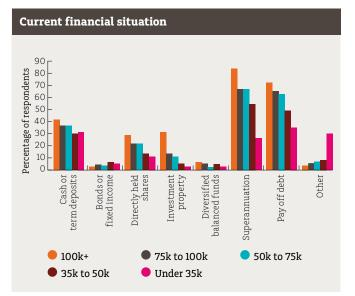


## **Current financial situation**

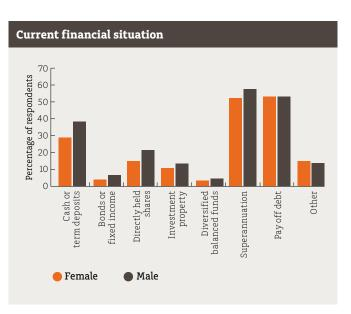
**By state:** TAS is the most active in the share market this quarter. All states are concentrating on paying off debt and topping up superannuation.



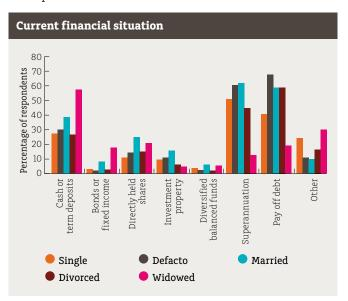
**By income:** Those with higher incomes have a higher portfolio mix, especially superannuation, shares, and investment property.



**By gender:** Males identified with more diverse portfolio structures.

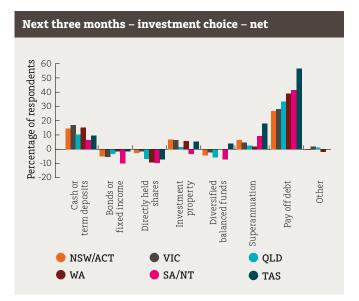


**Marital status:** Those who are widowed have more cash, fixed income, and shares. Defactos concentrated on debt reduction and superannuation.

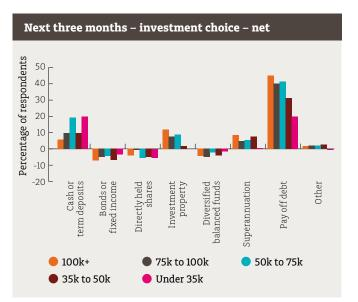


# Investment strategy – net change over the next three months

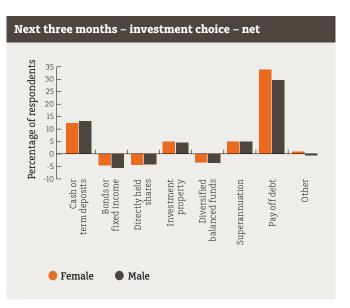
**By state:** SA/NT seeks to divest most in categories outside cash, super, or debt. VIC and NSW are least interested in paying down debt and most interested in property.



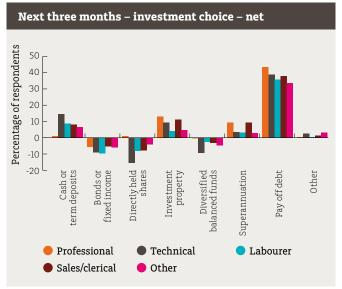
**By income:** Higher earners seek debt repayment and property, lower earners seek cash. Debt repayment reduces with income.



**By gender:** Females and males had similar investment intentions this quarter, although females were more interested in paying off debt and investing in property.

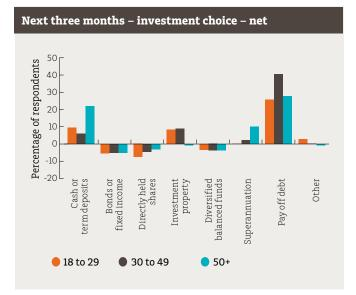


**By employment type:** Technical trades are the least interested in shares and most interested in cash. Professionals are more intent on shares and investment property, but also most keen to pay down debt.



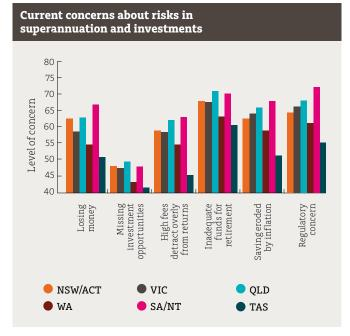
# Investment strategy – net change over the next three months

**By age:** 30-49 year olds are most interested in paying off debt. Those aged 50+ seek cash, while those aged 18–29 are most interested in divesting shares.



## **Concerns about superannuation and investments**

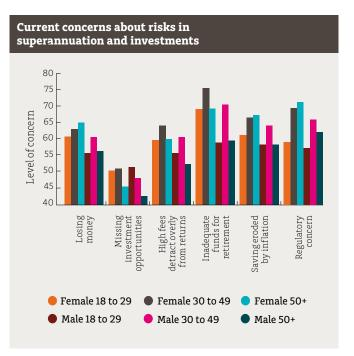
**By state:** SA/NT is the most concerned about retirement risks, especially missing investment opportunities. TAS is typically the least concerned.



**By household size:** Larger households seek investment property and to deleverage.



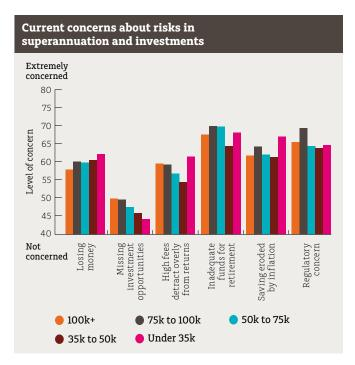
**By gender:** Females aged 30–49 are most concerned about having adequate funds for retirement and fees. This group along with those aged 50+ are also most concerned about regulatory issues.



MLC Quarterly Australian Wealth Sentiment Survey | 5

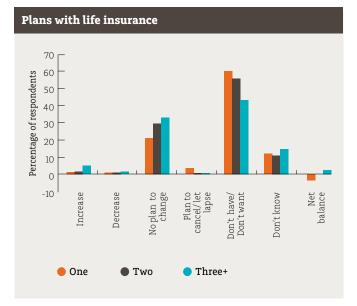
# MLC Quarterly Australian Wealth Sentiment Survey **Q1 2014**

**By income:** Those earning \$50,000 to \$100,000 are most concerned about inadequate funds for retirement. Concern about missed investment opportunities rises with income.

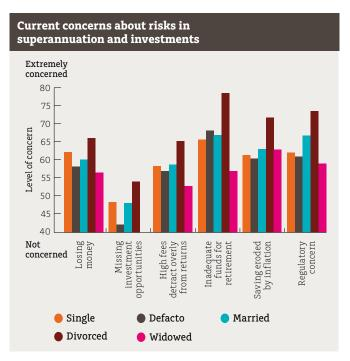


Life insurance plans

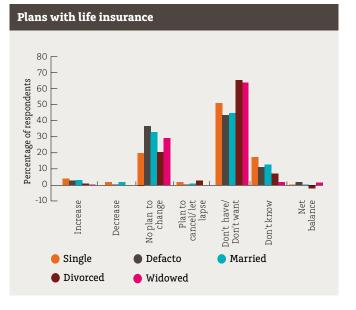
Household size: The larger the household the greater likelihood of holding life insurance.



**By marital status:** Divorced people are by far the most concerned across all categories. Widows are the least concerned across most categories.

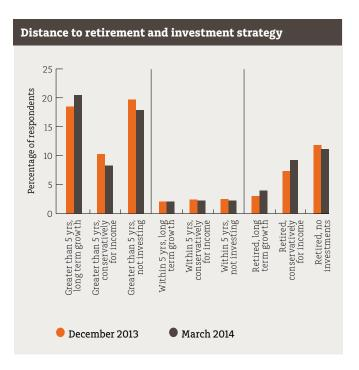


Married and defactos are most likely to hold and add life insurance, divorced are least likely.

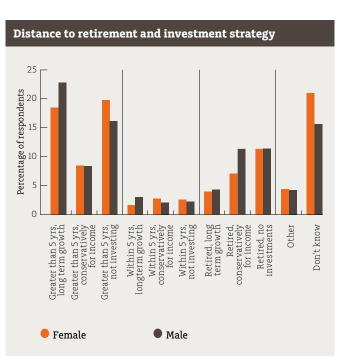


#### **Time to retirement**

Those that are further from retirement have shifted towards strategies for longer term investment growth.



Males are more aggressive in long term retirement intentions.



## **Appendix 1: About the survey**

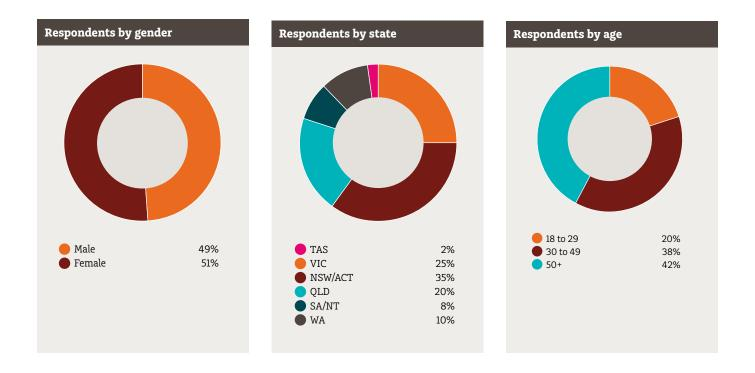
The MLC Quarterly Australian Wealth Sentiment Survey aims to assess the investment environment including investor intentions.

This survey is based on survey participants' responses to seven questions related to:

- Current financial situation asking respondents to indicate current holdings in each asset class.
- Investment intentions asking respondents whether they are likely to invest more or less. This is based on respondents' intentions to change their portfolio mix. Net values shown are the difference in intentions.
- Level of concern related to superannuation and other investments.
- Likely change in life insurance.
- Distance to retirement and investment strategy.

2,051 respondents participated in the survey, with weights applied to age, location, and gender to ensure the survey reasonably reflects the Australian population. The survey was conducted over the period 7 to 26 February 2014.

The breakdown of our survey respondents—by age, location, and gender—is shown in the charts below.



# MLC Quarterly Australian Wealth Sentiment Survey 01 2014

#### Macroeconomic, Industry and Markets Research

#### Australia

Alan Oster Group Chief Economist +(61 3) 8634 2927

Jacqui Brand Personal Assistant +(61 3) 8634 2181

Rob Brooker Head of Australian Economics & Commodities +(61 3) 8634 1663

James Glenn Senior Economist – Australia & Commodities +(61 3) 9208 8129

Vyanne Lai Economist – Agribusiness +(61 3) 8634 0198

Karla Bulauan Economist – Australia & Commodities +(61 3) 8641 4028

Dean Pearson Head of Industry Analysis +(61 3) 8634 2331

Robert De Iure Senior Economist – Property +(61 3) 8634 4611

Brien McDonald Economist – Industry Analysis & Risk Metrics +(61 3) 8634 3837

Amy Li Economist – Industry Analysis +(61 3) 8634 1563

Tom Taylor Head of International Economics +(61 3) 8634 1883

Tony Kelly Economist – International +(61 3) 9208 5049 Gerard Burg Senior Economist – Asia +(61 3) 8634 2788

John Sharma Economist – Sovereign Risk +(61 3) 8634 4514

## **Global Markets Research**

Peter Jolly Global Head of Research +(61 2) 9237 1406

Spiros Papadopoulos Senior Economist – Markets +(61 3) 8641 0978

David de Garis Senior Economist – Markets +(61 3) 8641 3045

# New Zealand

Stephen Toplis Head of Research – NZ +(64 4) 474 6905

Craig Ebert Senior Economist – NZ +(64 4) 474 6799

Doug Steel Markets Economist – NZ +(64 4) 474 6923

#### London

Nick Parsons Head of Research – UK / Europe & Global Head of FX Strategy +(44 20) 7710 2993

Tom Vosa Head of Market Economics – UK / Europe +(44 20) 7710 1573

Gavin Friend Markets Strategist – UK / Europe +(44 20) 7710 2155

### Foreign Exchange

**Sydney** +800 9295 1100

Melbourne +800 842 3301

Wellington +800 64 642 222

London +800 747 4615

New York +1 800 125 602

Singapore +(65) 338 0019

### Fixed Interest / Derivatives

Sydney +(61 2) 9295 1166

Melbourne +(61 3) 9277 3321

Wellington +800 64 644 464

London +(44 20) 7796 4761

New York +1877 377 5480

Singapore +(65) 338 1789

#### MLC

Australia 132 652

#### Important notices

**Disclaimer:** This document has been prepared by National Australia Bank Limited ABN 12 004 044 937 AFSL 230686 ("NAB"). Any advice contained in this document has been prepared without taking into account your objectives, financial situation, or needs. Before acting on any advice in this document, NAB recommends that you consider whether the advice is appropriate for your circumstances. NAB recommends that you obtain and consider the relevant Product Disclosure Statement or other disclosure document, before making any decision about a product including whether to acquire or to continue to hold it. Products are issued by NAB unless otherwise specified.

So far as laws and regulatory requirements permit, NAB, its related companies, associated entities and any officer, employee, agent, adviser or contractor thereof (the **"NAB Group"**) does not warrant or represent that the information, recommendations, opinions or conclusions contained in this document (**"Information"**) is accurate, reliable, complete or current. The Information is indicative and prepared for information purposes only and does not purport to contain all matters relevant to any particular investment or financial instrument. The Information is not intended to be relied upon and in all cases anyone proposing to use the Information should independently verify and check its accuracy, completeness, reliability and suitability obtain appropriate professional advice. The Information is not intended to create any legal or fiduciary relationship and nothing contained in this document will be considered an invitation to engage in business, a recommendation, guidance, invitation, inducement, proposal, advice, or solicitation to provide investment, financial or banking services or an invitation to engage in business or invest, buy, sell, or deal in any securities or other financial instruments.

The Information is subject to change without notice, but the NAB Group shall not be under any duty to update or correct it. All statements as to future matters are not guaranteed to be accurate and any statements as to past performance do not represent future performance.

The NAB Group takes various positions and/or roles in relation to financial products and services, and (subject to NAB policies) may hold a position or act as a price-maker in the financial instruments of any company or issuer discussed within this document, or act and receive fees as an underwriter, placement agent, adviser, broker or lender to such company or issuer. The NAB Group may transact, for its own account or for the account of any client(s), the securities of or other financial instruments relating to any company or issuer described in the Information, including in a manner that is inconsistent with or contrary to the Information.

Subject to any terms implied by law and which cannot be excluded, the NAB Group shall not be liable for any errors, omissions, defects or, misrepresentations in the Information (including by reasons of negligence, negligent misstatement or otherwise) or for any loss or damage (whether direct or indirect) suffered by persons who use or rely on the Information. If any law prohibits the exclusion of such liability, the NAB Group limits its liability to the re-supply of the Information, provided that such limitation is permitted by law and is fair and reasonable.

This document is intended for clients of the NAB Group only and may not be reproduced or distributed without the consent of NAB. The Information is governed by, and is to be construed in accordance with, the laws in force in the State of Victoria, Australia.

**Analyst Disclaimer:** The Information accurately reflects the personal views of the author(s) about the securities, issuers and other subject matters discussed, and is based upon sources reasonably believed to be reliable and accurate. The views of the author(s) do not necessarily reflect the views of the NAB Group. No part of the compensation of the author(s) was, is, or will be, directly or indirectly, related to any specific recommendations or views expressed. Research analysts responsible for this report receive compensation based upon, among other factors, the overall profitability of the Global Markets Division of NAB.

For distribution by WealthHub Securities: Where you have received this document via the nabtrade service (nabtrade), it is distributed to you by WealthHub Securities Limited ABN 83 089 718 249 AFSL No. 230704 ("WealthHub Securities"). WealthHub Securities is a Participant of the Australia Securities Exchange and a wholly owned subsidiary of National Australia Bank Limited ABN 12 004 044 937 AFSL No. 230686 ("NAB"). NAB doesn't guarantee the obligations or performance its subsidiaries, or the products or services its subsidiaries offer. Any material provided to you by WealthHub Securities will contain factual information or general advice. This factual information or general advice does not take into account your particular objectives, financial situation, or needs, and a statement of advice will not be provided. WealthHub Securities will not give you any legal, tax, financial or accounting advice or any advice or recommendation regarding the suitability or profitability about your transactions. Before you make a decision about whether to acquire a financial product, you should obtain and read the Product Disclosure Statement available at nabtrade.com.au and consider the appropriateness of the information having regard to your particular circumstances. You agree that you will not solely rely on the information provided by WealthHub Securities or elsewhere on nabtrade.com.au when making investment and/or financial decisions. WealthHub Securities does not provide personal advice to online retail clients. WealthHub Securities receives commission from dealing in securities and from its authorised representatives. Introducers of business may directly share in this commission. WealthHub Securities and its associates may hold shares in the companies that it distributes research/information on.

The value of investments and future returns may rise or fall and, at times, returns may be negative. Past performance is not a guarantee of future performance. Please note, this material has not been verified by WealthHub Securities. WealthHub Securities does not make any representation or warranty as to the timeliness, reliability, accuracy, or completeness of the material, nor does it accept any responsibility arising in any way for errors in, or omissions from, that material.

**United Kingdom:** If this document is distributed in the United Kingdom, such distribution is by National Australia Bank Limited, 88 Wood Street, London EC2V 7QQ. Registered in England BR1924. Head Office: 800 Bourke Street, Docklands, Victoria, 3008. Incorporated with limited liability in the State of Victoria, Australia. Authorised and regulated by the Australian Prudential Regulation Authority. Authorised in the UK by the Prudential Regulation Authority. Subject to regulation by the Financial Conduct Authority and limited regulation by the Prudential Regulation Authority. Details about the extent of our regulation by the Prudential Regulation Authority are available from us on request.



**USA:** If this document is distributed in the United States, such distribution is by nabSecurities, LLC. This document is not intended as an offer or solicitation for the purchase or sale of any securities, financial instrument, or product or to provide financial services. It is not the intention of nabSecurities to create legal relations on the basis of information provided herein.

**Hong Kong:** In Hong Kong this document is for distribution only to "professional investors" within the meaning of Schedule 1 to the Securities and Futures Ordinance (Cap. 571, Laws of Hong Kong) ("SFO") and any rules made thereunder and may not be redistributed in whole or in part in Hong Kong to any person. Issued by National Australia Bank Limited, a licensed bank under the Banking Ordinance (Cap. 155, Laws of Hong Kong) and a registered institution under the SFO (central entity number: AAO169).

**New Zealand:** This publication has been provided for general information only. Although every effort has been made to ensure this publication is accurate the contents should not be relied upon or used as a basis for entering into any products described in this publication. To the extent that any information or recommendations in this publication constitute financial advice, they do not take into account any person's particular financial situation or goals. Bank of New Zealand strongly recommends readers seek independent legal/ financial advice prior to acting in relation to any of the matters discussed in this publication. Neither Bank of New Zealand nor any person involved in this publication accepts any liability for any loss or damage whatsoever may directly or indirectly result from any advice, opinion, information, representation or omission, whether negligent or otherwise, contained in this publication. National Australia Bank Limited is not a registered bank in New Zealand.

Japan: National Australia Bank Ltd. has no license of securities-related business in Japan. Therefore, this document is only for your information and is not intended as an offer or solicitation for the purchase or sale of the securities described herein or for any other action.



MLC companies are subsidiaries of National Australia Bank Limited ABN 12 004 044 937. An investment with MLC is not a deposit or liability of, and is not guaranteed by, National Australia Bank Limited. 652469M0414