agribusiness

# **The Australian Dairy Industry**





dairy farmers produce approximately

9,200 million litres

of whole milk on average per year from over **6,300 farms** across the country.

### **Victoria**

is responsible for about

two-thirds of the total Australian dairy production.



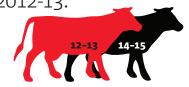


Queensland, New South Wales and Western Australia are mainly producing milk for

domestic consumption.

Australia's 2014-15 year to date milk production

is tracking slightly **ahead** of 2012-13.



NAB forecasts the **AUD to continue** 

to fall against the US dollar during 2015, which may help to mitigate the effects of declining global dairy prices.



The China-Australia FTA includes the progressive \_\_\_\_

removal of all tariffs



on Australian dairy products over the next four – 11 years

NAB's Economic Outlook			
	Mar 2015	Jun 2015	Sep 2015
Australian GDP (%)	0.7	0.8	0.7
RBA Cash Rate (%)	2.25	2.25	2.0
AUD/USD Exchange Rate (\$)	0.81	0.80	0.79

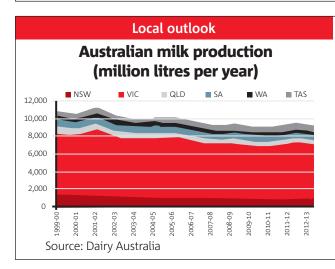
## **Dairy Outlook**

Source: BNZ

# Global Outlook BNZ global dairy prices (USD/tonne) USD/t 7,000 6,000 4,000 3,000 Oct '09 Oct '10 Oct '11 Oct '12 Oct '13 Oct '14

International conditions remain sluggish, with prices on world markets falling since early 2014 in response to large Chinese inventories, plentiful global supply and, since August, the effects of the Russian dairy embargo.

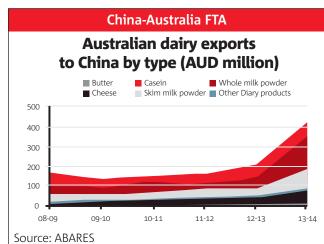
The most recent Global Dairy Trade auction, held in mid December 2014, posted a small increase in weighted prices. This, combined with expectations of weaker supply growth in 2015, may point towards price stabilisation in 2015. Nevertheless, we do not expect prices to recover in the short term should Chinese demand remain fragile.



2014-15 is shaping up as a mixed year for Australian dairy producers. While the year began with considerable optimism on account of record international dairy prices and a good autumn break, lower international prices and challenging spring conditions have weighted on sentiment of late.

Domestic production is tracking slightly higher than last year so far but has peaked early in western Victoria and the Murray and Goulburn areas in response to dry to very dry spring conditions. Gippsland is performing on par with previous seasons and Tasmania looks to be having an above average season.

Longer term trends for Australian dairy have been characterised by industry consolidation driven by deregulation over the past two decades. High levels of government intervention ended with the removal of price and production quantity regulation in 2000.



There has been considerable interest in the impacts of China-Australia FTA (ChAFTA) on Australia's dairy industry in light of the impact of the New Zealand-China FTA on New Zealand's dairy industry. ChAFTA includes the removal of all tariffs on Australian dairy products within four to 11 years, although some discretionary barriers remain.

It remains to be seen whether the China-Australia FTA will spur increased Australian dairy production and export. While New Zealand dairy benefited from an FTA with China, it was already enjoying strong export growth, in part allowed by favourable climatic conditions for dairy. To fully capitalise on the ChAFTA, Australian dairy producers require further economies of scale in farming and investment in processing capacity, as well as strategies to mitigate the effects of future droughts.

### For more information speak to one of our NAB Heads of Agribusiness:

John Avent Head of Agribusiness QLD/NT 0408 384 640 **Geoff Rose** Head of Agribusiness NSW 0428 265 682 Neil Findlay Head of Agribusiness VIC/TAS 0429 001 886 Matt O'Dea Head of Agribusiness SA/WA 0409 396 469

Source: Dairy Australia Australian Dairy Industry In Focus 2013 and Dairy Australia. While care has been taken in preparing this material, National Australia Bank Limited ("NAB") (ABN 12 004 044 937, AFSL 230686) does not warrant or represent that the information, recommendations, opinions or conclusions contained in this document ("Information") are accurate, reliable, complete or current. The Information does not purport to contain all matters relevant to any particular investment or financial instrument and all statements as to future matters are not guaranteed to be accurate, and any statements as to past performance do not represent future performance. In all cases, anyone proposing to rely on or use the Information should independently verify and check the accuracy, completeness, reliability and suitability of the Information and should obtain independent and specific advice from appropriate professionals or experts. To the extent permissible by law, NAB shall not be liable for any errors, omissions, defects or misrepresentations in the Information or for any loss or damage suffered by persons who use or rely on such Information (including by reasons of negligence, negligent misstatement or otherwise). If any law prohibits the exclusion of such liability, NAB limits its liability to the resupply of the Information, provided that such limitation is permitted by law and is fair and reasonable. ©2015 National Australia Bank Limited ABN 12 004 044 937 AFSL and Australian Credit Licence 230686 A113470-1214