NAB Consumer Anxiety Index: Q4 2014

by NAB Group Economics

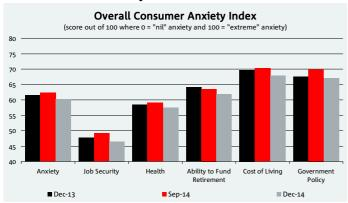
Embargoed until: 11.30am Tuesday 23 December 2014



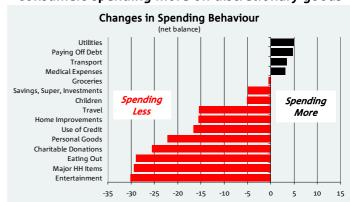
Consumer anxiety falls to its lowest level since mid-2013, but concerns over the cost of living and government policy remain elevated. Consumers are still spending more of the household budget on "essentials", but have loosened their spending on some "non essentials".

The NAB Consumer Anxiety Index fell for the second straight quarter to 60.1 points in Q4 (62.3 in Q3), with lower levels of concern reported across all categories. The cost of living and government policy continue to be the single biggest causes of anxiety for Australians - and by some margin - with job security causing the least stress. Changes in spending behaviour are still being dominated by "essentials" such as utilities, paying off debt, transport and medical services, but with the holiday season approaching it appears that Australian consumers have also shifted some of their spending preferences towards "non-essentials", particularly home improvements, travel and entertainment.

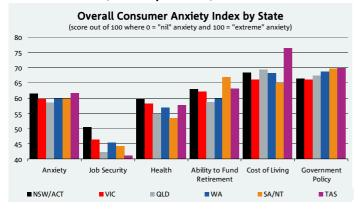
Consumer anxiety moderates across all areas



Consumers spending more on discretionary goods



TAS and NSW/ACT replace SA/NT as most anxious



Cut-backs in some non-essential spending less severe

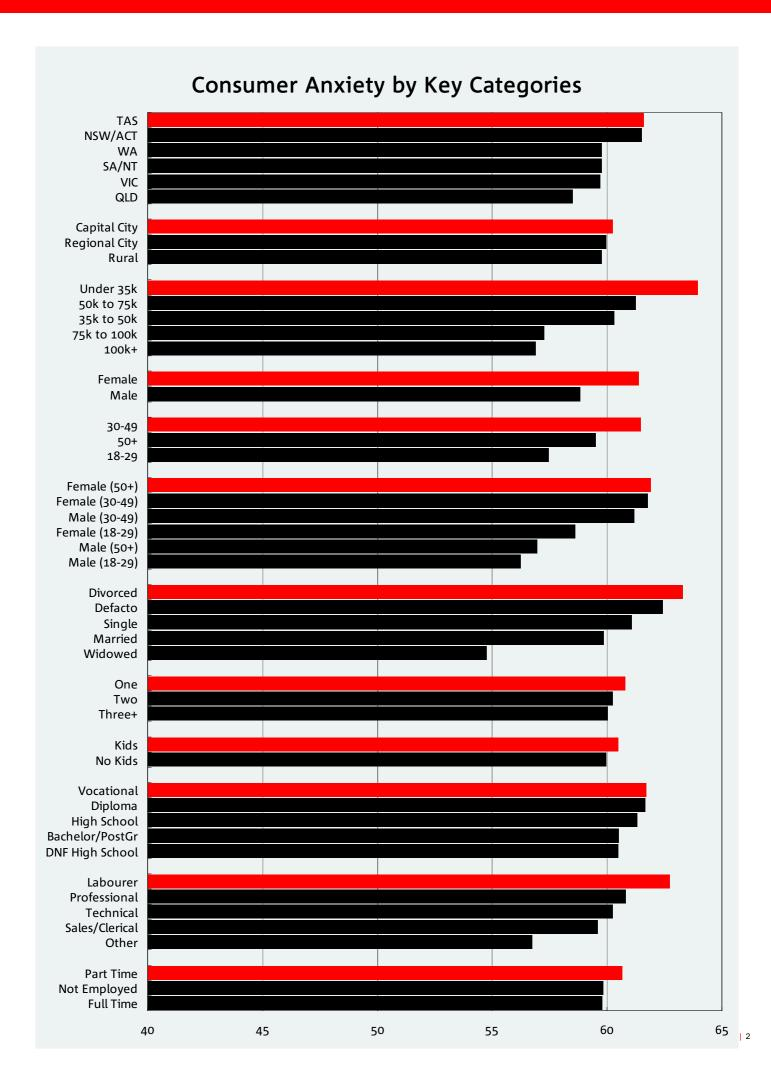


Consumer Anxiety by Category (%)

	Q2	Q3	Q4
	2014	2014	2014
Job Security	51.6	49.2	46.5
Health	59.4	59.0	57.4
Retirement	67.4	63.5	61.8
Cost of Living	73.5	70.2	67.8
Govt Policy	70.6	69.8	67.1
Consumer Anxiety	64.5	62.3	60.1



NAB Consumer Anxiety Index Q4 2014



NAB Consumer Anxiety Index Q4 2014

Anxiety Indicators: directional change since last quarter

Overall Consumer Anxiety	©
Job Security	©
Health	©
Ability to Fund Retirement	©
Cost of Living	©
Government Policy	©

	Overall Consumer Anxiety	Job Security	Health	Ability to Fund Retirement	Cost of Living	Govt Policy
State & Location						
NSW/ACT	©	8	©	©	©	©
Victoria	0	©	©	©	©	©
Queensland	0	©	(3)	©	©	8
WA	(3)	©	©	©	©	©
SA/NT	(1)	©	(3)	©	©	©
Tasmania	8	©	8	8	8	8
Capital City	(3)	©	©	©	©	©
Regional City	9	©	(3)	©	8	©
Rural Town/Bush	9	©	©	©	©	©
Income						
Under \$35k	©	©	©	©	©	©
\$35-50k	©	©	©	©	©	©
\$50-75k	©	©	©	©	©	©
\$75-100k	9	8	(3)	©	©	©
Over \$100k	8	©	8	8	8	©
Gender						
Female	©	©	©	©	©	©
Male	9	©	(3)	©	©	©
_Age						
18-29	©	©	©	©	©	©
30-49	©	©	©	©	©	©
50+	(3)	©	(3)	©	©	©
Age & Gender						
Female (18 to 29)	©	©	©	©	©	©
Male (18 to 29)	©	©	©	©	8	8
Female (30 to 49)	©	©	©	©	©	©
Male (30 to 49)	©	©	©	©	©	©
Female (50+)	8	3	8	©	©	©
Male (50+)	③	©	©	©	©	©
_Marital Status						
Single	©	©	©	©	8	©
Defacto	©	©	©	8	8	8
Married	©	8	©	©	©	©
Divorced	©	©	8	8	8	©
Widowed	9	©	9	©	©	©
Household Status						
Children	©	©	©	©	©	©
No Children	©	©	9	©	©	©
One	8	©	8	8	©	8
Two	©	©	8	©	©	©
Three +	©	©	©	©	©	©

...continued on next page

LEGEND: ③ = up ⊗ = down ⊕ = unchanged

Q4 2014 **NAB Consumer Anxiety Index**

Anxiety Indicators: directional change since last quarter (continued)

Education	Overall Consumer Anxiety	Job Security	Health	Ability to Fund Retirement	Cost of Living	Govt Policy
Bachelor/Post Grad	©	©	8	©	©	©
Diploma	☺	©	8	©	©	©
Vocational	(3)	(3)	(3)	©	©	©
High School	©	(3)	()	©	8	©
DNF High School	(1)	©	9	©	(3)	©
_Employment Status						
Full Time	8	(3)	8	8	8	©
Part Time	(3)	(3)	8	©	©	©
Not Employed	(1)	©	9	©	(3)	©
_Employment Type						
Professional	8	8	8	8	8	8
Technical	(3)	(3)	8	©	©	©
Labourer	8	8	8	8	©	©
Sales/Clerical	©	©	©	8	8	©
Other	©	©	©	©	©	©

LEGEND: [⊕] = up ® = down [⊕] = unchanged

Consumer anxiety was typically highest for those who...

- Lived in TAS and NSW/ACT
- · Resided in a capital city
- Earned less than \$35,000
- Were female
- Aged 30-49 (overall) and female aged 50+
- Were divorced
- Lived in a single person household
- Had children
- · Had a vocational qualification or a diploma
- Were employed as labourers
- Worked on a "part time" basis

What are the big changes since our last Survey...

- TAS & NSW/ACT replace SA/NT as most anxious states
- QLD the least anxious state (replaces TAS)
- Anxiety lowest in rural towns/bush (replaces regional cities)
- Those earning <\$35k most anxious across all demographics
- Anxiety gap between women and men narrows slightly
- Women aged 50+ most anxious by gender and age
- Divorced people among most anxious across all categories
- Single households replace 3+ households as most anxious
- Anxiety gap for those with and without kids narrows further
- Labourers replace "other" workers as most anxious
- Anxiety up for full time workers, but highest for part timers

A deeper look at the data also shows...

- Notwithstanding ongoing labour market weakness, rising unemployment and a marked slowing in the domestic economy, almost 41% of Australian consumers expressed only "very low" levels of anxiety over their job security in Q4 (38.7% in Q3). At the same time, around 31% rated their anxiety as "medium" or "high", down from more than 36% in the previous survey.
- Despite reporting lower levels of anxiety over the ability to fund their retirement, it remains of some concern that over 24% of Australians (or nearly 1 in 4) continued to rate their anxiety levels "high", while the proportion reporting "very low" levels of anxiety over the ability to fund their retirement fell to 21.9% in Q4 (23.3% in Q3).
- Australians worried less about the cost of living, with 28.3% rating "high" levels of anxiety in Q4, down from 33.1% in Q3. The number who rated it "very low" was broadly unchanged at 13.6%, or just over 1 in 7 Australians.
- Consumer anxiety related to government policy continues to be a significant concern for a large number of Australians, with those rating their anxiety "medium" or "high" at 58.6% in Q4, although this was down slightly from 59.7% in Q3.
- On a more positive note, around 1 in 4 Australians consumers rated "very low" levels of anxiety over their health. That said 14.2% (or around 1 in 7) still rated "high" levels of anxiety (16.4% in Q3).

Consumer Anxiety Indicator Categories (%)

		Very Low (0-4)	Low (5-6)	Medium (7-8)	High (9-10)	Average (mean)
Job Security	Q3 2014	38.7	25.0	20.5	15.7	49.2
•	Q4 2014	40.9	28.1	18.0	13.1	46.5
Health	Q3 2014	24.6	31.5	27.5	16.4	59.0
	Q4 2014	25.0	32.2	28.6	14.2	57.4
Ability to Fund Retirement	Q3 2014	23.3	23.7	25.3	27.7	63.5
	Q4 2014	21.9	28.7	25.2	24.2	61.8
Cost of Living	Q3 2014	13.7	24.5	28.7	33.1	70.2
	Q4 2014	13.6	27.8	30.3	28.3	67.8
Government Policy	Q3 2014	13.5	26.9	26.5	33.2	69.8
	Q4 2014	13.6	30.6	27.4	28.5	67.1

Group Economics

Alan Oster **Group Chief Economist** +61 3 8634 2927

Jacqui Brand Personal Assistant +61 3 8634 2181

Australian Economics and Commodities

Rob Brooker **Head of Australian Economics** +61 3 8634 1663

James Glenn Senior Economist - Australia +(61 3) 9208 8129

Vyanne Lai **Economist - Agribusiness** +(61 3) 8634 0198

Phinn 7iehell Economist - Australia +(61 4) 55 051 024

Industry Analysis

Dean Pearson Head of Industry Analysis +(61 3) 8634 2331

Robert De Iure Senior Economist - Industry Analysis +(61 3) 8634 4611

Brien McDonald **Economist - Industry Analysis** +(61 3) 8634 3837

Amv Li **Economist - Industry Analysis** +(61 3) 8634 1563

Karla Bulauan **Economist - Industry Analysis** +(61 3) 86414028

International Economics

Tom Taylor Head of Economics, International +61 3 8634 1883

Tony Kelly Senior Economist - International +(61 3) 9208 5049

Gerard Burg Senior Economist - Asia +(61 3) 8634 2788

John Sharma Economist - Sovereign Risk +(61 3) 8634 4514

Global Markets Research

Global Head of Research +61 2 9237 1406

Australia

Economics

Spiros Papadopoulos Senior Economist +61 3 8641 0978

David de Garis **Senior Economist** +61 3 8641 3045

FX Strategy

Ray Attrill Global Co-Head of FX Strategy +61 2 9237 1848

Emma Lawson Senior Currency Strategist +61 2 9237 8154

Interest Rate Strategy Skye Masters Head of Interest Rate Strategy +61 2 9295 1196

Rodrigo Catril Interest Rate Strategist +61 2 9293 7109

Credit Research

Michael Bush Head of Credit Research +61 3 8641 0575

Simon Fletcher Senior Credit Analyst - FI +61 29237 1076

Equities

Peter Cashmore Senior Real Estate Equity Analyst +61 2 9237 8156

Distribution

Barbara Leong Research Production Manager +61 2 9237 8151

New Zealand

Stephen Toplis Head of Research, NZ +64 4 474 6905

Craig Ebert **Senior Economist** +64 4 474 6799

Doug Steel **Senior Economist** +64 4 474 6923

Kymberly Martin Senior Market Strategist +64 4 924 7654

Raiko Shareef **Currency Strategist** +64 4 924 7652

Yvonne Liew **Publications & Web Administrator** +64 4 474 9771

UK/Europe

Nick Parsons Head of Research, UK/Europe, and Global Co-Head of FX Strategy +44207710 2993

Gavin Friend Senior Markets Strategist +44 207 710 2155

Derek Allassani Research Production Manager +44 207 710 1532

Asia

Christy Tan Head of Markets Strategy/Research, Asia +852 2822 5350

Important Notice

This document has been prepared by National Australia Bank Limited ABN 12 004 044 937 AFSL 230686 ("NAB"). Any advice contained in this document has been prepared without taking into account your objectives, financial situation or needs. Before acting on any advice in this document, NAB recommends that you consider whether the advice is appropriate for your circumstances.

NAB recommends that you obtain and consider the relevant Product Disclosure Statement or other disclosure document, before making any decision about a product including whether to acquire or to continue to hold it.

Please click here to view our disclaimer and terms of use.