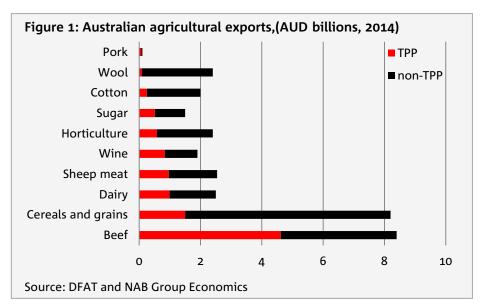




# **Key points**

- The Trans Pacific Partnership delivers tariff reductions and improved market access for Australian agricultural products. With TPP countries representing a third of Australian agricultural exports, these benefits are potentially significant. However, as a multilateral agreement, the TPP will likewise reduce tariffs and improve market access for other agricultural exporters within the TPP region. In certain circumstances this could see Australia's competitive position left steady or even eroded by the agreement, although lower tariff rates overall remain advantageous.
- The full details of the TPP are yet to be released, and hence a comprehensive assessment of the costs and benefits to Australia is not currently possible. At this stage, there is little clarity around any concessions made.

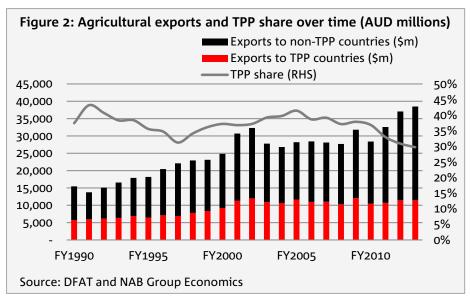


## Contents

<u>Protein</u>	3
Grains, cereals and sugar	4
<u>Dairy</u>	5
<u>Fibres</u>	6
Wine and horticulture	7

#### **Contact**

Phin.ziebell@nab.com.au



### **Protein**

#### Beef

Beef is Australia's biggest agricultural export, valued at \$8.4 in 2014. Over half of Australian beef exports by value are destined for TPP countries, with the US in particular, as well as Japan and Korea being key markets. Japan – the second biggest destination for Australian beef – will cut tariffs for beef to 9% over 15 years and eliminate most offal and all processed meat tariffs within 15 years. However, it is important to note that this tariff reduction will remove the competitive advantage Australian beef was to enjoy as a result of the recently negotiated Japan-Australia Economic Partnership Agreement (JAEPA). JAEPA cut Japanese tariffs on Australian chilled and frozen beef, but the TPP will see lower tariffs for all agreement nations, improving the relative position of the US and Canada into the Japanese market. Indicative tariff schedules are shown in *figures 3* and *4*, assuming a straight line reduction in Japanese tariffs.

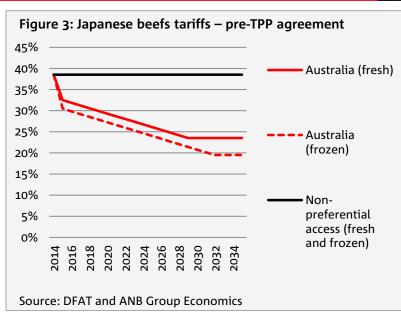
Elsewhere, Canada and Peru will eliminate all beef tariffs within 10 years, and Mexico will remove tariffs on beef carcases and cuts within 10 years and 'other offal' upon the TPP entering force. The US will also remove price based safeguards for Australian beef.

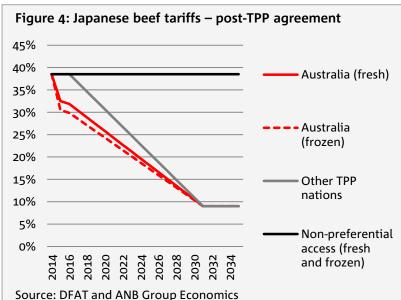
#### Lamb and mutton

Australian sheep meat exports were valued at just under \$1 billion in 2014, of which 38% was destined for TPP countries. All TPP countries except Mexico will eliminate tariffs on Australian sheep meat as soon as the agreement enters force. Mexico will remove tariffs within 8 years.

#### Pork

Australia is not a major pork exporter, although 70 % of Australia's pork exports went to TPP countries last year. The agreement will reduce Japanese pork tariffs and eliminate Malaysian and Mexican tariffs. As Australia is a net importer of pig meat, it is not clear that Australia will stand to gain significantly from the agreement.







# Grains, cereals and sugar

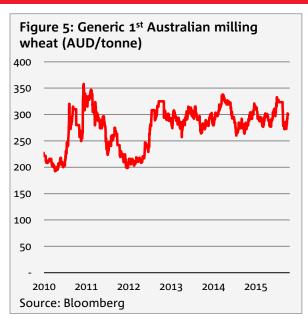
Australian grain and cereal exports were valued at \$8.2 billion in 2014, however less than a fifth of this amount was destined for TPP countries.

### Wheat, barley and rice

The TPP provides tariff reductions and improved market access, particularly for Japan. Japanese wheat and barley mark ups will be reduced by 45% within 10 years, while new quota volumes will be created (size not yet known). Mexico will remove tariffs on wheat within 10 years and barley within 5 years. Peru will eliminate tariffs within 5 years and Canada as soon as the agreement enters force, although Canada is already a major grains exporter. Japan will also create a new 6,000 tonne quota for Australian rice, growing to 8,400 tonnes after 12 years.

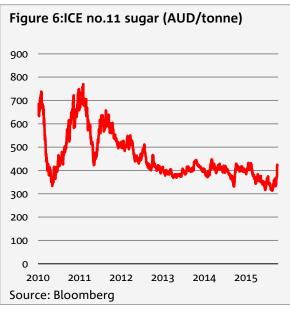
### Sugar

Around one third of Australia's sugar exports (\$510 million of \$1.5 billion) were destined for TPP countries in 2014. The agreement will grant and additional 65,000 tonnes to Australia's US quota upfront, as well as 23% of future additioanl WTO quota allocations. DTAT suggests that this could allow exports to the US to exceed 400,000 tonnes by 2019-20Japan will remove its tariff and lower its high polarity sugar levy, Canada will remove tariffs on refined sugar, Mexico will give Australia 7% of any tariff rate quota and Vietnam will remove in-quota tariffs. While positive, these developments fell short of some industry participants' expectations.





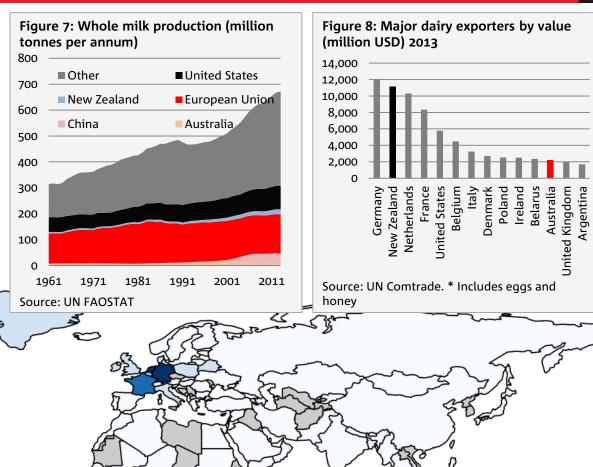


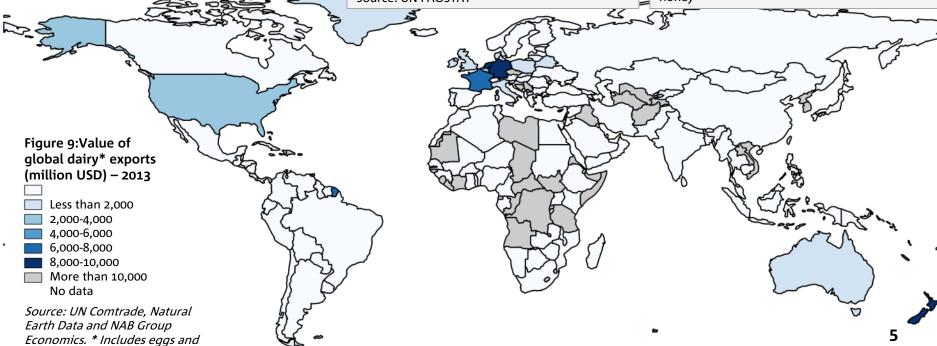


# **Dairy**

honey.

Almost 40% of Australia's \$2.5 billion dairy export industry was destined for TPP countries in 2014. Japan, one of Australia's most important dairy export markets, will lower tariffs and introduce new quotas for certain dairy products. There will also be changes to tariffs and quotas in the United States, Canada and Mexico, although the scope of these changes is not likely to be large given significant opposition from the Canadian dairy industry in particular.







### **Fibres**

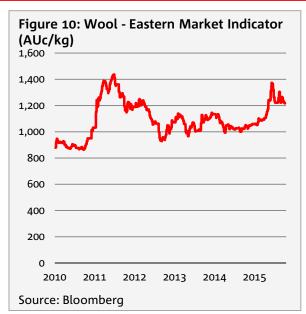
#### Wool

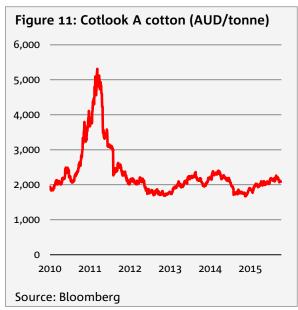
Australia exported \$2.4 billion worth of wool in 2014, although the majority of this was destined for China. TPP countries only accounted for 3.4% of Australian wool exports last year. Nevertheless, the TPP will remove tariffs on Australian wool upfront. Wool textile products produced within the TPP zone will also enjoy preferential treatment within the zone.

Over the long term, combined with increasing Chinese labour costs, this may see increased textiles manufacturing in the TPP region. However, it is not clear that this will materially improve the prospects for Australian wool exporters, given the structural changes in the industry.

#### Cotton

Like wool, TPP countries are not a major focus of Australian cotton exports (12% of a total of \$2 billion in 2014), reflecting the dominance of the Chinese textiles industry. The agreement does see most countries eliminating tariffs upfront, although US tariffs will follow the previously signed Australia-US Free Trade Agreement, in which tariffs will be removed by 2023.









## Wine and horticulture

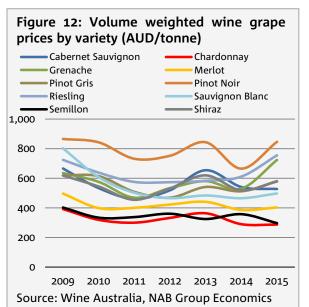
A quarter of Australia's \$2.4 billion horticulture export industry was destined for TPP countries in 2014. The TPP will see lower Japanese tariffs for Australian oranges within 6-7 years (depending on season) and remove Japanese fruit juice tariffs within 10 years. All Canadian and most Peruvian and Mexican horticultural tariffs will be removed as soon as the TPP enters force.

45% of Australia's wine exports (of a total of \$1.9 billion) were destined for TPP countries in 2014. The TPP will improve Australian market access in Malaysian, Vietnamese, Peruvian and Canadian wine market, but other wine producers, such as the US, will also see improved access.

# **Seafood**

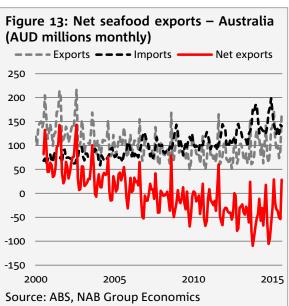
Vietnamese, Peruvian and Canadian seafood tariffs will be removed upfront, and those in Japan and Mexico will be eliminated over 15 years.

However, Australia is now a net importer of seafood, and it is not clear what improvements other TPP nations will have to the Australian seafood market.











## **Contact details**

# Agribusiness

**Khan Horne** General Manager Agribusiness Kristin Kenny Senior Consultant Agribusiness +61 (0) 439 255 981

## **Economic Research**

Alan Oster Chief Economist +61 3 8634 2927 Riki Polygenis Head of Australian Economics +61 3 8697 9534 Phin Ziebell Economist -Agribusiness +61 (0) 475 940 662

# **Risk Management Services**

Joseph Righetti Associate Director – Commodities Business Banking Tel: +61 (2) 9237 9832

# **Corporate Communications**

Chris Owens
Senior Manager
Corporate Communications
+61 (0) 409 945 476



## Disclaimer

This document has been prepared by National Australia Bank Limited ABN 12 004 044 937 AFSL 230686 ("NAB"). Any advice contained in this document has been prepared without taking into account your objectives, financial situation or needs. Before acting on any advice in this document, NAB recommends that you consider whether the advice is appropriate for your circumstances. NAB recommends that you obtain and consider the relevant Product Disclosure Statement or other disclosure document, before making any decision about a product including whether to acquire or to continue to hold it. Products are issued by NAB unless otherwise specified.

So far as laws and regulatory requirements permit, NAB, its related companies, associated entities and any officer, employee, agent, adviser or contractor thereof (the "NAB Group") does not warrant or represent that the information, recommendations, opinions or conclusions contained in this document ("Information") is accurate, reliable, complete or current. The Information is indicative and prepared for information purposes only and does not purport to contain all matters relevant to any particular investment or financial instrument. The Information is not intended to be relied upon and in all cases anyone proposing to use the Information should independently verify and check its accuracy, completeness, reliability and suitability obtain appropriate professional advice. The Information is not intended to create any legal or fiduciary relationship and nothing contained in this document will be considered an invitation to engage in business, a recommendation, guidance, invitation, inducement, proposal, advice or solicitation to provide investment, financial or banking services or an invitation to engage in business or invest, buy, sell or deal in any securities or other financial instruments.

The Information is subject to change without notice, but the NAB Group shall not be under any duty to update or correct it. All statements as to future matters are not guaranteed to be accurate and any statements as to past performance do not represent future performance.

The NAB Group takes various positions and/or roles in relation to financial products and services, and (subject to NAB policies) may hold a position or act as a price-maker in the financial instruments of any company or issuer discussed within this document, or act and receive fees as an underwriter, placement agent, adviser, broker or lender to such company or issuer. The NAB Group may transact, for its own account or for the account of any client(s), the securities of or other financial instruments relating to any company or issuer described in the Information, including in a manner that is inconsistent with or contrary to the Information.

Subject to any terms implied by law and which cannot be excluded, the NAB Group shall not be liable for any errors, omissions, defects or misrepresentations in the Information (including by reasons of negligence, negligent misstatement or otherwise) or for any loss or damage (whether direct or indirect) suffered by persons who use or rely on the Information. If any law prohibits the exclusion of such liability, the NAB Group limits its liability to the re-supply of the Information, provided that such limitation is permitted by law and is fair and reasonable.

This document is intended for clients of the NAB Group only and may not be reproduced or distributed without the consent of NAB. The Information is governed by, and is to be construed in accordance with, the laws in force in the State of Victoria, Australia.

Analyst Disclaimer: The Information accurately reflects the personal views of the author(s) about the securities, issuers and other subject matters discussed, and is based upon sources reasonably believed to be reliable and accurate. The views of the author(s) do not necessarily reflect the views of the NAB Group. No part of the compensation of the author(s) was, is, or will be, directly or indirectly, related to any specific recommendations or views expressed. Research analysts responsible for this report receive compensation based upon, among other factors, the overall profitability of the Global Markets Division of NAB.

United Kingdom: If this document is distributed in the United Kingdom, such distribution is by National Australia Bank Limited, 88 Wood Street, London EC2V 7QQ. Registered in England BR1924. Head Office: 800 Bourke Street, Docklands, Victoria, 3008. Incorporated with limited liability in the State of Victoria, Australia. Authorised and regulated by the Australian Prudential Regulation Authority. Authorised in the UK by the Prudential Regulation Authority. Subject to regulation by the Financial Conduct Authority and limited regulation by the Prudential Regulation Authority are available from us on request.

**US Disclaimer:** If this document is distributed in the United States, such distribution is by nabSecurities, LLC. This document is not intended as an offer or solicitation for the purchase or sale of any securities, financial instrument or product or to provide financial services. It is not the intention of nabSecurities to create legal relations on the basis of information provided herein.

Hong Kong: In Hong Kong this document is for distribution only to "professional investors" within the meaning of Schedule 1 to the Securities and Futures Ordinance (Cap. 571, Laws of Hong Kong) ("SFO") and any rules made thereunder and may not be redistributed in whole or in part in Hong Kong to any person. Issued by National Australia Bank Limited, a licensed bank under the Banking Ordinance (Cap. 155, Laws of Hong Kong) and a registered institution under the SFO (central entity number: AAO169).

New Zealand: This publication has been provided for general information only. Although every effort has been made to ensure this publication is accurate the contents should not be relied upon or used as a basis for entering into any products described in this publication. To the extent that any information or recommendations in this publication constitute financial advice, they do not take into account any person's particular financial situation or goals. Bank of New Zealand strongly recommends readers seek independent legal/financial advice prior to acting in relation to any of the matters discussed in this publication. Neither Bank of New Zealand nor any person involved in this publication accepts any liability for any loss or damage whatsoever may directly or indirectly result from any advice, opinion, information, representation or omission, whether negligent or otherwise, contained in this publication. National Australia Bank Limited is not a registered bank in New Zealand.

**Japan:** National Australia Bank Ltd. has no license of securities-related business in Japan. Therefore, this document is only for your information purpose and is not intended as an offer or solicitation for the purchase or sale of the securities described herein or for any other action.