Markets Today



Relax

The overnight session was neither strongly risk-on nor risk-off; the AUD has been testing higher levels overnight with the big dollar sold lower during the US session. The AUD's retracement lower yesterday has proved for now at least to be short-lived. NAB's new rate call of two more rate cuts and the possibility down the track of unconventional monetary policy saw selling continue yesterday, but it's all been reversed overnight.

Chinese consumer and producer inflation for July came and went without any market fanfare, deflation of producer prices cooling (less negative) to -1.7% from -2.6%; the market was expecting -2.0%, a slower rate of commodity/purchased price declines evident pretty much across the board. It's no coincidence for example that Chinese spot iron ore prices are now on a par with year earlier levels. (That's less deflation risk in China; more growth/income upside for the Australian economy.)

Yesterday's dip in the AUD was turned around in the London session, buying re-emerging during a good session for European equities that saw the Eurostoxx 600 index up 0.92% and European banks by 1.13%. The AUD/USD has traded to an intra-day high of 0.7680/85 and still holds close to that level this morning during a session that saw US equities close flat to ever so modestly higher, the Nasdaq to the better, closing up 0.24%. The VIX index has likewise closed little changed, still low at 11.66.

Sterling remained generally soft, continuing to trade below 1.30 toward a low testing 1.2960 overnight, before making a modest recovery this morning back to 1.30, benefitting as did other majors as the USD ran out of steam. UK industrial and manufacturing production for June were in line with expectations, though the June UK trade report revealed a larger than expected deficit, coupled with a large adverse revision to May. Neither report on the pre-Brexit economy had any lasting fallout on Sterling.

US data was also inconsequential, NFIB Small Business Optimism revealing no change, small business reporting no step up or down in actual compensation or plans. After the US wholesale inventories and sales report for June, the Atlanta Fed's *GDPNow* estimate for Q3 GDP (at this early stage) was shaved to 3.7% from 3.8%.

Coming up

The big event to watch today will be Glenn Stevens' speech to the Anika Foundation, his last speech as Governor of the

RBA after 10 years of service as Governor, before that Deputy Governor since 2001, having joined the Bank's Research Department in 1980. There's no title as yet for his speech that has a scheduled 1.05pm start time. You wouldn't be surprised if it was more reflective in nature, but there's always the possibility for Q&A given the freshness of last week's rate cut and quarterly Statement.

Data for the local session today includes REINZ House Sales for July at 8.00am, Japanese machine orders to 9.50, then for Australia, the monthly Westpac-Melbourne Institute Consumer Sentiment index at 10.30 (rate cut impact, it's generally positive); interestingly, yesterday's weekly consumer confidence lost some traction, if still high and back to levels of only three weeks ago. Then there's housing finance approvals for June at 11.30 with likely more interest in the investment lending values, that rose 3.9% last month in a flattening trend. Japan Tertiary Industry Index is out at 2.30pm AEST.

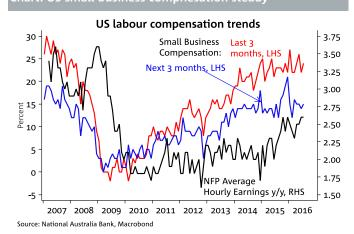
Tonight is relatively quiet for key data. There'll be much more interest in not only the RBNZ rate announcement at 7.00am tomorrow morning, but the response of the Kiwi. A cut of 25bps is well and truly baked into the cake with a cut virtually fully priced in and the market sniffing an outside chance of a 50bps cut, priced at around a 10% chance.

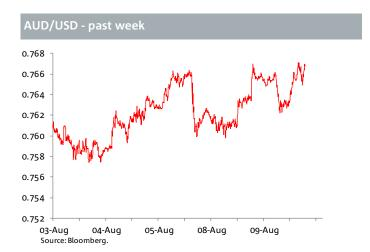
Overnight

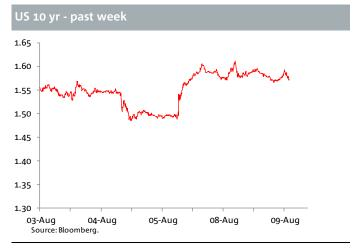
On global stock markets, the S&P 500 was +0.17%. Bond markets saw US 10-years -1.56bp to 1.57%. In commodities, Brent crude oil +0.53% to \$45.63, gold+0.3% to \$1,346, iron ore flat at \$61.56. AUD is at 0.7669 and the range since yesterday 5pm Sydney time is 0.7635 to 0.7671.

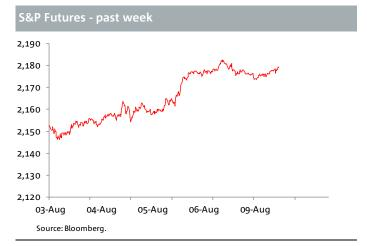
Good luck.

Chart: US small business compnesation steady









44.00]	week
43.00	John John Stranger
42.00	" " " " " " " " " " " " " " " " " " "
41.00	Marchand My
40.00	m
39.00	
38.00	
37.00 03-Aug	04-Aug 05-Aug 08-Aug 09-Aug

Foreign Exchange									
				ve 24hr es (**)		Other F)	(
	Last	% chge	Low High			Last	% chge		
AUD	0.7669	0.2	0.7622	0.7664	HKD	7.7573	0.0		
NZD	0.7156	0.4	0.7113	0.7163	CNY	6.6592	0.0		
EUR	1.1102	0.2	1.1071	1.1098	SGD	1.3462	-0.1		
GBP	1.2967	-0.8	1.2978	1.3072	IDR	13,112	-0.1		
JPY	101.95	-0.4	102.27	102.67	THB	34.91	-0.2		
CAD	1.3128	-0.3	1.3137	1.3187	KRW	1,102	-0.5		
AUD/EUR	0.6906	0.2	0.6878	0.6924	TWD	31.36	-0.4		
AUD/JPY	78.19	0.1	78.03	78.68	PHP	46.91	0.0		
AUD/GBP	0.5914	1.2	0.5840	0.5888	CHF	0.98	0.0		
AUD/NZD	1.0717	0.0	1.0682	1.0745	SEK	8.54	-0.5		
AUD/CNH	5.1058	0.3	5.0840	5.0945					

Major Indices						
	Last	% day	% y/y			
Dow	18,572	0.2	6.7			
S&P 500	2,185	0.2	5.0			
Nasdaq	5,225	0.2	3.4			
VIX	11	-3.1	-14.1			
FTSE	6,855	0.7	1.3			
DAX	10,570	1.3	-9.2			
CAC 40	4,453	0.8	-14.3			
Nikkei	16,765	0.7	-19.2			
Shanghai	3,026	0.7	-19.4			
Hang Seng	22,466	-0.1	-8.5			
ASX 200	5,553	0.3	1.4			

Overnight Futures

98.22

97.8

98.05

-0.25

5505.0

Australia 3 mth bill

3 Yr bond

10 Yr bond

3/10 sprd

SPI

Chge*

0.00

3.00

0.50

2.50

-22.0

Jun-2017

Dec-2017 * clsd = market holiday

	Commo	dities*
	Last	% day
Oil (Brent)	45.63	0.5
Oil (WTI)	43.42	0.9
Oil (Tapis)	44.10	0.0
Gold	1345.50	0.3
CRB	182.45	-0.2
GS Metals	275.8	0.0
Aluminium	1625.5	-0.3
Copper	4774.0	-0.6
Nickel	10731.0	0.0
Zinc	2265.0	-0.4
Ch. steel	2583.0	0.5
Iron ore	61.6	0.0
Coal	67.0	4.2
Wheat Chic.	439.3	0.1
Sugar	20.8	1.2
Cotton	73.7	-3.1
Coffee	143.2	-1.1
CO ₂ Emission	ns - Euros	
	Last	% day
Dec-2016	4.83	-2.2

4.85

Interest Rates									
Indicative Swap Rates				Bend	Benchmark 10 Year Bonds				
	Cash	3mth	2Yr	10Yr		Last	chge	Sprd	
USD	0.50	0.79	1.02	1.46	USD 10	1.57	-1.91		
AUD	1.50	1.79	1.67	2.14	AUD 10	1.94	-1.60	0.37	
NZD	2.25	2.23	1.95	2.47	NZD 10	2.20	-2.50	0.62	
EUR	0.00	-0.30	-0.22	0.30	CAD 10	1.04	-2.90	-0.54	
GBP	0.25	0.41	0.39	0.73	EUR 10	-0.07	-0.10	-1.64	
JPY	-0.04	-0.02	-0.05	0.07	GBP 10	0.58	-3.00	-0.99	
CAD	0.50	0.90	0.86	1.28	JPY 10	-0.08	-3.80	-1.65	

Please note the high/low FX rates are only an indication. Please refer to your National Dealer for confirmation.

* All near futures contracts, except CRB. GS Metals is Goldman Sachs industrial metals index. Metals prices are CME. Emissions: ICE Dec contracts, Euros

** These are indicative ranges over the past 24 hours; please confirm rates with your NAB dealer Last is around 6:30am Sydney

Source: Bloomberg

-2.2

	Economic Indicator	Period	Forecast	Consensus	Actual	Previous	GMT	AEST
	ay, 10 August 2016					1.0	22.50	0.50
N	Housing Loans YoY	2Q				1.9	23.50	9.50
IN	Machine Orders MoM/YoY	Jun		3.2		-1.4/-11.7	23.50	9.50
IN	PPI MoM/YoY	Jul		-0.1		-0.1/-4.2	23.50	9.50
AU	Westpac Consumer Conf Index/MoM	Aug	1	/		99.1/-3.0	0.30	10.30
AU	Home Loans/Investment lending MoM	Jun	2.1/	2.3/		-1.0/3.9	1.30	11.30
AU	RBA Governor Stevens Speech in Sydney	la con		0.2		0.7	3.05	13.05
N CLI	Tertiary Industry Index MoM	Jun		0.3		-0.7	4.30	14.30
CH	New Yuan Loans/Aggregate financing CNY	Jul Anna =		850/1000		1380/1630	10-15 Aug	
US	MBA Mortgage Applications	Aug 5				-3.5	11.00	21.00
NZ	REINZ House Sales YoY	Jul				6.0		
US	JOLTS Job Openings	Jun		5500		5500.0	14.00	0.00
US	Monthly Budget Statement	Jul		-117.5		6.3	18.00	4.00
	, 11 August 2016	_						
NZ	RBNZ Official Cash Rate	Aug 11	2.00	2.00		2.25	21.00	7.00
NZ	Food Prices MoM	Jul	0.7			0.4	22.45	8.45
UK	RICS House Price Balance	Jul		6		16.0	23.10	9.10
AU	Consumer Inflation Expectation	Aug				3.7	1.00	11.00
US	Import Price Index MoM	Jul		-0.3/-4.3		0.2/-4.8	12.30	22.30
US	Initial Jobless Claims	Aug 6		265		269	12.30	22.30
CA	New Housing Price Index MoM	Jun		0.3		0.7/2.7	12.30	22.30
US	Bloomberg Consumer Comfort	Aug 7				43.0	13.45	23.45
	2 August 2016							
NZ	BusinessNZ Manufacturing PMI	Jul				57.7	22.30	8.30
NZ	Retail Sales Ex Inflation QoQ	2Q	1.1	1		0.8	22.45	8.45
CH	Industrial Production YoY/YTD YoY	Jul		6.2/6		6.2/6.0	2.00	12.00
CH	Retail Sales YoY/YTD YoY	Jul		10.5/10.3		10.6/10.3	2.00	12.00
CH	Fixed Assets Ex Rural YTD YoY	Jul		8.9		9.0	2.00	12.00
GE	CPI EU Harmonized MoM/YoY	Jul F		0.4/0.4		0.4/0.4	6.00	16.00
GE	GDP SA QoQ/YoY	2Q P		0.2/1.4		0.7/1.6	6.00	16.00
UK	Construction Output SA MoM/YoY	Jun		-1		-2.1/-1.9	8.30	18.30
EC	Industrial Production SA MoM/YoY	Jun		0.5		-1.2/0.5	9.00	19.00
EC	GDP SA QoQ/YoY	2Q P		0.3		0.3/1.6	9.00	19.00
US	Retail Sales Advance/Ex Autos and Gas MoM	Jul		0.4		0.6/0.7	12.30	22.30
US	PPI Final Demand MoM/YoY	Jul		0.1/0.3		0.5/0.3	12.30	22.30
CA	Teranet/National Bank HPI MoM/YoY	Jul				2.3/10.0	12.30	22.30
US	Business Inventories	Jun		0.1		0.2	14.00	0.00
US	U. of Mich. Sentiment/5-10 Yr Inflationary Expectations	Aug P		91.5/		90.0/2.6	14.00	0.00
Monday,	15 August 2016							
NZ	Performance Services Index	Jul				56.7	22.30	8.30
UK	Rightmove House Prices MoM	Aug				-0.9/4.5	23.10	9.10
JN	GDP SA QoQ/QoQ saar	2Q P		0.2/0.7		0.5/1.9	23.50	9.50
JN	Industrial Production MoM/YoY	Jun F		/		1.9/-1.9	4.30	14.30
US	Empire Manufacturing	Aug		1		0.6	12.30	22.30
CA	Existing Home Sales MoM	Jul				-0.9	13.00	23.00
CA	Bloomberg Nanos Confidence	Aug 5				59.9	14.00	0.00
US	NAHB Housing Market Index	Aug		60		59.0	14.00	0.00
US	Net Long-term/Total Net TIC Flows	Jun				41.1/-11.0	20.00	6.00
Tuesday,	16 August 2016							
NZ	RBNZ Governor Wheeler Speaks in Tauranga (Not Public)							
AU	ANZ Roy Morgan Weekly Consumer Confidence Index	Aug 7				118.0	23.30	9.30
AU	RBA Aug. Meeting Minutes						1.30	11.30
AU	New Motor Vehicle Sales MoM/YoY	Jul				3.1/2.1	1.30	11.30
NZ	Non Resident Bond Holdings	Jul				67.4	3.00	13.00
UK	CPI MoM/YoY	Jul		/		0.2/0.5	8.30	18.30
UK	CPI Core YoY	Jul				1.4	8.30	18.30
UK	PPI Input NSA MoM/YoY	Jul		/		1.8/-0.5	8.30	18.30
UK	PPI Output Core NSA MoM/YoY	Jul		/		0.1/0.7	8.30	18.30
UK	House Price Index YoY	Jun				8.1	8.30	18.30
EC	Trade Balance SA	Jun				24.5	9.00	19.00
GE	ZEW Survey Current Situation/Expectations	Aug		/		49.8/-6.8	9.00	19.00
EC	ZEW Survey Expectations	Aug				-14.7	9.00	19.00
CA	Manufacturing Sales MoM	Jun				-1.0	12.30	22.30
US	Housing Starts, #/MoM	Jul		1178/-1		1189.0/4.8	12.30	22.30
US	Building Permits, #/MoM	Jul		1160/0.6		1153.0/1.5	12.30	22.30
		Jul		0/0.9		0.2/1.0	12.30	22.30
US	CPI MoM/YoY			0.2/2.2		0.2/2.3	12.30	22.30
US US	CPI Ex Food and Energy MoM	Jul					40.00	22.30
US US US	CPI Ex Food and Energy MoM Real Avg Weekly Earnings YoY	Jul				1.2	12.30	
US US US US	CPI Ex Food and Energy MoM Real Avg Weekly Earnings YoY Industrial Production MoM/Capacity use	Jul Jul		0.2/75.55		0.6/75.4	13.15	23.15
US US US US US	CPI Ex Food and Energy MoM Real Avg Weekly Earnings YoY Industrial Production MoM/Capacity use Manufacturing (SIC) Production	Jul		0.2/75.55 0.3			13.15 13.15	23.15
US US US US US US	CPI Ex Food and Energy MoM Real Avg Weekly Earnings YoY Industrial Production MoM/Capacity use Manufacturing (SIC) Production Fed's Lockhart Speaks to Rotary Club of Knoxville	Jul Jul				0.6/75.4	13.15	
US Wednesd	CPI Ex Food and Energy MoM Real Avg Weekly Earnings YoY Industrial Production MoM/Capacity use Manufacturing (SIC) Production Fed's Lockhart Speaks to Rotary Club of Knoxville ay, 17 August 2016	Jul <mark>Jul</mark> Jul				0.6/75.4 0.4	13.15 13.15 16.30	23.15 2.30
US US US US US US US US US VS	CPI Ex Food and Energy MoM Real Avg Weekly Earnings YoY Industrial Production MoM/Capacity use Manufacturing (SIC) Production Fed's Lockhart Speaks to Rotary Club of Knoxville ay, 17 August 2016 PPI Input/Output QoQ	Jul Jul Jul 2Q		0.3		0.6/75.4 0.4 -1.0/-0.2	13.15 13.15 16.30	23.15 2.30 8.45
US US US US US US US WS US Wednesd	CPI Ex Food and Energy MoM Real Avg Weekly Earnings YoY Industrial Production MoM/Capacity use Manufacturing (SIC) Production Fed's Lockhart Speaks to Rotary Club of Knoxville ay, 17 August 2016 PPI Input/Output QoQ Employment Change QoQ/YoY	Jul Jul Jul 2Q 2Q		0.3		0.6/75.4 0.4 -1.0/-0.2 1.2/2.0	13.15 13.15 16.30 22.45 22.45	23.15 2.30 8.45 8.45
US US US US US US WS Wednesd NZ NZ NZ	CPI Ex Food and Energy MoM Real Avg Weekly Earnings YoY Industrial Production MoM/Capacity use Manufacturing (SIC) Production Fed's Lockhart Speaks to Rotary Club of Knoxville ay, 17 August 2016 PPI Input/Output QoQ Employment Change QoQ/YoY Unemployment/Participation Rate	Jul Jul Jul 2Q 2Q 2Q 2Q		0.3	_	0.6/75.4 0.4 -1.0/-0.2 1.2/2.0 5.7/69.0	13.15 13.15 16.30 22.45 22.45 22.45	23.15 2.30 8.45 8.45 8.45
US US US US US US Wednesd NZ NZ NZ AU	CPI Ex Food and Energy MoM Real Avg Weekly Earnings YoY Industrial Production MoM/Capacity use Manufacturing (SIC) Production Fed's Lockhart Speaks to Rotary Club of Knoxville ay, 17 August 2016 PPI Input/Output QoQ Employment Change QoQ/YoY Unemployment/Participation Rate Westpac Leading Index MoM	Jul Jul Jul 2Q 2Q 2Q Jul		0.3		0.6/75.4 0.4 -1.0/-0.2 1.2/2.0 5.7/69.0 -0.2	13.15 13.15 16.30 22.45 22.45 22.45 0.30	23.15 2.30 8.45 8.45 8.45 10.30
US US US US US US Wednesd NZ NZ NZ NZ AU AU	CPI Ex Food and Energy MoM Real Avg Weekly Earnings YoY Industrial Production MoM/Capacity use Manufacturing (SIC) Production Fed's Lockhart Speaks to Rotary Club of Knoxville ay, 17 August 2016 PPI Input/Output QoQ Employment Change QoQ/YoY Unemployment/Participation Rate Westpac Leading Index MoM Wage Price Index QoQ/YoY	Jul Jul Jul 2Q 2Q 2Q Jul 2Q		0.3		-1.0/-0.2 1.2/2.0 5.7/69.0 -0.2 0.4/2.1	13.15 13.15 16.30 22.45 22.45 22.45 0.30 1.30	23.15 2.30 8.45 8.45 8.45 10.30 11.30
US US US US US US Wednesd NZ NZ NZ AU AU	CPI Ex Food and Energy MoM Real Avg Weekly Earnings YoY Industrial Production MoM/Capacity use Manufacturing (SIC) Production Fed's Lockhart Speaks to Rotary Club of Knoxville ay, 17 August 2016 PPI Input/Output QoQ Employment Change QoQ/YoY Unemployment/Participation Rate Westpac Leading Index MoM Wage Price Index QoQ/YoY Jobless Claims Change/Claimant Count Rate	Jul Jul Jul 2Q 2Q 2Q Jul Jul 2Q Jul		0.3		-1.0/-0.2 1.2/2.0 5.7/69.0 -0.2 0.4/2.1 0.4/2.2	13.15 13.15 16.30 22.45 22.45 22.45 0.30 1.30 8.30	23.15 2.30 8.45 8.45 8.45 10.30 11.30 18.30
US US US US US Wednesd NZ NZ AU AU UK UK	CPI Ex Food and Energy MoM Real Avg Weekly Earnings YoY Industrial Production MoM/Capacity use Manufacturing (SIC) Production Fed's Lockhart Speaks to Rotary Club of Knoxville ay, 17 August 2016 PPI Input/Output QoQ Employment Change QoQ/YoY Unemployment/Participation Rate Westpac Leading Index MoM Wage Price Index QoQ/YoY Jobless Claims Change/Claimant Count Rate Average Weekly EarningsEarnings ex bonus 3M/YoY	Jul Jul Jul 2Q 2Q 2Q Jul Jul Jun		0.3		-1.0/-0.2 1.2/2.0 5.7/69.0 -0.2 0.4/2.1 0.4/2.2 2.3/2.2	13.15 13.15 16.30 22.45 22.45 22.45 20.30 1.30 8.30 8.30	23.15 2.30 8.45 8.45 8.45 10.30 11.30 18.30
US US US US US US US Vednesd: NZ NZ AU AU UK UK UK	CPI Ex Food and Energy MoM Real Avg Weekly Earnings YoY Industrial Production MoM/Capacity use Manufacturing (SIC) Production Fed's Lockhart Speaks to Rotary Club of Knoxville ay, 17 August 2016 PPI Input/Output QoQ Employment Change QoQ/YoY Unemployment/Participation Rate Westpac Leading Index MoM Wage Price Index QoQ/YoY Jobless Claims Change/Claimant Count Rate Average Weekly EarningsEarnings ex bonus 3M/YoY Employment Change/ILO Unemployment rate 3M/3M	Jul Jul Jul 2Q 2Q 2Q Jul Jul 2Q Jul		0.3		-1.0/-0.2 1.2/2.0 5.7/69.0 -0.2 0.4/2.1 0.4/2.2	13.15 13.15 16.30 22.45 22.45 22.45 0.30 1.30 8.30 8.30 8.30	23.15 2.30 8.45 8.45 8.45 10.30 11.30 18.30
US US US US US Wednesd NZ NZ AU AU UK UK	CPI Ex Food and Energy MoM Real Avg Weekly Earnings YoY Industrial Production MoM/Capacity use Manufacturing (SIC) Production Fed's Lockhart Speaks to Rotary Club of Knoxville ay, 17 August 2016 PPI Input/Output QoQ Employment Change QoQ/YoY Unemployment/Participation Rate Westpac Leading Index MoM Wage Price Index QoQ/YoY Jobless Claims Change/Claimant Count Rate Average Weekly EarningsEarnings ex bonus 3M/YoY	Jul Jul Jul 2Q 2Q 2Q Jul Jul Jun		0.3		-1.0/-0.2 1.2/2.0 5.7/69.0 -0.2 0.4/2.1 0.4/2.2 2.3/2.2	13.15 13.15 16.30 22.45 22.45 22.45 20.30 1.30 8.30 8.30	23.15 2.30 8.45 8.45 8.45 10.30 11.30 18.30
US US US US US US US US Wednesd NZ NZ NZ AU AU UK UK UK UK	CPI Ex Food and Energy MoM Real Avg Weekly Earnings YoY Industrial Production MoM/Capacity use Manufacturing (SIC) Production Fed's Lockhart Speaks to Rotary Club of Knoxville ay, 17 August 2016 PPI Input/Output QoQ Employment Change QoQ/YoY Unemployment/Participation Rate Westpac Leading Index MoM Wage Price Index QoQ/YoY Jobless Claims Change/Claimant Count Rate Average Weekly EarningsEarnings ex bonus 3M/YoY Employment Change/ILO Unemployment rate 3M/3M	Jul Jul Jul 2Q 2Q 2Q Jul 2Q Jul Jun Jun		0.3		-1.0/-0.2 1.2/2.0 5.7/69.0 -0.2 0.4/2.1 0.4/2.2 2.3/2.2	13.15 13.15 16.30 22.45 22.45 22.45 0.30 1.30 8.30 8.30 8.30	23.15 2.30 8.45 8.45 8.45 10.30 11.30 18.30 18.30
US US US US US US US US US VED	CPI Ex Food and Energy MoM Real Avg Weekly Earnings YoY Industrial Production MoM/Capacity use Manufacturing (SIC) Production Fed's Lockhart Speaks to Rotary Club of Knoxville ay, 17 August 2016 PPI Input/Output GoQ Employment Change QoQ/YoY Unemployment/Participation Rate Westpac Leading Index MoM Wage Price Index QoQ/YoY Jobless Claims Change/Claimant Count Rate Average Weekly EarningsEarnings ex bonus 3M/YoY Employment Change/ILO Unemployment rate 3M/3M Fed's Bullard Speaks in St. Louis U.S. Fed Releases Minutes from July 26-27 FOMC Meeting	Jul Jul Jul 2Q 2Q 2Q Jul 2Q Jul Jun Jun		0.3		-1.0/-0.2 1.2/2.0 5.7/69.0 -0.2 0.4/2.1 0.4/2.2 2.3/2.2	13.15 13.15 16.30 22.45 22.45 0.30 1.30 8.30 8.30 8.30 17.00	23.15 2.30 8.45 8.45 8.45 10.30 11.30 18.30 18.30 3.00
US US US US US US US US VS Wednesd NZ NZ NZ NZ AU AU UK UK US US US US UD	CPI Ex Food and Energy MoM Real Avg Weekly Earnings YoY Industrial Production MoM/Capacity use Manufacturing (SIC) Production Fed's Lockhart Speaks to Rotary Club of Knoxville ay, 17 August 2016 PPI Input/Output QoQ Employment Change QoQ/YoY Unemployment/Participation Rate Westpac Leading Index MoM Wage Price Index QoQ/YoY Jobless Claims Change/Claimant Count Rate Average Weekly EarningsEarnings ex bonus 3M/YoY Employment Change/ILO Unemployment rate 3M/3M Fed's Bullard Speaks in St. Louis U.S. Fed Releases Minutes from July 26-27 FOMC Meeting	Jul Jul Jul 2Q 2Q 2Q Jul Jul Jun Jun	2007	0.6/2.4 5.2/68.8 / / /		0.6/75.4 0.4 -1.0/-0.2 1.2/2.0 5.7/69.0 -0.2 0.4/2.1 0.4/2.2 2.3/2.2 176.0/4.9	13.15 13.15 16.30 22.45 22.45 0.30 1.30 8.30 8.30 8.30 17.00	23.15 2.30 8.45 8.45 8.45 10.30 11.30 18.30 18.30 3.00
US US US US US US US VS VE NZ NZ NZ AU UK UK UK UK US US US US US US US US US UD OTHER OTH	CPI Ex Food and Energy MoM Real Avg Weekly Earnings YoY Industrial Production MoM/Capacity use Manufacturing (SIC) Production Fed's Lockhart Speaks to Rotary Club of Knoxville ay, 17 August 2016 PPI Input/Output QoQ Employment Change QoQ/YoY Unemployment/Participation Rate Westpac Leading Index MoM Wage Price Index QoQ/YoY Jobless Claims Change/Claimant Count Rate Average Weekly EarningsEarnings ex bonus 3M/YoY Employment Change/ILO Unemployment rate 3M/3M Fed's Bullard Speaks in St. Louis U.S. Fed Releases Minutes from July 26-27 FOMC Meeting Central Bank Interest Rate Announcements and, RBNZ	Jul Jul Jul 2Q 2Q 2Q Jul Jul Jun Jun Jun	2.00%	0.3		-1.0/-0.2 1.2/2.0 5.7/69.0 -0.2 0.4/2.1 0.4/2.2 2.3/2.2 176.0/4.9	13.15 13.15 16.30 22.45 22.45 0.30 1.30 8.30 8.30 8.30 17.00	23.15 2.30 8.45 8.45 8.45 10.30 11.30 18.30 18.30 3.00
US US US US US US US Wednesd NZ NZ AU AU UK UK US US UPcomin New Zeala Canada, E	CPI Ex Food and Energy MoM Real Avg Weekly Earnings YoY Industrial Production MoM/Capacity use Manufacturing (SIC) Production Fed's Lockhart Speaks to Rotary Club of Knoxville ay, 17 August 2016 PPI Input/Output QoQ Employment Change QoQ/YoY Unemployment/Participation Rate Westpac Leading Index MoM Wage Price Index QoQ/YoY Jobless Claims Change/Claimant Count Rate Average Weekly EarningsEarnings ex bonus 3M/YoY Employment Change/ILO Unemployment rate 3M/3M Fed's Bullard Speaks in St. Louis U.S. Fed Releases Minutes from July 26-27 FOMC Meeting grentral Bank Interest Rate Announcements and, RBNZ	Jul Jul Jul 2Q 2Q 2Q Jul Jul Jun Jun 4 11-Aug 7-Sep		0.6/2.4 5.2/68.8 / / /		0.6/75.4 0.4 -1.0/-0.2 1.2/2.0 5.7/69.0 -0.2 0.4/2.1 0.4/2.2 2.3/2.2 176.0/4.9	13.15 13.15 16.30 22.45 22.45 0.30 1.30 8.30 8.30 8.30 17.00	23.15 2.30 8.45 8.45 8.45 10.30 11.30 18.30 18.30 3.00
US US US US US US US Wednesd NZ NZ NZ AU AU UK US	CPI Ex Food and Energy MoM Real Avg Weekly Earnings YoY Industrial Production MoM/Capacity use Manufacturing (SIC) Production Fed's Lockhart Speaks to Rotary Club of Knoxville ay, 17 August 2016 PPI Input/Output QoQ Employment Change QoQ/YoY Unemployment/Participation Rate Westpac Leading Index MoM Wage Price Index QoQ/YoY Jobless Claims Change/Claimant Count Rate Average Weekly EarningsEarnings ex bonus 3M/YoY Employment Change/ILO Unemployment rate 3M/3M Fed's Bullard Speaks in St. Louis U.S. Fed Releases Minutes from July 26-27 FOMC Meeting Gentral Bank Interest Rate Announcements and, RBNZ BOC RBA	Jul Jul Jul 2Q 2Q 2Q Jul 2Q Jul Jun Jun Jun 7-Sep 6-Sep	2.00% 1.50%	0.6/2.4 5.2/68.8 / / /		0.6/75.4 0.4 -1.0/-0.2 1.2/2.0 5.7/69.0 -0.2 0.4/2.1 0.4/2.2 2.3/2.2 176.0/4.9	13.15 13.15 16.30 22.45 22.45 0.30 1.30 8.30 8.30 8.30 17.00	23.15 2.30 8.45 8.45 8.45 10.30 11.30 18.30 18.30 3.00
US US US US US US US US Wednesd NZ NZ NZ AU AU UK UK US US US US UC	CPI Ex Food and Energy MoM Real Avg Weekly Earnings YoY Industrial Production MoM/Capacity use Manufacturing (SIC) Production Fed's Lockhart Speaks to Rotary Club of Knoxville ay, 17 August 2016 PPI Input/Output QoQ Employment Change QoQ/YoY Unemployment/Participation Rate Westpac Leading Index MoM Wage Price Index QoQ/YoY Jobless Claims Change/Claimant Count Rate Average Weekly EarningsEarnings ex bonus 3M/YoY Employment Change/ILO Unemployment rate 3M/3M Fed's Bullard Speaks in St. Louis U.S. Fed Releases Minutes from July 26-27 FOMC Meeting Gentral Bank Interest Rate Announcements and, RBNZ BOC RBA	Jul Jul Jul 2Q 2Q 2Q Jul Jun Jun Jun Jun 9 11-Aug 7-Sep 6-Sep 8-Sep		0.6/2.4 5.2/68.8 / / /		0.6/75.4 0.4 -1.0/-0.2 1.2/2.0 5.7/69.0 -0.2 0.4/2.1 0.4/2.2 2.3/2.2 176.0/4.9	13.15 13.15 16.30 22.45 22.45 0.30 1.30 8.30 8.30 8.30 17.00	23.15 2.30 8.45 8.45 8.45 10.30 11.30 18.30 18.30 3.00
US US US US US US US Wednesd NZ NZ NZ AU AU UK UK US US Upcomin New Zeala Canada, E Australia, Eurrope EC UK BOE	CPI Ex Food and Energy MoM Real Avg Weekly Earnings YoY Industrial Production MoM/Capacity use Manufacturing (SIC) Production Fed's Lockhart Speaks to Rotary Club of Knoxville ay, 17 August 2016 PPI Input/Output QoQ Employment Change QoQ/YoY Unemployment/Participation Rate Westpac Leading Index MoM Wage Price Index QoQ/YoY Jobless Claims Change/Claimant Count Rate Average Weekly EarningsEarnings ex bonus 3M/YoY Employment Change/ILO Unemployment rate 3M/3M Fed's Bullard Speaks in St. Louis U.S. Fed Releases Minutes from July 26-27 FOMC Meeting Central Bank Interest Rate Announcements and, RBNZ 30C RBA CB	Jul Jul Jul ZQ 2Q 2Q Jul Jul Jun Jun Jun Jun 4 11-Aug 7-Sep 6-Sep 8-Sep 15-Sep		0.6/2.4 5.2/68.8 / / /	_	0.6/75.4 0.4 -1.0/-0.2 1.2/2.0 5.7/69.0 -0.2 0.4/2.1 0.4/2.2 2.3/2.2 176.0/4.9 2.25% 0.50% 1.50% 0.00% 0.25%	13.15 13.15 16.30 22.45 22.45 0.30 1.30 8.30 8.30 8.30 17.00	23.15 2.30 8.45 8.45 8.45 10.30 11.30 18.30 18.30 3.00
US US US US US US Wednesd NZ NZ NZ AU AU UK UK US US Upcomin Canada, E Australia, Europe EC UK BOE Japan, BO	CPI Ex Food and Energy MoM Real Avg Weekly Earnings YoY Industrial Production MoM/Capacity use Manufacturing (SIC) Production Fed's Lockhart Speaks to Rotary Club of Knoxville ay, 17 August 2016 PPI Input/Output QoQ Employment Change QoQ/YoY Unemployment/Participation Rate Westpac Leading Index MoM Wage Price Index QoQ/YoY Jobless Claims Change/Claimant Count Rate Average Weekly EarningsEarnings ex bonus 3M/YoY Employment Change/ILO Unemployment rate 3M/3M Fed's Bullard Speaks in St. Louis U.S. Fed Releases Minutes from July 26-27 FOMC Meeting Central Bank Interest Rate Announcements and, RBNZ 30C RBA CB	Jul Jul Jul 2Q 2Q 2Q Jul Jun Jun Jun Jun 9 11-Aug 7-Sep 6-Sep 8-Sep		0.6/2.4 5.2/68.8 / / /	_	0.6/75.4 0.4 -1.0/-0.2 1.2/2.0 5.7/69.0 -0.2 0.4/2.1 0.4/2.2 2.3/2.2 176.0/4.9	13.15 13.15 16.30 22.45 22.45 0.30 1.30 8.30 8.30 8.30 17.00	8.45 8.45 8.45 10.30 11.30 18.30 18.30 3.00

GMT: Greenwich Mean Time; AEST: Australian Eastern Standard Time

Contact Details

Authors

David de Garis **Senior Economist** +61 3 8641 3045 david.degaris@nab.com.au

Ray Attrill Global Co-Head of FX Strategy +61 2 9237 1848 ray.attrill@nab.com.au

Rodrigo Catril **Currency Strategist** +61 2 9293 7109 rodrigo.h.catril@nab.com.au

Tapas Strickland **Economist** +61 2 9237 1980 tapas.strickland@nab.com.au

Markets Research

Peter Jolly Global Head of Research +61 2 9237 1406 peter.jolly@nab.com.au

Group Economics

Alan Oster **Chief Economist** +61 3 8634 2927 alan_oster@national.com.au

Important Notice

This document has been prepared by National Australia Bank Limited ABN 12 004 044 937 AFSL 230686 ("NAB"). Any advice contained in this document has been prepared without taking into account your objectives, financial situation or needs. Before acting on any advice in this document, NAB recommends that you consider whether the advice is appropriate for your circumstances. NAB recommends that you obtain and consider the relevant Product Disclosure Statement or other disclosure document, before making any decision about a product including whether to acquire or to continue to hold it.

Please click here to view our disclaimer and terms of use.