MARKETS TODAY





With the US out celebrating president's day, Europe was always going to be the focus in the overnight session. My dad used to listen to Santana, so the first song that came to mind was "Europa", a mellow song with no lyrics, but notable for Santana's guitar solo.

European stocks ended the day marginally higher following the positive lead from Asia. Losses from Uniliver (-5%) after Kraft Heinz withdrew its \$143bn bid for the food-maker, were largely offset by gains in other sectors, particularly telcos and materials with the latter benefiting from a recovery in oil and copper, up 0.6% and 1.85% respectively.

European political risk has also remained a prevalent theme. An overnight OpinionWay poll showed an increase in first round support for France's anti-euro candidate Le Pen, up 1% to 27% while Macron and Fillion were unchanged at 20%. The Poll also suggested that Macron would beat Le Pen by 58% to 42% in the second round, but his advantage has halved in less than two weeks. So while political uncertainty is only exerting a mild downward pressure on the EUR (last night the currency was essentially unchanged), French bonds have remained under pressure. 10y French government bonds (OATs) ended the day 2.3bps higher at 1.051%, but at one point during the night they did trade as high as 1.135%. Meanwhile the OAT spread to 10y German bonds ended the day at 76.48, close to its ytd high and similar to levels not seen since late 2012.

Greek bonds were also making headlines following news that euro-area finance ministers have agreed to resume talks with Athens on reforms needed for its bailout. 10y Greek government bond rallied 30bps to 7.571% and 2y bonds rallied 58bps to 9.09%.

In currencies the USD is little changed with DXY trading at 100.88, almost exactly at the same level where it was 24hrs ago. USD gains against JPY and SEK were offset with losses against GBP and AUD. GBP was the G10 top performer, +0.34%, recovering a bit of lost ground from Friday's night sell off and ahead of the House of Lords 2 day Brexit debate. The pound was also supported by better that expected data with the UK CBI industrial orders index jumping to 8 in February from 5 previously (Export orders however were at -10 from -9 in January). The AUD continues to find support around the 0.7650 area and it is currently trading at 0.7686 following another solid night in commodities. Iron ore in particular gained +2.2% and closed the day at \$92.3.Meanwhile USD/JPY has crawled its way back above ¥113 following the marginally softer trading tone in 10y UST futures.



Coming Up

Australia's weekly consumer confidence is the first cab off the rank followed by the RBA February Meeting Minutes, due out at 11:30 am (Sydney time). Since the Statement on Monetary Policy was released over a week ago and we have also heard from Governor Lowe, the Minutes are unlikely to reveal anything we don't already know, essentially that the Bank is quite relaxed about Australia's growth outlook and that inflation is expected to slowly return to target.

Also this morning Japan gets its Manufacturing PMI followed by its All Industry Activity Index in the afternoon. In January, Japan's manufacturing PMI rose for the eight consecutive month and printed above the 52 mark for a second month in a row, so it will be interesting to see if this momentum has been maintained in February. Meanwhile a negative surprise in retail sales appears to be the main reason the expected decline in industrial activity in December (-0.2% exp. vs 0.3% prev.).

French PMIs have been rising in recent months, but given the increase political uncertainty as evident by the widening in French sovereign bond spreads against German bunds it will be interesting to see if that upward momentum has been maintained in February. German PMIs are also due for release and market expectations are for both the manufacturing and services sectors to remain in solid expansionary mode (56 and 53.6 respectively).

On the other side of the Channel, the UK gets is public finances figures for January and Governor Carney speaks in Parliament.

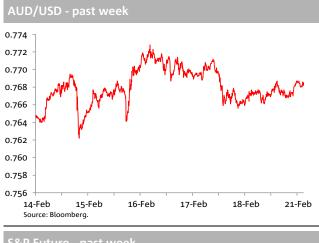
The US also gets its PMI readings for February and both the services (55.8 vs 55.6) and manufacturing (55.3 exp. vs 55) indices are expected to edge a little bit higher.

Fed Kashkari (voter), Harker (voter) and Williams (nonvoter) are on the roster today. Based on recent appearances and publications we know that Fed Kashkari is a solid dove and has made his case for holding rates steady. Meanwhile, Fed Harker is probably one of the most hawkish voter on the FOMC this year and Fed Williams is somewhat in the neutral camp although early in February he noted that three hikes was a "reasonable perspective to have as a base case".

Overnight

On global stock markets, the S&P 500 was +0.00%. Bond markets saw US 10-years +0.00bp to 2.41%. In commodities, Brent crude oil +0.59% to \$56.14, gold-0.0% to \$1,237, iron ore +2.2% to \$92.34, steam coal +0.3% to \$80.10, met.coal +0.0% to \$161.50. AUD is at 0.7685 and the range since yesterday 5pm Sydney time is 0.7659 to 0.769.

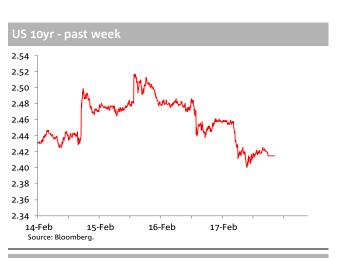
Markets

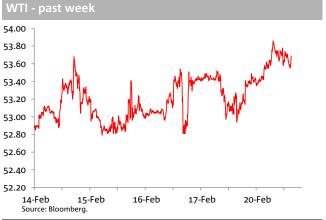




| r oreign Exchange | | | | | | | | | |
|-------------------|--------|--------|--------|-------------------|--|----------|--------|--------|--|
| | | | | ve 24hr s (**) | | Other FX | (| | |
| | Last | % chge | Low | High | | | Last | % chge | |
| AUD | 0.7685 | 0.3 | 0.7659 | 0.7690 | | HKD | 7.7608 | 0.0 | |
| NZD | 0.7187 | 0.1 | 0.7170 | 0.7198 | | CNY | 6.8785 | 0.2 | |
| EUR | 1.0614 | 0.0 | 1.0602 | 1.0635 | | SGD | 1.4185 | 0.0 | |
| GBP | 1.2465 | 0.4 | 1.2396 | 1.2483 | | IDR | 13,354 | 0.2 | |
| JPY | 113.13 | 0.3 | 112.77 | 113.24 | | THB | 35.03 | 0.1 | |
| CAD | 1.3100 | 0.0 | 1.3075 | 1.3120 | | KRW | 1,148 | 0.1 | |
| AUD/EUR | 0.724 | 0.3 | 0.7213 | 0.7243 | | TWD | 30.80 | 0.1 | |
| AUD/JPY | 86.93 | 0.5 | 86.48 | 87.01 | | PHP | 50.35 | 0.6 | |
| AUD/GBP | 0.6165 | -0.2 | 0.6147 | 0.6186 | | CHF | 1.00 | 0.0 | |
| AUD/NZD | 1.0693 | 0.2 | 1.0660 | 1.0703 | | SEK | 8.94 | 0.3 | |
| AUD/CNH | 5.2838 | 0.3 | 5.2519 | 5.2854 | | | | | |
| | | | | | | | | | |

| Interest Rates | | | | | | | | | |
|----------------|---------|-------|-------------------------|------|--------|------|-------|-------|--|
| | Indicat | Benc | Benchmark 10 Year Bonds | | | | | | |
| | Cash | 3mth | 2Yr | 10Yr | | Last | chge | Sprd | |
| USD | 0.75 | 1.05 | 1.56 | 2.38 | USD 10 | 2.41 | -3.20 | | |
| AUD | 1.50 | 1.78 | 1.96 | 3.06 | AUD 10 | 2.79 | -1.30 | 0.38 | |
| NZD | 1.75 | 2.03 | 2.33 | 3.53 | NZD 10 | 3.30 | -3.00 | 0.88 | |
| EUR | 0.00 | -0.33 | -0.15 | 0.74 | CAD 10 | 1.71 | 0.00 | -0.70 | |
| GBP | 0.25 | 0.36 | 0.59 | 1.27 | EUR 10 | 0.30 | -0.60 | -2.12 | |
| JPY | -0.05 | -0.02 | 0.05 | 0.29 | GBP 10 | 1.23 | 1.70 | -1.19 | |
| CAD | 0.50 | 0.95 | 1.11 | 1.94 | JPY 10 | 0.10 | 0.80 | -2.31 | |





*Change in bps

| Major Ind | ices | | |
|-----------|------------|---------|-------|
| | Last | % day | % y/y |
| Dow | 20,624 | 0.00 | 25.8 |
| S&P 500 | 2,351 | 0.00 | 22.6 |
| Nasdaq | 5,839 | 0.00 | 29.6 |
| VIX | 11 | 0.00 | -44.0 |
| FTSE | 7,300 | 0.0 | 22.7 |
| DAX | 11,828 | 0.6 | 26.0 |
| CAC 40 | 4,865 | -0.1 | 15.2 |
| Nikkei | 19,251 | 0.1 | 20.6 |
| Shanghai | 3,240 | 1.2 | 13.3 |
| Hang Seng | g 24,146 | 0.5 | 25.2 |
| ASX 200 | 5,795 | -0.2 | 17.0 |
| | | | |
| | Overni | ght Fut | ures |
| | | | |
| | | Last | Chge* |
| | Australia | | |
| | 3 mth bill | 98.21 | -1.00 |
| | 3 Yr bond | 97.8 | 0.00 |
| | 10 Yr bond | 97.18 | -2.50 |
| | 3/10 sprd | 0.63 | 2.50 |
| | SPI | 5747.0 | 8.0 |

FED

9

Please note the high/low FX rates are only an indication. Please refer to your National Dealer for confirmation. * All near futures contracts, except CRB. GS Metals is Goldman Sachs industrial metals index. Metals prices are CME. Emissions: ICE Dec contracts, Euros ** These are indicative ranges over the past 24 hours; please confirm rates with your NAB dealer

Last is around 6:30am Sydney

Source: Bloomberg

35.2%

CALENDAR

| | Economic Indicator | Period | Forecast | Consensus | Actual | Previous | GMT | AEDT |
|----------------------------------------------------------------------------------------------------------------------------------------------|--------------------------------------------------------------------------------------------------------------------------------------------------------------------------------------------------------------------------------------------------------------------------------------------------------------------------------------------------------------------------------------------------------------------------------------------------------------------------------------------------------------------------------------------------------------------------------------------------------------------------------------------|--------------------------------------------------------------------------------------------------------------------------------------------------|-------------------------------------|---------------------------------------------------------------------------------------------------------------------------------------|--------|-------------------------------------------------------------------------------------------------------------------------------------------------------------------------|---------------------------------------------------------------------------------------------------------------------------------------------------------------------------------------------------------------------------------------------------------------------------------------------------------------------------------------------------------------------------------------------------------------------------------------------------------------------------------------------------------------------------------------------------------------------------------------------------------------------------------------------------------------------------------------------------------------------------------------------------------------------------------------------------------------------------------------------------------------------------------------------------------------------------------------------------------------------------------------------------------------------------------------------------------------------------------------------------------------------------------------------------------------------------------------------------------------------------------------------------------------------------------------------------------------------------------------------------------------------------------------------------------------------------------------------------------------------------------------------------------------------------------------------------------------------------------------------------------------------------------------------------------------------------------------------------------------------------------------------------------------------------------------------------------------------------------------------------------------------------------------------------------------------------------------------------------------------------------------------------------------------------------------------------------------------------------------------------------------------------------------------------------------------------------------------------------------------------------------------------------------------------------------------------------------------------------------------------------------------------------------------------------------------------------------------------------------------------------|----------------------------------------------------------------------------------------------------------------|
| AU | 21 February 2017 ANZ Roy Morgan Weekly Consumer Confidence Index | Feb 19 | | | | 116.4 | 23.30 | 9.30 |
| N | Nikkei Japan PMI Mfg | Feb P | | | | 52.7 | 1.30 | 11.30 |
| NU NU | RBA Feb. Meeting Minutes | TEDT | | | | 52.7 | 1.30 | 11.30 |
| N | All Industry Activity Index MoM | Dec | | -0.2 | | 0.3 | 5.30 | 15.30 |
| iΕ | Markit/BME Germany Manufacturing PMI | Feb P | | 56 | | 56.4 | 9.30 | 19.30 |
| iE | Markit Germany Services/Composite PMI | Feb P | | 53.6/54.8 | | 53.4/54.8 | 9.30 | 19.30 |
| C | Markit Eurozone Manufacturing PMI | Feb P | | 55 | | 55.2 | 10.00 | 20.00 |
| c | Markit Eurozone Services/Composite PMI | Feb P | | 53.7/54.3 | | 53.7/54.4 | 10.00 | 20.00 |
| ĸ | Public Finances (PSNCR)/Public Sector Net Borrowing | Jan | | /-14.45 | | 36.3/6.4 | 10.30 | 20.30 |
| K | BoEs Carney speaks at Parliament | Jan | | /-14.45 | | 30.3/0.4 | 11.00 | 20.30 |
| IS | Fed's Kashkari (v) speaks in Golden Valley, MN | | | | | | 14.50 | 0.50 |
| IS | Markit US Manufacturing PMI | Feb P | | 55-3 | | 55.0 | 15.45 | 1.45 |
| IS | Markit US Services/Composite PMI | Feb P | | 55.8/ | | 55.6/55.8 | 15.45 | 1.45 |
| IS | Fed's Harker (v) speaks on Economic Outlook | FED F | | 22.0/ | | 22.0/22.0 | 18.00 | 4.00 |
| IS | Fed's Williams (nv) speaks to students in Boise, Idaho | | | | | | 21.00 | 7.00 |
| IZ | Global Dairy Auction, GDT-weighted price index (early A | | | | | 1.3 | 21.00 | 7.00 |
| Vednesd | ay, 22 February 2017 | | | | | 1.5 | | |
| .U | RBA Governor Lowe Speech in Sydney to Australia-Cana | da Economic I | eadership Forum Su | dnev | | | 22.30 | 8.30 |
| U | Westpac Leading Index MoM | Jan | eauership Forum, sy | runey | | 0.4 | 0.30 | 10.30 |
| U | Skilled Vacancies MoM | Jan | | | | 0.2 | 1.00 | 11.00 |
| | | Jan 4Q | 0 4/1 9 | 0 5/1 0 | | | 1.30 | 11.30 |
| | Wage Price Index QoQ/YoY | | 0.4/1.8 | 0.5/1.9 | | 0.4/1.9 | 1.30 | 11.30 |
| U | Construction Work Done | 4Q | 1.5 | 0.5 | | -4.9 | 2.30 | 12.30 |
| H 17 | Property prices | Jan | | , | | 2 1/9 - | 2.30 | 12.30 |
| IZ | Credit Card Spending MoM/YoY | Jan | | / | | 3.1/8.5 | | |
| iE F | IFO Business Climate | Feb | | 109.6 | | 109.8 | 10.00 10.00 | 20.00 |
| iE IV | IFO Current Assessment/Expectations | Feb | | 116.6/103 | | 116.9/103.2 | | 20.00 |
| IK | GDP QoQ/YoY | 4Q P | | 0.6/2.2 | | 0.6/2.2 | 10.30 | 20.30 |
| IK | Index of Services MoM/ 3M/3M | Dec | | 0.1/0.8 | | 0.3/1.0 | 10.30 | 20.30 |
| IK | Total Business Investment QoQ/YoY | 4Q P | | 0/0.2 | | 0.4/-2.2 | 10.30 | 20.30 |
| С | CPI MoM/YoY | Jan | | -0.8/1.8 | | 0.5/1.1 | 11.00 | 21.00 |
| C | CPI Core YoY | Jan F | | 0.9 | | 0.9 | 11.00 | 21.00 |
| IS | MBA Mortgage Applications | Feb 17 | | | | -3.7 | 13.00 | 23.00 |
| A | Retail Sales/ex autos MoM | Dec | | 0/0.6 | | 0.2/0.1 | 14.30 | 0.30 |
| Н | Conference Board Leading Economic Index | Jan | | | | | 15.00 | 1.00 |
| JS | Existing Home Sales #/MoM | Jan | | 5.54/0.91 | | 5.5/-2.8 | 16.00 | 2.00 |
| JS | Fed's Powell speaks on Economic Outlook in New York | | | | | | 19.00 | 5.00 |
| JS | FOMC Meeting Minutes | Feb 1 | | | | | 20.00 | 6.00 |
| hursday | , 23 February 2017 | | | | | | | |
| N | PPI Services YoY | Jan | | 0.5 | | 0.4 | 0.50 | 10.50 |
| AU . | Private Capital Expenditure | 4Q | -3.2 | -0.5 | | -4.0 | 1.30 | 11.30 |
| AU . | Capex intentions, 2016-17 (5th estimate)/2017-18 (first e | stimate) | 107/74 | /84 | | 106.9/ | 1.30 | 11.30 |
| N | BOJ Kiuchi speaks in Kofu | | | | | | 2.00 | 12.00 |
| CH . | Swift Global Payments, CNY YoY | Jan | | | | 1.68 | | |
| N | Leading Index CI | Dec F | | | | 105.2 | 6.00 | 16.00 |
| JE . | GDP SA QoQ/WDA YoY | 4Q F | | 0.4/1.7 | | 0.4/1.7 | 8.00 | 18.00 |
| ĴΕ | GfK Consumer Confidence | Mar | | 10.1 | | 10.2 | | 18.00 |
| JK | CRITICAL DISK (Detailing Descent all Color | Feb | | | | | 8.00 | 10.00 |
| 11 | CBI Total Dist./Retailing Reported Sales | гер | | 24/2 | | 26.0/-8.0 | 8.00 12.00 | 22.00 |
| | CBI Total Dist./Retailing Reported Sales Chicago Fed Nat Activity Index | Jan | | 24/2 -0.025 | | | | |
| JS | | | | | | 26.0/-8.0 | 12.00 | 22.00 |
| JS JS | Chicago Fed Nat Activity Index Initial Jobless Claims | Jan Feb 18 | | -0.025 | | 26.0/-8.0 0.1 | 12.00 14.30 | 22.00 0.30 |
| IS IS IS | Chicago Fed Nat Activity Index Initial Jobless Claims Fed's Lockhart to Speak on His 10-Year Tenure at the Fed | Jan Feb 18 d | | -0.025 | | 26.0/-8.0 0.1 | 12.00 14.30 14.30 | 22.00 0.30 0.30 |
| IS IS IS IS | Chicago Fed Nat Activity Index Initial Jobless Claims Fed's Lockhart to Speak on His 10-Year Tenure at the Fer House Price Purchase Index QoQ | Jan Feb 18 d 4Q | | -0.025 240 | | 26.0/-8.0 0.1 239.0 1.5 | 12.00 14.30 14.30 14.35 15.00 | 22.00 0.30 0.30 0.35 |
| S S S S S S | Chicago Fed Nat Activity Index Initial Jobless Claims Fed's Lockhart to Speak on His 10-Year Tenure at the Fer House Price Purchase Index QoQ FHFA House Price Index MoM | Jan Feb 18 d 4Q Dec | | -0.025 | | 26.0/-8.0 0.1 239.0 1.5 0.5 | 12.00 14.30 14.30 14.35 15.00 15.00 | 22.00 0.30 0.35 1.00 1.00 |
| SI SI SI SI SI SI SI | Chicago Fed Nat Activity Index Initial Jobless Claims Fed's Lockhart to Speak on His 10-Year Tenure at the Fed House Price Purchase Index QoQ FHFA House Price Index MoM Bloomberg Consumer Comfort | Jan Feb 18 d 4Q Dec Feb 19 | | -0.025 240 0.4 | | 26.0/-8.0 0.1 239.0 1.5 0.5 48.1 | 12.00 14.30 14.35 15.00 15.00 15.45 | 22.00 0.30 0.35 1.00 1.00 1.45 |
| JS JS JS JS JS JS JS | Chicago Fed Nat Activity Index Initial Jobless Claims Fed's Lockhart to Speak on His 10-Year Tenure at the Fer House Price Purchase Index QoQ FHFA House Price Index MoM Bloomberg Consumer Comfort Kansas City Fed Manf. Activity | Jan Feb 18 d 4Q Dec | | -0.025 240 | | 26.0/-8.0 0.1 239.0 1.5 0.5 | 12.00 14.30 14.35 15.00 15.00 15.45 17.00 | 22.00 0.30 0.35 1.00 1.00 1.45 3.00 |
| IS IS IS IS IS IS IS IS | Chicago Fed Nat Activity Index Initial Jobless Claims Fed's Lockhart to Speak on His 10-Year Tenure at the Fer House Price Purchase Index QoQ FHFA House Price Index MoM Bloomberg Consumer Comfort Kansas City Fed Manf. Activity Fed's Kaplan (voter) speaks | Jan Feb 18 d 4Q Dec Feb 19 | | -0.025 240 0.4 | | 26.0/-8.0 0.1 239.0 1.5 0.5 48.1 | 12.00 14.30 14.35 15.00 15.00 15.45 | 22.00 0.30 0.35 1.00 1.00 1.45 |
| JS JS JS JS JS JS JS riday, 24 | Chicago Fed Nat Activity Index Initial Jobless Claims Fed's Lockhart to Speak on His 10-Year Tenure at the Fer House Price Purchase Index QoQ FHFA House Price Index MoM Bloomberg Consumer Comfort Kansas City Fed Manf. Activity Fed's Kaplan (voter) speaks February 2017 | Jan Feb 18 d 4Q Dec Feb 19 Feb | tives' Standing Com | -0.025 240 0.4 9 | | 26.0/-8.0 0.1 239.0 1.5 0.5 48.1 | $12.00 \\ 14.30 \\ 14.35 \\ 15.00 \\ 15.45 \\ 17.00 \\ 19.00 \\ 19.00 \\ 19.00 \\ 19.00 \\ 100 \\ 100 \\ 100 \\ 100 \\ 100 \\ 100 \\ 100 \\ 100 \\ 100 \\ 100 \\ 100 \\ 100 \\ 100 \\ 100 \\ 100 \\ 100 \\ 100 \\ 100 \\ 100 \\ 100 \\ 100 \\ 100 \\ 100 \\ 100 \\ 100 \\ 100 \\ 100 \\ 100 \\ 100 \\ 100 \\ 100 \\ 100 \\ 100 \\ 100 \\ 100 \\ 100 \\ 100 \\ 100 \\ 100 \\ 100 \\ 100 \\ 100 \\ 100 \\ 100 \\ 100 \\ 100 \\ 100 \\ 100 \\ 100 \\ 100 \\ 100 \\ 100 \\ 100 \\ 100 \\ 100 \\ 100 \\ 100 \\ 100 \\ 100 \\ 100 \\ 100 \\ 100 \\ 100 \\ 100 \\ 100 \\ 100 \\ 100 \\ 100 \\ 100 \\ 100 \\ 100 \\ 100 \\ 100 \\ 100 \\ 100 \\ 100 \\ 100 \\ 100 \\ 100 \\ 100 \\ 100 \\ 100 \\ 100 \\ 100 \\ 100 \\ 100 \\ 100 \\ 100 \\ 100 \\ 100 \\ 100 \\ 100 \\ 100 \\ 100 \\ 100 \\ 100 \\ 100 \\ 100 \\ 100 \\ 100 \\ 100 \\ 100 \\ 100 \\ 100 \\ 100 \\ 100 \\ 100 \\ 100 \\ 100 \\ 100 \\ 100 \\ 100 \\ 100 \\ 100 \\ 100 \\ 100 \\ 100 \\ 100 \\ 100 \\ 100 \\ 100 \\ 100 \\ 100 \\ 100 \\ 100 \\ 100 \\ 100 \\ 100 \\ 100 \\ 100 \\ 100 \\ 100 \\ 100 \\ 100 \\ 100 \\ 100 \\ 100 \\ 100 \\ 100 \\ 100 \\ 100 \\ 100 \\ 100 \\ 100 \\ 100 \\ 100 \\ 100 \\ 100 \\ 100 \\ 100 \\ 100 \\ 100 \\ 100 \\ 100 \\ 100 \\ 100 \\ 100 \\ 100 \\ 100 \\ 100 \\ 100 \\ 100 \\ 100 \\ 100 \\ 100 \\ 100 \\ 100 \\ 100 \\ 100 \\ 100 \\ 100 \\ 100 \\ 100 \\ 100 \\ 100 \\ 100 \\ 100 \\ 100 \\ 100 \\ 100 \\ 100 \\ 100 \\ 100 \\ 100 \\ 100 \\ 100 \\ 100 \\ 100 \\ 100 \\ 100 \\ 100 \\ 100 \\ 100 \\ 100 \\ 100 \\ 100 \\ 100 \\ 100 \\ 100 \\ 100 \\ 100 \\ 100 \\ 100 \\ 100 \\ 100 \\ 100 \\ 100 \\ 100 \\ 100 \\ 100 \\ 100 \\ 100 \\ 100 \\ 100 \\ 100 \\ 100 \\ 100 \\ 100 \\ 100 \\ 100 \\ 100 \\ 100 \\ 100 \\ 100 \\ 100 \\ 100 \\ 100 \\ 100 \\ 100 \\ 100 \\ 100 \\ 100 \\ 100 \\ 100 \\ 100 \\ 100 \\ 100 \\ 100 \\ 100 \\ 100 \\ 100 \\ 100 \\ 100 \\ 100 \\ 100 \\ 100 \\ 100 \\ 100 \\ 100 \\ 100 \\ 100 \\ 100 \\ 100 \\ 100 \\ 100 \\ 100 \\ 100 \\ 100 \\ 100 \\ 100 \\ 100 \\ 100 \\ 100 \\ 100 \\ 100 \\ 100 \\ 100 \\ 100 \\ 100 \\ 100 \\ 100 \\ 100 \\ 100 \\ 100 \\ 100 \\ 100 \\ 100 \\ 100 \\ 100 \\ 100 \\ 100 \\ 100 \\ 100 \\ 100 \\ 100 \\ 100 \\ 100 \\ 100 \\ 100 \\ 100 \\ 100 \\ 100 \\ 100 \\ 100 \\ 100 \\ 100 \\ 100 \\ 100 \\ 100 \\ 100 \\ 100 \\ 100 \\ 100 \\ 100 \\ 100 \\ 100 \\ 100 \\ 100 \\ 100 \\ 100 \\ 100 \\ 100 \\ 100 \\ 100 \\ 100 \\ 100 \\ 100 \\ 100 \\ 100 \\ 100 \\ 100 \\ 100 \\ 100 \\ 100 \\ 100 \\ 100 \\ 100 \\ 10$ | 22.00 0.30 0.35 1.00 1.00 1.45 3.00 5.00 |
| JS JS JS JS JS JS JS riday, 24 | Chicago Fed Nat Activity Index Initial Jobless Claims Fed's Lockhart to Speak on His 10-Year Tenure at the Fer House Price Purchase Index QoQ FHFA House Price Index MoM Bloomberg Consumer Comfort Kansas City Fed Manf. Activity Fed's Kaplan (voter) speaks February 2017 Appearance by Philip Lowe, Governor, before the House | Jan Feb 18 d 4Q Dec Feb 19 Feb | tives' Standing Com | -0.025 240 0.4 9 mittee on Economics | | 26.0/-8.0 0.1 239.0 1.5 0.5 48.1 9.0 | 12.00 14.30 14.35 15.00 15.00 15.45 17.00 19.00 | 22.00 0.30 0.35 1.00 1.45 3.00 5.00 |
| JS JS JS JS JS JS riday, 2 KU JK | Chicago Fed Nat Activity Index Initial Jobless Claims Fed's Lockhart to Speak on His 10-Year Tenure at the Fer House Price Purchase Index QoQ FHFA House Price Index MoM Bloomberg Consumer Comfort Kansas City Fed Manf. Activity Fed's Kaplan (voter) speaks February 2017 Appearance by Philip Lowe, Governor, before the House BBA Loans for House Purchase | Jan Feb 18 d 4Q Dec Feb 19 Feb of Representa Jan | tives' Standing Com | -0.025 240 0.4 9 | | 26.0/-8.0 0.1 239.0 1.5 0.5 48.1 9.0 | $12.00 \\ 14.30 \\ 14.35 \\ 15.00 \\ 15.45 \\ 17.00 \\ 19.00 \\ 19.00 \\ 19.00 \\ 19.00 \\ 100 \\ 100 \\ 100 \\ 100 \\ 100 \\ 100 \\ 100 \\ 100 \\ 100 \\ 100 \\ 100 \\ 100 \\ 100 \\ 100 \\ 100 \\ 100 \\ 100 \\ 100 \\ 100 \\ 100 \\ 100 \\ 100 \\ 100 \\ 100 \\ 100 \\ 100 \\ 100 \\ 100 \\ 100 \\ 100 \\ 100 \\ 100 \\ 100 \\ 100 \\ 100 \\ 100 \\ 100 \\ 100 \\ 100 \\ 100 \\ 100 \\ 100 \\ 100 \\ 100 \\ 100 \\ 100 \\ 100 \\ 100 \\ 100 \\ 100 \\ 100 \\ 100 \\ 100 \\ 100 \\ 100 \\ 100 \\ 100 \\ 100 \\ 100 \\ 100 \\ 100 \\ 100 \\ 100 \\ 100 \\ 100 \\ 100 \\ 100 \\ 100 \\ 100 \\ 100 \\ 100 \\ 100 \\ 100 \\ 100 \\ 100 \\ 100 \\ 100 \\ 100 \\ 100 \\ 100 \\ 100 \\ 100 \\ 100 \\ 100 \\ 100 \\ 100 \\ 100 \\ 100 \\ 100 \\ 100 \\ 100 \\ 100 \\ 100 \\ 100 \\ 100 \\ 100 \\ 100 \\ 100 \\ 100 \\ 100 \\ 100 \\ 100 \\ 100 \\ 100 \\ 100 \\ 100 \\ 100 \\ 100 \\ 100 \\ 100 \\ 100 \\ 100 \\ 100 \\ 100 \\ 100 \\ 100 \\ 100 \\ 100 \\ 100 \\ 100 \\ 100 \\ 100 \\ 100 \\ 100 \\ 100 \\ 100 \\ 100 \\ 100 \\ 100 \\ 100 \\ 100 \\ 100 \\ 100 \\ 100 \\ 100 \\ 100 \\ 100 \\ 100 \\ 100 \\ 100 \\ 100 \\ 100 \\ 100 \\ 100 \\ 100 \\ 100 \\ 100 \\ 100 \\ 100 \\ 100 \\ 100 \\ 100 \\ 100 \\ 100 \\ 100 \\ 100 \\ 100 \\ 100 \\ 100 \\ 100 \\ 100 \\ 100 \\ 100 \\ 100 \\ 100 \\ 100 \\ 100 \\ 100 \\ 100 \\ 100 \\ 100 \\ 100 \\ 100 \\ 100 \\ 100 \\ 100 \\ 100 \\ 100 \\ 100 \\ 100 \\ 100 \\ 100 \\ 100 \\ 100 \\ 100 \\ 100 \\ 100 \\ 100 \\ 100 \\ 100 \\ 100 \\ 100 \\ 100 \\ 100 \\ 100 \\ 100 \\ 100 \\ 100 \\ 100 \\ 100 \\ 100 \\ 100 \\ 100 \\ 100 \\ 100 \\ 100 \\ 100 \\ 100 \\ 100 \\ 100 \\ 100 \\ 100 \\ 100 \\ 100 \\ 100 \\ 100 \\ 100 \\ 100 \\ 100 \\ 100 \\ 100 \\ 100 \\ 100 \\ 100 \\ 100 \\ 100 \\ 100 \\ 100 \\ 100 \\ 100 \\ 100 \\ 100 \\ 100 \\ 100 \\ 100 \\ 100 \\ 100 \\ 100 \\ 100 \\ 100 \\ 100 \\ 100 \\ 100 \\ 100 \\ 100 \\ 100 \\ 100 \\ 100 \\ 100 \\ 100 \\ 100 \\ 100 \\ 100 \\ 100 \\ 100 \\ 100 \\ 100 \\ 100 \\ 100 \\ 100 \\ 100 \\ 100 \\ 100 \\ 100 \\ 100 \\ 100 \\ 100 \\ 100 \\ 100 \\ 100 \\ 100 \\ 100 \\ 100 \\ 100 \\ 100 \\ 100 \\ 100 \\ 100 \\ 100 \\ 100 \\ 100 \\ 100 \\ 100 \\ 100 \\ 100 \\ 100 \\ 100 \\ 100 \\ 100 \\ 100 \\ 100 \\ 100 \\ 100 \\ 100 \\ 100 \\ 100 \\ 100 \\ 100 \\ 100 \\ 100 \\ 100 \\ 100 \\ 100 \\ 100 \\ 100 \\ 100 \\ 100 \\ 100 \\ 100 \\ 100 \\ 100 \\ 100 \\ 100 \\ 100 \\ 100 \\ 100 \\ 100 \\ 100 \\ 100 \\ 100 \\ 100 \\ 100 \\ 100 \\ 100 \\ 100 \\ 100 \\ 100 \\ 10$ | 22.00 0.30 0.35 1.00 1.00 1.45 3.00 5.00 |
| JS JS JS JS JS JS JS JS JS JS JS JS JS J | Chicago Fed Nat Activity Index Initial Jobless Claims Fed's Lockhart to Speak on His 10-Year Tenure at the Fer House Price Purchase Index QoQ FHFA House Price Index MoM Bloomberg Consumer Comfort Kansas City Fed Manf. Activity Fed's Kaplan (voter) speaks February 2017 Appearance by Philip Lowe, Governor, before the House BBA Loans for House Purchase CFIB Business Barometer | Jan Feb 18 d 4Q Dec Feb 19 Feb Jan Feb | tives' Standing Com | -0.025 240 0.4 9 mittee on Economics 42600 | | 26.0/-8.0 0.1 239.0 1.5 0.5 48.1 9.0 43228 60.1 | 12.00 14.30 14.35 15.00 15.45 17.00 19.00 23.30 10.30 | 22.00 0.30 0.35 1.00 1.00 1.45 3.00 5.00 9.30 20.30 |
| JS JS JS JS JS JS JS JS JS JS JS JS JS J | Chicago Fed Nat Activity Index Initial Jobless Claims Fed's Lockhart to Speak on His 10-Year Tenure at the Fer House Price Purchase Index QoQ FHFA House Price Index MoM Bloomberg Consumer Comfort Kansas City Fed Manf. Activity Fed's Kaplan (voter) speaks February 2017 Appearance by Philip Lowe, Governor, before the House BBA Loans for House Purchase CFIB Business Barometer CPI NSA MoM/YoY | Jan Feb 18 d 4Q Dec Feb 19 Feb Jan Feb Jan | tives' Standing Com | -0.025 240 0.4 9 mittee on Economics | | 26.0/-8.0 0.1 239.0 1.5 0.5 48.1 9.0 43228 60.1 -0.2/1.5 | 12.00 14.30 14.30 14.35 15.00 15.00 15.45 17.00 19.00 23.30 10.30 14.30 | 22.00 0.30 0.35 1.00 1.45 3.00 5.00 9.30 20.30 |
| JS JS JS JS JS JS JS JS JS JS JS JS JS J | Chicago Fed Nat Activity Index Initial Jobless Claims Fed's Lockhart to Speak on His 10-Year Tenure at the Fer House Price Purchase Index QoQ FHFA House Price Index MoM Bloomberg Consumer Comfort Kansas City Fed Manf. Activity Fed's Kaplan (voter) speaks February 2017 Appearance by Philip Lowe, Governor, before the House BBA Loans for House Purchase CFIB Business Barometer CPI NSA MoM/YoY CPI Core Common YoY% | Jan Feb 18 d 4Q Dec Feb 19 Feb Jan Feb Jan | tives' Standing Com | -0.025 240 0.4 9 mittee on Economics 42600 | | 26.0/-8.0 0.1 239.0 1.5 0.5 48.1 9.0 43228 60.1 -0.2/1.5 1.4 | 12.00 14.30 14.35 15.00 15.45 17.00 19.00 23.30 10.30 14.30 | 22.00 0.30 0.35 1.00 1.45 3.00 5.00 9.30 20.30 0.30 |
| JS JS JS JS JS JS JS JS JS JS JS JS JS J | Chicago Fed Nat Activity Index Initial Jobless Claims Fed's Lockhart to Speak on His 10-Year Tenure at the Fer House Price Purchase Index QoQ FHFA House Price Index MoM Bloomberg Consumer Comfort Kansas City Fed Manf. Activity Fed's Kaplan (voter) speaks February 2017 Appearance by Philip Lowe, Governor, before the House BBA Loans for House Purchase CFIB Business Barometer CPI NSA MoM/YoY CPI Core- Common YoY% CPI Core- Median/Trim YoY% | Jan Feb 18 d 4Q Dec Feb 19 Feb Jan Feb Jan Jan Jan Jan | tives' Standing Com | -0.025 240 0.4 9 mittee on Economics 42600 0.4/1.6 / | | 26.0/-8.0 0.1 239.0 1.5 0.5 48.1 9.0 43228 60.1 -0.2/1.5 1.4 2.0/1.6 | 12.00 14.30 14.35 15.00 15.45 17.00 19.00 23.30 10.30 14.30 14.30 | 22.00 0.30 0.35 1.00 1.45 3.00 5.00 9.30 20.30 0.30 0.30 |
| JS JS JS JS JS JS JS JS JS JS JS JS AU JK CA CA CA JS | Chicago Fed Nat Activity Index Initial Jobless Claims Fed's Lockhart to Speak on His 10-Year Tenure at the Fer House Price Purchase Index QoQ FHFA House Price Index MoM Bloomberg Consumer Comfort Kansas City Fed Manf. Activity Fed's Kaplan (voter) speaks February 2017 Appearance by Philip Lowe, Governor, before the House BBA Loans for House Purchase CFIB Business Barometer CPI NSA MoM/YoY CPI Core- Common YoY% CPI Core- Median/Trim YoY% New Home Sales #/MoM | Jan Feb 18 d 4Q Dec Feb 19 Feb Jan Feb Jan Jan Jan Jan Jan | tives' Standing Com | -0.025 240 0.4 9 mittee on Economics 42600 0.4/1.6 / 571/6.5 | | 26.0/-8.0 0.1 239.0 1.5 0.5 48.1 9.0 43228 60.1 -0.2/1.5 1.4 2.0/1.6 536.0/-10.4 | 12.00 14.30 14.35 15.00 15.45 17.00 19.00 23.30 10.30 14.30 14.30 14.30 14.30 | 22.00 0.30 0.35 1.00 1.00 5.00 9.30 20.30 0.30 0.30 0.30 2.00 |
| JS JS JS JS JS JS JS JS JS JS JS ZA ZA ZA ZA ZA ZA ZA ZA ZA ZA JS JS | Chicago Fed Nat Activity Index Initial Jobless Claims Fed's Lockhart to Speak on His 10-Year Tenure at the Fer House Price Purchase Index QoQ FHFA House Price Index MoM Bloomberg Consumer Comfort Kansas City Fed Manf. Activity Fed's Kaplan (voter) speaks February 2017 Appearance by Philip Lowe, Governor, before the House BBA Loans for House Purchase CFIB Business Barometer CPI NSA MoM/YoY CPI Core- Common YoY% CPI Core- Median/Trim YoY% New Home Sales #/MoM U. of Mich. Sentiment/5-10Yr Inflation | Jan Feb 18 d 4Q Dec Feb 19 Feb Jan Feb Jan Jan Jan Jan | ttives' Standing Com | -0.025 240 0.4 9 mittee on Economics 42600 0.4/1.6 / | | 26.0/-8.0 0.1 239.0 1.5 0.5 48.1 9.0 43228 60.1 -0.2/1.5 1.4 2.0/1.6 | 12.00 14.30 14.35 15.00 15.45 17.00 19.00 23.30 10.30 14.30 14.30 | 22.00 0.30 0.35 1.00 1.45 3.00 5.00 9.30 20.30 0.30 0.30 |
| JS JS JS JS JS JS JS JS JS JS XU XX XX XX XX XX XX XX XX XX XX XX XX | Chicago Fed Nat Activity Index Initial Jobless Claims Fed's Lockhart to Speak on His 10-Year Tenure at the Fer House Price Purchase Index QoQ FHFA House Price Index MoM Bloomberg Consumer Comfort Kansas City Fed Manf. Activity Fed's Kaplan (voter) speaks February 2017 Appearance by Philip Lowe, Governor, before the House BBA Loans for House Purchase CFIB Business Barometer CPI NSA MoM/YoY CPI Core- Common YoY% CPI Core- Median/Trim YoY% New Home Sales #/MoM | Jan Feb 18 d 4Q Dec Feb 19 Feb Jan Feb Jan Jan Jan Jan Jan | tives' Standing Com | -0.025 240 0.4 9 mittee on Economics 42600 0.4/1.6 / 571/6.5 | | 26.0/-8.0 0.1 239.0 1.5 0.5 48.1 9.0 43228 60.1 -0.2/1.5 1.4 2.0/1.6 536.0/-10.4 | 12.00 14.30 14.35 15.00 15.45 17.00 19.00 23.30 10.30 14.30 14.30 14.30 14.30 | 22.00 0.30 0.35 1.00 1.45 3.00 5.00 9.30 20.30 0.30 0.30 0.30 0.30 0.30 |
| JS JS JS JS JS JS JS JS JS JS XU XX XX XX XX XX XX XX XX XX XX XX XX | Chicago Fed Nat Activity Index Initial Jobless Claims Fed's Lockhart to Speak on His 10-Year Tenure at the Fer House Price Purchase Index QoQ FHFA House Price Index MoM Bloomberg Consumer Comfort Kansas City Fed Manf. Activity Fed's Kaplan (voter) speaks February 2017 Appearance by Philip Lowe, Governor, before the House BBA Loans for House Purchase CFIB Business Barometer CPI NSA MoM/YoY CPI Core- Common YoY% CPI Core- Median/Trim YoY% New Home Sales #/MoM U. of Mich. Sentiment/5-10Yr Inflation | Jan Feb 18 d 4Q Dec Feb 19 Feb Jan Feb Jan Jan Jan Jan Jan | tives' Standing Com 0.5% | -0.025 240 0.4 9 mittee on Economics 42600 0.4/1.6 / 571/6.5 | | 26.0/-8.0 0.1 239.0 1.5 0.5 48.1 9.0 43228 60.1 -0.2/1.5 1.4 2.0/1.6 536.0/-10.4 | 12.00 14.30 14.35 15.00 15.45 17.00 19.00 23.30 10.30 14.30 14.30 14.30 14.30 | 22.00 0.30 0.35 1.00 1.45 3.00 5.00 9.30 20.30 0.30 0.30 0.30 0.30 0.30 |
| IS IS IS IS IS IS IS IS IS IS IS IS IS I | Chicago Fed Nat Activity Index Initial Jobless Claims Fed's Lockhart to Speak on His 10-Year Tenure at the Fer House Price Purchase Index QoQ FHFA House Price Index MoM Bloomberg Consumer Comfort Kansas City Fed Manf. Activity Fed's Kaplan (voter) speaks February 2017 Appearance by Philip Lowe, Governor, before the House BBA Loans for House Purchase CFIB Business Barometer CPI NSA MoM/YoY CPI Core- Common YoY% CPI Core- Median/Trim YoY% New Home Sales #/MOM U. of Mich. Sentiment/5-10Yr Inflation Ing Central Bank Interest Rate Announcements Boc | Jan Feb 18 d 4Q Dec Feb 19 Feb Jan Jan Jan Jan Jan Feb F | | -0.025 240 0.4 9 mittee on Economics 42600 0.4/1.6 , 571/6.5 96/ | | 26.0/-8.0 0.1 239.0 1.5 0.5 48.1 9.0 43228 60.1 -0.2/1.5 1.4 2.0/1.6 536.0/-10.4 95.7/2.5 | 12.00 14.30 14.35 15.00 15.45 17.00 19.00 23.30 10.30 14.30 14.30 14.30 14.30 | 22.00 0.30 0.35 1.00 1.45 3.00 5.00 9.30 20.30 0.30 0.30 0.30 0.30 0.30 |
| JS JS JS JS JS JS JS JS JS JS JS JS JS Upcomir Canada, I Australia | Chicago Fed Nat Activity Index Initial Jobless Claims Fed's Lockhart to Speak on His 10-Year Tenure at the Fer House Price Purchase Index QoQ FHFA House Price Index MoM Bloomberg Consumer Comfort Kansas City Fed Manf. Activity Fed's Kaplan (voter) speaks (February 2017 Appearance by Philip Lowe, Governor, before the House BBA Loans for House Purchase CFIB Business Barometer CPI NSA MoM/YoY CPI Core- Common YoY% CPI Core- Median/Trim YoY% New Home Sales #/MoM U. of Mich. Sentiment/5-10Yr Inflation Ing Central Bank Interest Rate Announcements BoC , RBA | Jan Feb 18 d 4Q Dec Feb 19 Feb Jan Jan Jan Jan Jan Jan Zan Zan Feb | 0.5% 1.50% | -0.025 240 0.4 9 mittee on Economics 42600 0.4/1.6 / 571/6.5 96/ 0.5% 1.50% | | 26.0/-8.0 0.1 239.0 1.5 0.5 48.1 9.0 43228 60.1 -0.2/1.5 1.4 2.0/1.6 536.0/-10.4 95.7/2.5 | 12.00 14.30 14.35 15.00 15.45 17.00 19.00 23.30 10.30 14.30 14.30 14.30 14.30 | 22.00 0.30 0.35 1.00 1.45 3.00 5.00 9.30 20.30 0.30 0.30 0.30 0.30 0.30 |
| JS JS JS JS JS JS JS JS JS JS JS ZA ZA ZA ZA ZA ZA ZA ZA ZA ZA ZA ZA ZA | Chicago Fed Nat Activity Index Initial Jobless Claims Fed's Lockhart to Speak on His 10-Year Tenure at the Fer House Price Purchase Index QoQ FHFA House Price Index MoM Bloomberg Consumer Comfort Kansas City Fed Manf. Activity Fed's Kaplan (voter) speaks February 2017 Appearance by Philip Lowe, Governor, before the House BBA Loans for House Purchase CFIB Business Barometer CPI NSA MoM/YoY CPI Core- Common YoY% CPI Core- Median/Trim YoY% New Home Sales #/MoM U. of Mich. Sentiment/5-10Yr Inflation Ing Central Bank Interest Rate Announcements 30C , RBA CB | Jan Feb 18 d 4Q Dec Feb 19 Feb Jan Jan Jan Jan Feb Feb Z-Mar 7-Mar 9-Mar | 0.5% 1.50% -0.4% | -0.025 240 0.4 9 mittee on Economics 42600 0.4/1.6 571/6.5 96/ 0.5% 1.50% -0.4% | | 26.0/-8.0 0.1 239.0 1.5 0.5 48.1 9.0 43228 60.1 -0.2/1.5 1.4 2.0/1.6 536.0/-10.4 95.7/2.5 0.5% 1.50% -0.4% | 12.00 14.30 14.35 15.00 15.45 17.00 19.00 23.30 10.30 14.30 14.30 14.30 14.30 | 22.00 0.30 0.35 1.00 1.45 3.00 5.00 9.30 20.30 0.30 0.30 0.30 0.30 0.30 |
| IS IS IS IS IS IS IS IS IS IS IS IS IS I | Chicago Fed Nat Activity Index Initial Jobless Claims Fed's Lockhart to Speak on His 10-Year Tenure at the Fer House Price Purchase Index QoQ FHFA House Price Index MoM Bloomberg Consumer Comfort Kansas City Fed Manf. Activity Fed's Kaplan (voter) speaks February 2017 Appearance by Philip Lowe, Governor, before the House BBA Loans for House Purchase CFIB Business Barometer CPI NSA MoM/YoY CPI Core- Median/Trim YoY% New Home Sales #/MoM U. of Mich. Sentiment/5-10Yr Inflation Ing Central Bank Interest Rate Announcements BoC RBA al Reserve | Jan Feb 18 d 4Q Dec Feb 19 Feb Jan Jan Jan Jan Jan Jan Seb F Eb F 2-Mar 7-Mar 9-Mar 16-Mar | 0.5% 1.50% -0.4% 0.5-0.75% | -0.025 240 0.4 9 mittee on Economics 42600 0.4/1.6 571/6.5 96/ 0.5% 1.50% 1.50% 0.5% 0.5-0.75% | | 26.0/-8.0 0.1 239.0 1.5 0.5 48.1 9.0 43228 60.1 -0.2/1.5 1.4 2.0/1.6 536.0/-10.4 95.7/2.5 0.5% 1.50% -0.4% 0.5-0.75% | 12.00 14.30 14.35 15.00 15.45 17.00 19.00 23.30 10.30 14.30 14.30 14.30 14.30 | 22.00 0.30 0.35 1.00 1.45 3.00 5.00 9.30 20.30 0.30 0.30 0.30 0.30 0.30 |
| JS JS JS JS JS JS JS JS JS JS JS ZA ZA ZA ZA ZA ZA ZA ZA ZA ZA ZA ZA ZA | Chicago Fed Nat Activity Index Initial Jobless Claims Fed's Lockhart to Speak on His 10-Year Tenure at the Fer House Price Purchase Index QoQ FHFA House Price Index MoM Bloomberg Consumer Comfort Kansas City Fed Manf. Activity Fed's Kaplan (voter) speaks February 2017 Appearance by Philip Lowe, Governor, before the House BBA Loans for House Purchase CFIB Business Barometer CPI NSA MoM/YoY CPI Core- Median/Trim YoY% New Home Sales #/MoM U. of Mich. Sentiment/5-10Yr Inflation Ing Central Bank Interest Rate Announcements BoC RBA al Reserve | Jan Feb 18 d 4Q Dec Feb 19 Feb Jan Jan Jan Jan Feb Feb Z-Mar 7-Mar 9-Mar | 0.5% 1.50% -0.4% | -0.025 240 0.4 9 mittee on Economics 42600 0.4/1.6 571/6.5 96/ 0.5% 1.50% -0.4% | | 26.0/-8.0 0.1 239.0 1.5 0.5 48.1 9.0 43228 60.1 -0.2/1.5 1.4 2.0/1.6 536.0/-10.4 95.7/2.5 0.5% 1.50% -0.4% | 12.00 14.30 14.35 15.00 15.45 17.00 19.00 23.30 10.30 14.30 14.30 14.30 14.30 | 22.00 0.30 0.35 1.00 1.00 5.00 9.30 20.30 0.30 0.30 0.30 2.00 |

GMT: Greenwich Mean Time; AEDT: Australian Daylight Savings Time

CONTACT DETAILS

Authors

David de Garis Senior Economist +61 3 8641 3045 david.degaris@nab.com.au

Ray Attrill Global Co-Head of FX Strategy +61 2 9237 1848 ray.attrill@nab.com.au

Rodrigo Catril Currency Strategist +61 2 9293 7109 rodrigo.h.catril@nab.com.au

Tapas Strickland Economist +61 2 9237 1980 tapas.strickland@nab.com.au

Markets Research

Peter Jolly Global Head of Research +61 2 9237 1406 peter.jolly@nab.com.au

Group Economics

Alan Oster Chief Economist +61 3 8634 2927 alan_oster@national.com.au

Important Notice

This document has been prepared by National Australia Bank Limited ABN 12 004 044 937 AFSL 230686 ("NAB"). Any advice contained in this document has been prepared without taking into account your objectives, financial situation or needs. Before acting on any advice in this document, NAB recommends that you consider whether the advice is appropriate for your circumstances. NAB recommends that you obtain and consider the relevant Product Disclosure Statement or other disclosure document, before making any decision about a product including whether to acquire or to continue to hold it.

Please click here to view our disclaimer and terms of use.