MARKETS TODAY

"Let's Love France"



Good Morning

My stock of suitable French song title being almost non-existent, we'll go with newly elected French President Emmanuel Macron's rallying cry, after confirmation of his victory (or rather acknowledgement of defeat by his opponent Marine Le Pen) within just 15 minutes or so after the polls closed. Besides, maybe it's a future Eurovision song contest winner, next year if not later this month.

Exit polls put the vote at 65/35% in Macron's favour, though incoming Interior Ministry figures are currently more like 61/39% (though if you recall two weeks ago, Macron's final showing proved to be better than earlier official counting suggested). Market reaction so far has been muted, though EUR/USD has pushed clean above 1.10 (high of 1.1023) for the first time since November 8th 2016 (so exactly six months ago), having just kissed 1.10 late on Friday to close in New York at 1.0998.

The question now is whether real money investors, hesitant to commit more to Eurozone assets 'just in case', will now do so with more gusto. If the euro is to move higher they will need to, in so far as last Friday's FX futures market positioning data from the CFTC showed the previous net short position in EUR/USD all but eliminated last week. We do expect that the Euro can grind higher in coming weeks and months (NAB FX Strategy's year-end target is 1.13) partly in anticipation of the ECB now expressing more confidence that downside risks to the Eurozone economy and inflation have further receded. We'll hear from Mr. Draghi later in the week (he speaks to the Dutch parliament on Wednesday).

There wasn't a whole lot of market movement on Friday in the wake of the April US employment report showing a 211k rise in non-farm payrolls and a drop in the unemployment rate to 4.4% from 4.5% (back to the levels of late 2006/early 2007 and last lower way back in May2001). Market impact was neutralised by average hourly growth down to 2.5% (back to where it was in August 2016) thanks to downward revisions to prior months. Market-implied odds on a June rate rise lifted slightly (to around 75% from 70%). Bearing in mind Fed Vice-chair Stan Fischer has spoken of the desire to see wages growth of at least 3% to be consistent with the inflation target and with two CPI reports and another payrolls/earnings report to be seen before the Fed hands down their next decision, markets are understandably hesitant in pushing pricing much closer to 100% for June.

None of the various Fed speakers on Friday offered up their views on June, but several of them expressed their enthusiasm to start shrinking the balance sheet before the end of the year. The biggest story of the week turned out to be commodity prices, where another fall for iron ore on Friday means it is down 10% on the week. Oil's minor bounce Friday still leaves crude 5-6% lower and gold is off over \$40 or 3.3% on a week ago. This proved much more negative for AUD than other commodity

currencies, though AUD/USD did manage to pull back up through 0.74 on Friday to close the week -0.9% at 0.7424, well up on its 0.7368 intra-day low. This was aided by a small bounce back in oil, and the Dalian iron ore futures price jumping by about 3% in the Friday night session.

Stock markets went out on Friday with the S&P500 +0.41% to 2399.29 – a new record closing high and 0.6% higher on the week. The Dow ended +0.26% and the NASDAQ +0.42%. The VIX added 0.11 to 10.57 but is still down by a quarter point or 2.3% on the week. Earlier the Eurostoxx 50 gained 0.85% to be 2.8% on the week, continuing its impressive run since the results of the first round of the French elections (now +6.4%), with the likelihood being that these gains extent when Europe come in later today.

In US rates markets, 2 year Treasuries finished 0.4bp higher at 1.312% and 4.8bps up on the week and the 10-year -0.5bp to 2.35% (+6.9bps on the week). The 10yr Bund added another 2.4bps to 0.418% to be 10.1bps higher on a week ago. Here, the risk is that Bunds yields continue rising while French yields fall, alongside europeripheral bond markets. Residual Eurozone political risk now lies largely with Italy, but that should not be until next year.

Coming Up

With the French election out of the way and US payrolls not moving the dial significantly on June Fed tightening risk, there will be a bit more of domestic flavour to Australian markets this week, courtesy of the NAB business survey today and the Budget tomorrow (NAB survey bought forward a day because of that) and on the data front, building approvals today and retail sales tomorrow. See out *What to Watch* publication for a full run-down on the Budget and data, though on building approvals today the market looks for a fall of 4% (NAB 2%) as partial payback for last month's 8.3% jump.

Also of interest to Australian markets will be today's Chinese April trade figures, which should be a clean read after the Lunar new year distortions in February and March, and then later in the week PPI and CPI. US CPI and retail sales, both on Thursday, are the US highlights, along with a whole host of additional Fed speakers (none of whom said much on rates on Friday). The language surrounding what will be an unchanged RBNZ decision on Thursday. Commodities are bound to remain a key focus as well

Overnight

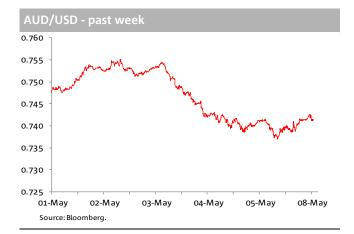
On global stock markets, the S&P 500 was +0.41%. Bond markets saw US 10-years -0.54bp to 2.35%. In commodities, Brent crude oil +1.49% to \$49.1, gold-0.1% to \$1,227, iron ore -5.3% to \$61.73, steam coal +0.0% to \$78.00, met.coal -0.6% to \$174.50. AUD is at 0.7414 and the range since Friday 5pm Sydney time is 0.7368 to 0.7437.

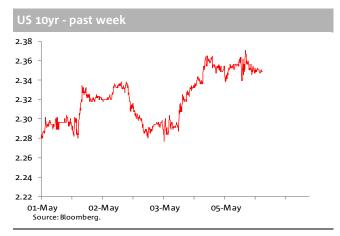
1

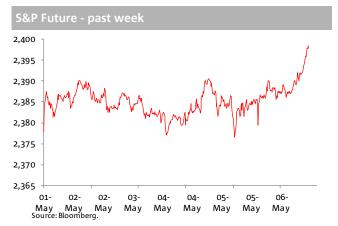
Author Ray Attrill, Head of FX Strategy

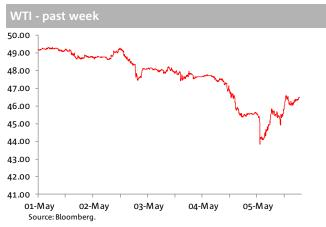
Markets Today 8 May 2017

Markets









Foreign Exchange									
				ve 24hr es (**)		Other FX			
	Last	% chge	thge Low High			Last	% chge		
AUD	0.7414	0.1	0.7368	0.7437	HKD	7.7833	0.0		
NZD	0.6906	0.5	0.6862	0.6929	CNY	6.9031	0.1		
EUR	1.1019	0.3	1.0950	1.1023	SGD	1.4048	0.3		
GBP	1.2978	0.4	1.2901	1.2989	IDR	13,330	0.0		
JPY	112.89	0.4	112.09	113.13	THB	34.67	0.1		
CAD	1.3667	-0.6	1.3643	1.3793	KRW	1,140	0.6		
AUD/EUR	0.6727	-0.3	0.6706	0.6755	TWD	30.18	0.1		
AUD/JPY	83.69	0.4	82.68	83.89	PHP	49.95	0.1		
AUD/GBP	0.5702	-0.5	0.5677	0.5784	CHF	0.99	0.1		
AUD/NZD	1.0735	-0.5	1.0702	1.0791	SEK	8.78	-0.6		
AUD/CNH	5.1138	0.3	5.0826	5.1260					

Major Indices								
	Last	% day	% y/y					
Dow	21,007	0.26	18.4					
S&P 500	2,399	0.41	16.6					
Nasdaq	6,101	0.42	28.8					
VIX	11	1.05	-28.2					
FTSE	7,297	0.7	19.1					
DAX	12,717	0.5	28.8					
CAC 40	5,432	1.1	26.3					
Nikkei	19,446	0.0	20.4					
Shanghai	3,103	-0.8	6.5					
Hang Seng	24,476	-0.8	21.7					
ASX 200	5,837	-0.7	10.3					
	Overn	ight Fut	ures					

Commodities*							
	Last	% day					
	LdSt	∕₀ uay					
Oil (Brent)	49.10	1.5					
Oil (WTI)	46.22	1.5					
Oil (Tapis)	48.87	-4.0					
Gold	1226.90	-0.1					
CRB	177.92	0.5					
GS Metals	314.1	0.3					
Aluminium	1895.3	-0.5					
Copper	5565.5	0.8					
Nickel	9096.5	1.4					
Zinc	2574.5	0.7					
Ch. steel	3020.0	0.4					
Iron ore	61.7	-5.3					
St. Coal	78.0	0.0					
Met.coal	174.5	-0.6					
Wheat Chic.	442.3	1.0					
Sugar	15.3	-0.4					
Cotton	79.8	-1.3					
Coffee	135.7	0.6					
Prob. of 25bps hike/cut at next meeting							

-4.0% 73.6%

Interest Rates										
	Indicati	Benchmark 10 Year Bonds								
	Cash	3mth	2Yr	10Yr		Last	chge	Sprd		
USD	1.00	1.18	1.60	2.29	USD 10	2.35	-0.54			
AUD	1.50	1.74	1.87	2.92	AUD 10	2.65	0.70	0.30		
NZD	1.75	1.98	2.28	3.41	NZD 10	3.03	1.80	0.69		
EUR	0.00	-0.33	-0.13	0.86	CAD 10	1.54	0.40	-0.81		
GBP	0.25	0.32	0.59	1.21	EUR 10	0.42	2.40	-1.93		
JPY	-0.06	0.00	0.03	0.22	GBP 10	1.12	0.10	-1.23		
CAD	0.50	0.91	1.03	1.79	JPY 10	0.02	0.00	-2.33		

			Wheat Chic.	4
	Last	Chge*	Sugar	
Australia			Cotton	
3 mth bill	98.27	0.00	Coffee	
3 Yr bond	97.8	0.00		
10 Yr bond	97.31	-4.00	Prob. of 25bp	ps
3/10 sprd	0.49	4.00		
SPI	5872.0	-8.0	RBA	
*Change in bps			FED	

Source: Bloomberg

Please note the high/low FX rates are only an indication. Please refer to your National Dealer for confirmation.

* All near futures contracts, except CRB. GS Metals is Goldman Sachs industrial metals index. Metals prices are CME. Emissions: ICE Dec contracts, Euros

** These are indicative ranges over the past 24 hours; please confirm rates with your NAB dealer
Last is around 6:30am Sydney

Markets Today 8 May 2017

CALENDAR

	Economic Indicator	Period	Forecast	Consensus	Actual	Previous	GMT	AEST
	8 May 2017	A4- ::		./		0.2/1.0	2.20	44.20
AU	Building Approvals MoM/YoY	Mar	-2	-4/-10		8.3/-4.9 0.3	2.30 2.30	11.30 11.30
	ANZ Job Advertisements MoM	Apr		1		14.0/6.0	2.30	11.30
	NAB Business Conditions/Confidence Trade Balance CNY	Apr Apr		197.2		164.3	4.00	13.00
CH	Exports/Imports YoY CNY	Apr		16.8/29.3		22.3/26.3	4.00	13.00
	Trade Balance	Apr		35.2		23.9	4.00	13.00
CH CH	Exports/Imports YoY	Apr		11.3/18		16.4/20.3	4.00	13.00
	Foreign Direct Investment YoY CNY	Apr		5/		6.7	4.00	13.00
	Consumer Confidence Index	Apr				43.9	6.00	15.00
	Factory Orders MoM/YoY	Mar		1/2.3		3.4/4.6	7.00	16.00
C	Bank of Portugal Governor Speaks at Conference in Lisbo	n					9.30	18.30
CH .	BoP Current Account Balance	1Q P				11.8	9.00	18.00
C	Sentix Investor Confidence	May		24.65		23.9	9.30	18.30
CA	Housing Starts	Apr		220		253.7	13.15	22.15
	Fed's Bullard Speaks on Panel on Interest Rate Policy						13.35	22.35
JS	Fed's Mester Speaks at Chicago Council on Global Affairs						13.45	22.45
CA.	Bloomberg Nanos Confidence	May 5				59.4	15.00	0.00
	Labor Market Conditions Index Change	Apr				0.4	15.00	0.00
	9 May 2017					4.0	0.10	0.40
JK	BRC Sales Like-For-Like YoY	Apr				-1.0	0.10	9.10
	ANZ Roy Morgan Weekly Consumer Confidence Index	May 7		0.4/		111.3	0.30 1.00	9.30 10.00
	Labor Cash/Real Cash Earnings YoY	Mar	0.2/0.4	0.4/ 0.3/0.5		0.4/0.0 -0.1/0.9	2.30	10.00
AU NZ	Retail Sales MoM/Ex Inflation QoQ Credit Aggregates (new format)	Mar Mar	0.3/0.4	0.3/0.5		0.1/0.9	4.00	13.00
	Industrial Production SA MoM/YoY	Mar		-0.6/2.4		2.2/2.5	7.00	16.00
	Current Account Balance	Mar		-0.0/ 2.4		2.2/2.5 20.4	7.00	16.00
	Federal Budget, UCB 17-18 \$Abn	Mai	-23	-28		-28.7 (MYEFO)	10.30	19.30
	NFIB Small Business Optimism	Apr	<u> </u>	104.8		104.7	11.00	20.00
	Building Permits MoM	Mar				-2.5	13.30	22.30
JS	Fed's Kashkari to speak to Minnesota High Tech Confere					_	14.00	23.00
	JOLTS Job Openings	Mar				5743.0	15.00	0.00
	Wholesale Trade Sales/Inventories MoM	Mar				0.6/-0.1	15.00	0.00
	Fed's Rosengren Speaks at NYU Conference on Risk Mana	agement					18.00	3.00
JS	Fed's Kaplan speaks to Dallas Regional Chamber						21.15	6.15
	ay, 10 May 2017							
	ANZ Truckometer Heavy MoM	Apr				1.7	23.00	8.00
	Crown Financial Accounts	Mar					23.00	8.00
	Card Spending Retail MoM/YoY	Apr		0.6		-0.3	23.45	8.45
N	BOJ Summary of Opinions at April 26-27 Meeting						0.50	9.50
	Westpac Consumer Conf Index/MoM%	May				99.0/-0.7	1.30	10.30
	CPI/PPI YoY	Apr		1.1/6.7		0.9/7.6	2.30	11.30
	Leading/Coincident Index CI	Mar P		105.5/114.7		104.8/115.3	6.00	15.00
C	ECB's Draghi Speaks in Dutch Parliament						12.00	21.00
	Import Price Index MoM/YoY	Apr		0.2/		-0.2/4.2	13.30	22.30
JS	Export Price Index MoM/YoY	Apr		000/4427.5		0.2/3.6	13.30	22.30
CH .	New Yuan Loans/Aggregate Financing CNY	Apr		800/1127.5		1020/2120	10-15 May rel	
JS	Fed's Rosengren to Speak on Economy at Vermont Busin					-176.2	17.00 19.00	2.00 4.00
JS	Monthly Budget Statement . 11 May 2017	Apr				-1/0.2	19.00	4.00
	RBNZ Official Cash Rate	May 11	1.75	1.75		1.75	22.00	7.00
	Food Prices MoM	Apr	1./3	/3		-0.3	23.45	8.45
JK	RICS House Price Balance	Apr				22.0	0.10	9.10
N N	BoP Current Account Adjusted	Mar		1731.9		2210.9	0.50	9.50
AU	Consumer Inflation Expectation	May		-, 5, 5		4.1	2.00	11.00
N	Bankruptcies YoY	Apr				5.4	5.30	14.30
C	ECB Publishes Economic Bulletin	·F ·					9.00	18.00
	Industrial Production MoM/YoY	Mar		/		-0.7/2.8	9.30	18.30
	Construction Output SA MoM/YoY	Mar		•		-1.7	9.30	18.30
	Trade Balance	Mar				-3663.0	9.30	18.30
	European Commission Economic Forecasts	-					10.00	19.00
	Fed's Dudley speaks on Globalisation in Mumbai						11.25	20.25
	Bank of England Bank Rate	May 11				0.3	12.00	21.00
	BOE Asset Purchase Target/Corporate Bond Target	May		/		435.0/10.0	12.00	21.00
JK	Bank of England Inflation Report	•		•		• •	12.00	21.00
		Apr				0.5	13.00	22.00
	NIESR GDP Estimate			/		0.4/3.3	13.30	22.30
	New Housing Price Index MoM/YoY	Mar		0.0/0.0		-0.1/0.0	13.30	22.30
	New Housing Price Index MoM/YoY PPI Final Demand/Ex Food & Energy MoM	Mar Apr		0.2/0.2				
	New Housing Price Index MoM/YoY PPI Final Demand/Ex Food & Energy MoM Initial Jobless Claims			0.2/0.2		238.0	13.30	22.30
JS JS	New Housing Price Index MoM/YoY PPI Final Demand/Ex Food & Energy MoM	Apr		0.2/0.2				22.30 23.45
JS	New Housing Price Index MoM/YoY PPI Final Demand/Ex Food & Energy MoM Initial Jobless Claims Bloomberg Consumer Comfort	Apr May 6		0.2/0.2		238.0	13.30	
JS	New Housing Price Index MoM/YoY PPI Final Demand/Ex Food & Energy MoM Initial Jobless Claims	Apr May 6		0.2/0.2		238.0	13.30	
JS Upcomin	New Housing Price Index MoM/YoY PPI Final Demand/Ex Food & Energy MoM Initial Jobless Claims Bloomberg Consumer Comfort	Apr May 6	1.75%	1.75%		238.0	13.30	
JS Upcomin	New Housing Price Index MoM/YoY PPI Final Demand/Ex Food & Energy MoM Initial Jobless Claims Bloomberg Consumer Comfort g Central Bank Interest Rate Announcements	Apr May 6 May 7	1.75% 0.25%			238.0 50.9	13.30	
JS Upcomin New Zeala	New Housing Price Index MoM/YoY PPI Final Demand/Ex Food & Energy MoM Initial Jobless Claims Bloomberg Consumer Comfort g Central Bank Interest Rate Announcements and, RBNZ	Apr May 6 May 7		1.75% 0.25% 0.5%	_	238.0 50.9 1.75%	13.30	
JS Upcomin New Zeala JK BOE	New Housing Price Index MoM/YoY PPI Final Demand/Ex Food & Energy MoM Initial Jobless Claims Bloomberg Consumer Comfort In Central Bank Interest Rate Announcements	Apr May 6 May 7 11-May 11-May	0.25%	1.75% 0.25%	-	238.0 50.9 1.75% 0.25%	13.30	
Upcoming New Zeala JK BOE Canada, B Australia, Europe EC	New Housing Price Index MoM/YoY PPI Final Demand/Ex Food & Energy MoM Initial Jobless Claims Bloomberg Consumer Comfort In Central Bank Interest Rate Announcements and, RBNZ BOC RBA CB	Apr May 6 May 7 11-May 11-May 25-May	0.25% 0.5% 1.50% -0.4%	1.75% 0.25% 0.5% 1.50% -0.4%	_	238.0 50.9 1.75% 0.25% 0.5% 1.50% -0.4%	13.30	
Upcoming New Zeala JK BOE Canada, B Australia, Europe EC	New Housing Price Index MoM/YoY PPI Final Demand/Ex Food & Energy MoM Initial Jobless Claims Bloomberg Consumer Comfort Index	Apr May 6 May 7 11-May 11-May 25-May 6-Jun	0.25% 0.5% 1.50%	1.75% 0.25% 0.5% 1.50%	_	238.0 50.9 1.75% 0.25% 0.5% 1.50%	13.30	

GMT: Greenwich Mean Time; AEST: Australian Eastern Standard Time

Markets Today 8 May 2017

CONTACT DETAILS

Authors

David de Garis **Senior Economist** +61 3 8641 3045 david.degaris@nab.com.au

Ray Attrill Head of FX Strategy +61 2 9237 1848 ray.attrill@nab.com.au

Rodrigo Catril **Currency Strategist** +61 2 9293 7109 rodrigo.h.catril@nab.com.au

Tapas Strickland **Economist** +61 2 9237 1980 tapas.strickland@nab.com.au

Markets Research

Peter Jolly Global Head of Research +61 2 9237 1406 peter.jolly@nab.com.au

Group Economics

Alan Oster **Chief Economist** +61 3 8634 2927 alan_oster@national.com.au

Important Notice

This document has been prepared by National Australia Bank Limited ABN 12 004 044 937 AFSL 230686 ("NAB"). Any advice contained in this document has been prepared without taking into account your objectives, financial situation or needs. Before acting on any advice in this document, NAB recommends that you consider whether the advice is appropriate for your circumstances. NAB recommends that you obtain and consider the relevant Product Disclosure Statement or other disclosure document, before making any decision about a product including whether to acquire or to continue to hold it.

Please click here to view our disclaimer and terms of use.