NAB SME BUSINESS SURVEY PRESS RELEASE

June Quarter 2017 (Embargoed until 11.30am Thursday 27th July)

By Group Economics



SME business conditions eased in Q2 while leading indicators remained mixed

Small businesses reported both lower business conditions and confidence in the Q2 NAB Small and Medium Enterprises (SME) Business Survey, pulling back most of the gains since the second half of last year. This is in contrast to larger businesses in the Quarterly NAB Business Survey (QBS).

The NAB SME Survey is the leading survey of small businesses in Australia, and complements the comprehensive Quarterly NAB Business Survey which covers larger businesses. The SME survey offers a rich repertoire of insights into factors affecting smaller firms' conditions by state, industry and size, as well as an assessment of their outlook for investment and output.

	2016	2017	2017
	q2	q1	q2
usiness Confidence	5	11	5
ow-tier firms	4	9	-3
id-tier irms	7	10	6
igh-tier firms	5	12	8
usiness Conditions	6	9	7
ow-tier firms	1	6	3
id-tier irms	10	9	8
igh-tier firms	6	11	9
Trading Conditions	14	16	14
Low-tier firms	5	9	5
Mid-tier irms	18	18	16
High-tier firms	17	18	19
Profitability	6	8	6
Low-tier firms	2	7	3
Mid-tier irms	9	8	6
High-tier firms	5	9	7
Employment	-1	2	2
Low-tier firms	-5	0	1
Mid-tier irms	3	-1	1
High-tier firms	-1	5	5

Note: Low-tier firm: turnover \$2 – 3m p.a.; Mid-tier: \$3 – 5m p.a.; High-tier: \$5 – 10m p.a.

According to NAB Group Chief Economist Alan Oster, "It was disappointing to see SMEs unwind the strong gains since late last year and underperform compared to larger businesses. While the weakness was broad based across industries and firm sizes, it is not completely bad news. The leading indicators are mixed. Rising capacity utilisation and capital spending intentions were encouraging, while on the other hand, we saw lower forward orders and cash flows. We will continue to monitor the conditions faced by the SMEs, as they are essential to job creation and our economic recovery."

Regarding the labour market, Mr Oster said "employment conditions held up at a level slightly above the average since 2006, despite weaker trading conditions and profitability. It was particularly encouraging to see the smallest SMEs improve their hiring intentions in recent quarters." Small businesses play an essential role in our economy and account for the largest share of total employment in Australia by firm size.

Across states, conditions fell in all three major eastern states, while improving strongly in South Australia and Western Australia. Business confidence fell across all states.

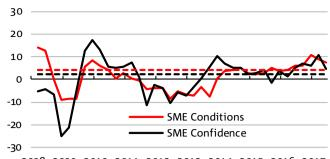
The business environment our SMEs operate in was not without challenges. Trading conditions declined the most at the smallest SME firms (with turnover \$2-3m), while mid-sized SMEs (turnover \$3-5m) reported a slight deterioration and the largest SMEs (turnover \$5-10m) continued to experience improving trading conditions. The results highlight the challenges faced by the smallest SME firms, who often have a less diversified business model and may be constrained to a single location or product offering. "It is important we continue to support these businesses and understand their concerns to better service them."

Firms continued to cite a lack of demand and new orders as a constraint on their business performance. Our survey also showed lower profitability across all firm sizes, as SMEs' margins were squeezed between low final product price growth and higher overheads growth.

For further details, please see attached main survey.

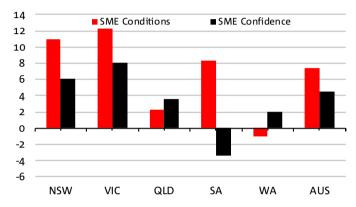
NAB SME Business Survey

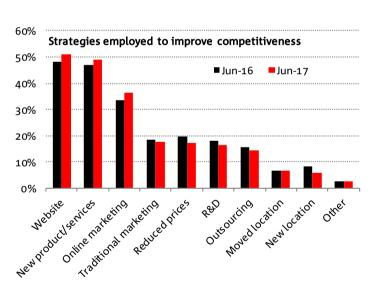
Index SME Business Conditions and Confidence (net bal, sa)



2008 2009 2010 2011 2012 2013 2014 2015 2016 2017

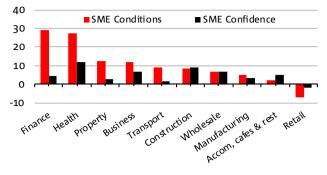
Note: Dotted line denote long-run averages



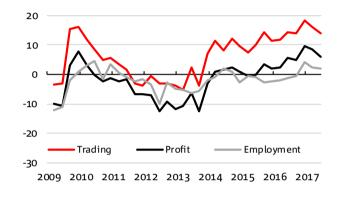


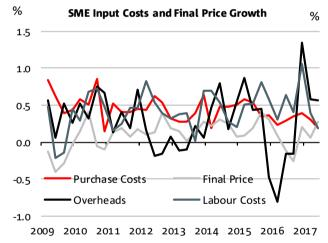
Index SME Business Conditions and Confidence by State (net bal, sa)





SME Business Conditions Components (net bal, Index sa)





Group Economics

Alan Oster Group Chief Economist +61 3 8634 2927

Jacqui Brand Personal Assistant +61 3 8634 2181

Australian Economics and Commodities

Riki Polygenis

Head of Australian Economics +(61 3) 8697 9534

James Glenn Senior Economist – Australia +(61 2) 9237 8017

Amy Li Economist – Australia +(61 3) 8634 1563

Phin Ziebell Economist – Australia +61 (0) 475 940 662

Industry Analysis

Dean Pearson Head of Industry Analysis +(61 3) 8634 2331

Robert De Iure Senior Economist – Industry Analysis +(61 3) 8634 4611

Brien McDonald Senior Economist – Industry Analysis +(61 3) 8634 3837

Steven Wu Senior Analyst – Industry Analysis +(61 3) 9208 2929

International Economics

Tom Taylor Head of Economics, International +(61 3) 8634 1883

Tony Kelly Senior Economist – International +(61 3) 9208 5049

Gerard Burg Senior Economist – Asia +(61 3) 8634 2788

John Sharma Economist – Sovereign Risk +(613) 8634 4514

Important Notice

This document has been prepared by National Australia Bank Limited ABN 12 004 044 937 AFSL 230686 ("NAB"). Any advice contained in this document has been prepared without taking into account your objectives, financial situation or needs. Before acting on any advice in this document, NAB recommends that you consider whether the advice is appropriate for your circumstances.

NAB recommends that you obtain and consider the relevant Product Disclosure Statement or other disclosure document, before making any decision about a product including whether to acquire or to continue to hold it.

Please click here to view our disclaimer and terms of use.