MARKETS TODAY

Love plus one



Good morning

In German chancellor Angela Merkel's words, the G20 accord issued on Saturday night didn't even attempt to paper over the differences between the United States and the other 19 G20 members. It explicitly notes the decision of The United States to withdraw from the Paris Climate Treaty while the remaining 19 members reaffirmed their commitment to it.

On trade and investment, there are the usual platitudes about commitment to open markets, to fight protectionism including unfair trade practises, etc., but also that G20 'recognise the role of legitimate trade defence instruments'. This latter phrase looks to have been at US insistence. EC President Jean Claude Juncker made clear at G20 that the EU would react 'within a few days' with counter measures should the U.S. shortly announce tariffs on steel imports. This is one potential 'risk off' factor in coming days or weeks and which wouldn't do the AUD any favours were it to occur.

Friday's US payrolls data left markets a bit flat-footed, caught between an upside surprise on headline payrolls of 222k (plus 47k worth of upwards revision to April and May) but a downside surprise on average hourly earnings (+0.2% and 2.5% y/y and with a 0.1% downward revision to May to 2.4%). The unemployment rate edged up 1/10% to 4.4% but this was aided by a rise in the participation rate to 62.8% from 62.7%.

Good for stocks (S&P500 +0.64%) but as Friday wore on, reflection on the earrings side of the report seemed to weigh more on yields and the dollar, both ending down on pre-employment report levels though both finishing NY trade slightly up on Thursday's close. The VIX lost 1.35 to 11.19, to be unchanged on the week.

Elsewhere the Canadian dollar was the FX winner following a strong employment report (+45.3k albeit dominated by part-time) and Ivey PMI (61.6 from 53.8). These served to push the probability of the Bank of Canada lifting rates by ½% on Wednesday to 95%.

Sterling in contrast was the biggest loser, after weak industrial production, construction output and poor trade figures served to knock back recently built expectations of early Bank of England tightening. The JPY also maintained its Asia-session weakness that came from the BoJ's strong signal of commitment to its current Yield Curve Control policy. AUD/USD closed Friday hugging the 0.76 cent mark and has opened this morning little changed.

Weekly FX positioning data published by the IMM on Friday – for the week through last Monday – was notable in so far as speculative long NZD positioning has pushed out to a new record high (previous high was in April 2013). overall USD speculative long vs. G10 currencies have been virtually eliminated, down to just 3.3k contracts from 51.0k the previous week. This was led by

a renewed build in EUR longs, to 77.5k from 58.7k (not quite enough to yet be considered extreme). Extension of AUD longs also contributed meaningfully to the overall decline in USD longs, +12.7k to 32.4k

In rates the global sovereign yield back-up continued but only marginally so, the exception being gilts which fell back 1.1bps to 1.305% at 10 years after the weak set of UK data. US Treasuries saw 2s +0.5bp to 1.401% (+1.7bps w/w) and 10s +1.9bps to 2.386% to be 8.1bps higher on the week. The 10yr Bund added another 1.1bps to 0.573% and so 10.7bps up on the week.

In commodities, oil extended Thursday's drop with WTI and Brent crude off \$1.30 and \$1.40 respectively to \$44.23 and \$46.71. On the week, WTI is off \$1.81 and Brent -\$1.21. Friday's Baker Hughes rig count showed the number of active U.S. rigs up by 7 to 763, after dropping by 2 last week. Gold lost a hefty \$13.60 to \$1,209.7 to be \$32.60 lower on the week. Iron ore gained 80 cents to \$62.80 but is still \$2.15 lower on the week.

So all up commodities are adding a little bit of weight to the AUD alongside last week's refusal by the RBA to join the more hawkish or less dovish central bank chorus. Definitely something to watch this week.

The Fed on Friday, prior to the market close, pre-released its semi-annual Monetary Policy report that will be presented by Fed chair Yellen to House and Senate committees this week. It doesn't contain anything market moving, though reaffirms the intention to commence Fed balance sheet reduction this week and pushed back once more against a strictly rules-based approach to monetary policy. It also enhanced interest in financial stability concerns – citing stretched valuations in bond, equity, and commercial real estate prices. The message here is that pushing on with policy normalisation is not wholly contingent on the incoming economic data calendar.

Coming Up

Janet Yellen testifies on both Wednesday and Thursday. The Bank of Canada should lift rates by ¼% to 0.75% on Wednesday. China trade is Thursday and PPI/CPI today. US data highlights are CPI and retail sales both on Friday. Locally, NAB's latest business survey is tomorrow and consumer confidence on Wednesday.

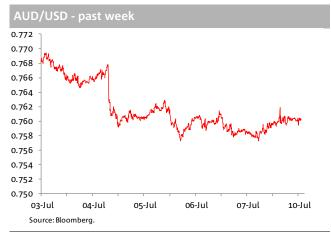
Overnight

On global stock markets, the S&P 500 was +0.64%. Bond markets saw US 10-years +1.97bp to 2.39%. In commodities, Brent crude oil -2.91% to \$46.71, gold-1.1% to \$1,210, iron ore +1.4% to \$62.80, steam coal -0.8% to \$82.55, met. coal +0.0% to \$158.50. AUD is at 0.7602 and the range since Friday 5pm Sydney time is 0.7572 to 0.7623.

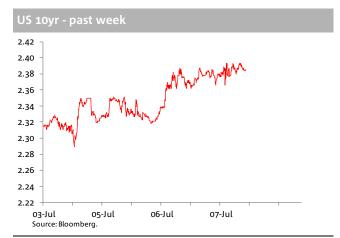
1

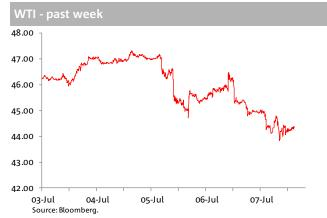
Markets Today 10 July 2017

Markets









		F	oreign I	Exchange			
			Indicati range	ve 24hr s (**)		Other F	•
	Last	% chge	Low	High		Last	% chge
AUD	0.7602	0.2	0.7572	0.7623	HKD	7.8117	0.0
NZD	0.7279	0.1	0.7261	0.7310	CNY	6.8057	0.1
EUR	1.1399	-0.2	1.1380	1.1440	SGD	1.3823	0.0
GBP	1.2883	-0.7	1.2867	1.2975	IDR	13,399	0.1
JPY	113.89	0.6	113.11	114.18	THB	34.11	0.1
CAD	1.2885	-0.7	1.2860	1.2994	KRW	1,154	-0.3
AUD/EUR	0.6674	0.5	0.6634	0.6683	TWD	30.59	0.0
AUD/JPY	86.58	0.8	85.73	86.77	PHP	50.63	-0.2
AUD/GBP	0.5888	0.7	0.5840	0.5911	CHF	0.96	0.4
AUD/NZD	1.0443	0.2	1.0397	1.0463	SEK	8.44	0.0
AUD/CNH	5.1699	0.2	5.1503	5.1822			

			Inte	rest Rate	es			
	Indicat	ive Swap	Rates		Ве	enchmark :	LO Year E	Bonds
	Cash	3mth	2Yr	10Yr		Last	chge	Sprd
USD	1.25	1.31	1.65	2.35	USD 1	0 2.39	1.97	
AUD	1.50	1.71	1.95	2.94	AUD 1	.0 2.73	9.00	0.34
NZD	1.75	1.98	2.33	3.41	NZD 1	0 3.02	8.30	0.63
EUR	0.00	-0.33	-0.12	0.99	CAD 1	0 1.88	4.60	-0.51
GBP	0.25	0.30	0.67	1.37	EUR 1	0 0.57	1.10	-1.81
JPY	-0.05	0.00	0.06	0.29	GBP 1	0 1.31	-1.10	-1.08
CAD	0.50	1.16	1.49	2.19	JPY 10	0.09	-1.70	-2.30

.,.	es .		
	Last	% day	% y/y
Dow	21,414	0.44	18.0
S&P 500	2,425	0.64	13.9
Nasdaq	6,153	1.04	24.1
VIX	11.19	-10.77	-15.2
FTSE	7,351	0.2	11.5
DAX	12,389	0.1	28.7
CAC 40	5,145	-0.1	22.8
Nikkei	19,929	-0.3	31.9
Shanghai	3,218	0.2	7.7
Hang Seng	25,341	-0.5	23.2
ASX 200	5,704	-1.0	9.0

	Last	Chge*
Australia		
3 mth bill	98.25	-1.00
3 Yr bond	97.8	0.00
10 Yr bond	97.26	-11.50
3/10 sprd	0.54	11.50
SPI	5661.0	38.0

	Commodi	ties*
	Last	% day
Oil (Brent)	46.71	-2.9
Oil (WTI)	44.23	-2.8
Oil (Tapis)	47.29	-2.7
Gold	1209.70	-1.1
CRB	172.56	-1.1
GS Metals	325.0	-0.4
Aluminium	1921.0	-0.7
Copper	5806.5	-0.4
Nickel	8879.8	-1.7
Zinc	2793.0	0.3
Ch. steel	3421.0	0.9
Iron ore	62.8	1.4
St. Coal	82.6	-0.8
Met.coal	158.5	0.0
Wheat Chic.	535.0	-0.7
Sugar	14.2	1.7
Cotton	75.3	0.4
Coffee	128.9	-0.2

Prob. of 25bps hike/cut at next meeting						
	bps	%				
RBA	-1.0	-4.0%				
FED	-0	-0.4%				

Please note the high/low FX rates are only an indication. Please refer to your National Dealer for confirmation.

* All near futures contracts, except CRB. GS Metals is Goldman Sachs industrial metals index. Metals prices are CME. Emissions: ICE Dec contracts, Euros

** These are indicative ranges over the past 24 hours; please confirm rates with your NAB dealer

Last is around 6:30am Sydney

Source: Bloomberg

Markets Today 10 July 2017

CALENDAR

emeay,	Economic Indicator 10 July 2017	Period	Forecast	Consensus	Actual Previous	GMT	AEST
	Foreign Direct Investment YoY CNY	Jun			-3.7		
	Machine Orders MoM/YoY	May		1.4	-3.1	0.50	9.50
	BoP Current Account Adjusted	May		1597.5	1807.4	0.50	9.50
	Trade Balance BoP Basis	May		-45	553.6	0.50	9.50
	BOJ Kuroda speaks at Branch Managers' meeting	,			333	1.30	10.30
1	CPI/PPI YoY	Jun		1.6	1.5	2.30	11.30
i	Eco Watchers Survey Current SA	Jun		49	48.6	6.00	15.00
	Eco Watchers Survey Outlook SA	Jun		75	49.6	6.00	15.00
Ē	Current Account Balance	May			15.1	7.00	16.00
-	Sentix Investor Confidence	Jul		28.2	28.4	9.30	18.30
-	New Yuan Loans/Aggregate Financing CNY	Jun		1300	1110	10-15 July release	10.50
	ECB's Draghi, Coeure, and Nouy participate in a Eurogra		n Brussels Timina t			5,	
- J	World Petroleum Congress In Istanbul, though July 13	oup meeting in	i brassets. Illining t	o be determined			
Ā	Bloomberg Nanos Confidence	Jul 7			58.4	15.00	0.00
5	Labor Market Conditions Index Change	Jun			2.3	15.00	0.00
5	Consumer Credit			13	8.2	20.00	5.00
	11 July 2017	May			0.2	20.00	5.00
iesuay, . Z	Card Spending Total MoM	Jun	0.4		-0.2	23.45	8.45
<u>-</u> K	BRC Sales Like-For-Like YoY	Jun	0.4		-0.4	0.10	9.10
J		Jul 9			114.5	0.30	9.30
	ANZ Roy Morgan Weekly Consumer Confidence Index	_			12.0		11.30
U	NAB Business Conditions/Confidence	Jun		1.7		2.30	
U	Home Loans/Investment Lending MoM	May	1.2	1.3	-1.9	2.30	11.30
S .	Fed's Williams Speaks in Sydney; reprises Jun 26 speech		s and Stall Speeds:	Fostering Sustainable		4.05	13.05
١.	Machine Tool Orders YoY	Jun P			24.5	7.00	16.00
	IMF's Lagarde and Euro finance ministers and CB Gover		ence in Dubrovnik, (Croatia		4	20.
5	NFIB Small Business Optimism	Jun			104.5	11.00	20.00
	ECB's Coeure gives opening remarks at FX Contact Grou					13.00	22.00
A	Housing Starts	Jun			194.7	13.15	22.15
S	JOLTS Job Openings	May		_	6044.0	15.00	0.00
	Wholesale Trade Sales/Inventories MoM	May		/0.3	-0.4/0.3	15.00	0.00
S	Fed's Brainard Speaks on Monetary Policy in New York:	"Normalizing	Central Banks' Bala	nce Sheets"		17.00	2.00
ednesda	ay, 12 July 2017						
Z	ANZ Truckometer Heavy MoM	Jun			4.1	23.00	8.00
	PPI MoM/YoY	Jun		0/2	0.0/2.1	0.50	9.50
J	Westpac Consumer Conf Index/MoM	Jul		/	96.2/-1.8	1.30	10.30
	Tertiary Industry Index MoM	May		-0.4	1.2	5.30	14.30
<	Jobless Claims Change	Jun			7.3	9.30	18.30
`	Average Weekly Earnings/Ex Bonus 3M/YoY	May		1.8/1.9	2.1/1.7	9.30	18.30
	Employment ChangeILO Unemployment Rate 3M/3M	May		134/4.6	109.0/4.6	9.30	18.30
	Industrial Production SA MoM/YoY	May		0.3/2.7	0.5/1.4	10.00	19.00
5	Fed Releases Chair Yellen's testimony to Congress	ividy		0.5/ 2.7	0.3/ 1.4	13.30	22.30
A	Teranet/National Bank HPI MoM/YoY	Jun		/	2.2/13.9	13.30	22.30
4	Teranet/National Bank HP Index	Jun Jun		/	2.2/13.9 210.9	13.30	22.30
S	Yellen testifies before U.S. House	Juli			210.9	15.00	0.00
		Jul 12		0.75	0.50	15.00	0.00
A	Bank of Canada Rate Decision/Monetary Policy Report			0.75	0.50	16.15	1.15
A	BOC's Poloz and Wilkins Hold Press Conference in Ottav U.S. Federal Reserve Releases Beige Book	wd					
						19.00	4.00
S						10.15	
S	Fed's George Speaks in Denver on the Economic Outloo	k				19.15	4.15
S nursday,	Fed's George Speaks in Denver on the Economic Outloo 13 July 2017				24		
S nursday, Z	Fed's George Speaks in Denver on the Economic Outloo 13 July 2017 Food Prices MoM	Jun	0.3		2.4	23.45	8.45
S nursday, Z K	Fed's George Speaks in Denver on the Economic Outloo 13 July 2017 Food Prices MoM RICS House Price Balance	Jun Jun	0.3	15	17.0	23.45 0.10	8.45 9.10
S nursday, Z K Z	Fed's George Speaks in Denver on the Economic Outloo 13 July 2017 Food Prices MoM RICS House Price Balance ANZ Consumer Confidence Index/MoM	Jun Jun Jul	0.3	15 /	17.0 127.8/3.1	23.45 0.10 2.00	8.45 9.10 11.00
S nursday, Z K Z U	Fed's George Speaks in Denver on the Economic Outloo 13 July 2017 Food Prices MoM RICS House Price Balance ANZ Consumer Confidence Index/MoM Consumer Inflation Expectation	Jun Jun Jul Jul	0.3		17.0 127.8/3.1 3.6	23.45 0.10 2.00 2.00	8.45 9.10 11.00 11.00
S nursday, Z K Z U U	Fed's George Speaks in Denver on the Economic Outloo 13 July 2017 Food Prices MoM RICS House Price Balance ANZ Consumer Confidence Index/MoM Consumer Inflation Expectation Tokyo Avg Office Vacancies	Jun Jun Jul Jul Jun	0.3	/	17.0 127.8/3.1 3.6 3.4	23.45 0.10 2.00 2.00 3.00	8.45 9.10 11.00 11.00
S nursday, Z K Z U	Fed's George Speaks in Denver on the Economic Outloo 13 July 2017 Food Prices MoM RICS House Price Balance ANZ Consumer Confidence Index/MoM Consumer Inflation Expectation	Jun Jun Jul Jul	0.3		17.0 127.8/3.1 3.6	23.45 0.10 2.00 2.00 3.00 4.30	8.45 9.10 11.00 11.00
S nursday, Z K Z Z U I	Fed's George Speaks in Denver on the Economic Outloo 13 July 2017 Food Prices MoM RICS House Price Balance ANZ Consumer Confidence Index/MoM Consumer Inflation Expectation Tokyo Avg Office Vacancies Trade Balance CNY Exports/Emports YoY CNY	Jun Jun Jul Jul Jun	0.3	/ 268.58 14.6/21.89	17.0 127.8/3.1 3.6 3.4 281.6 15.5/22.1	23.45 0.10 2.00 2.00 3.00 4.30 4.30	8.45 9.10 11.00 11.00 12.00 13.30 13.30
S nursday, Z K Z U U H	Fed's George Speaks in Denver on the Economic Outloo 13 July 2017 Food Prices MoM RICS House Price Balance ANZ Consumer Confidence Index/MoM Consumer Inflation Expectation Tokyo Avg Office Vacancies Trade Balance CNY	Jun Jun Jul Jul Jun Jun	0.3	/ 268.58	17.0 127.8/3.1 3.6 3.4 281.6	23.45 0.10 2.00 2.00 3.00 4.30 4.30 4.33	8.45 9.10 11.00 11.00 12.00 13.30
S nursday, Z K Z J J H H	Fed's George Speaks in Denver on the Economic Outloo 13 July 2017 Food Prices MoM RICS House Price Balance ANZ Consumer Confidence Index/MoM Consumer Inflation Expectation Tokyo Avg Office Vacancies Trade Balance CNY Exports/Emports YoY CNY	Jun Jun Jul Jul Jun Jun Jun	0.3	/ 268.58 14.6/21.89	17.0 127.8/3.1 3.6 3.4 281.6 15.5/22.1	23.45 0.10 2.00 2.00 3.00 4.30 4.30	8.45 9.10 11.00 11.00 12.00 13.30 13.30
S nursday, Z K Z J H H H	Fed's George Speaks in Denver on the Economic Outloo 13 July 2017 Food Prices MoM RICS House Price Balance ANZ Consumer Confidence Index/MoM Consumer Inflation Expectation Tokyo Avg Office Vacancies Trade Balance CNY Exports/Emports Yoy CNY Trade Balance	Jun Jun Jul Jul Jun Jun Jun Jun	0.3	/ 268.58 14.6/21.89 43	17.0 127.8/3.1 3.6 3.4 281.6 15.5/22.1 40.8	23.45 0.10 2.00 2.00 3.00 4.30 4.30 4.33	8.45 9.10 11.00 11.00 12.00 13.30 13.30 13.33
S nursday, Z Z Z U H H H H	Fed's George Speaks in Denver on the Economic Outloo 13 July 2017 Food Prices MoM RICS House Price Balance ANZ Consumer Confidence Index/MoM Consumer Inflation Expectation Tokyo Avg Office Vacancies Trade Balance CNY Exports/Emports Yoy CNY Trade Balance Exports/Imports YoY	Jun Jun Jul Jul Jun Jun Jun Jun	0.3	/ 268.58 14.6/21.89 43 9/14	17.0 127.8/3.1 3.6 3.4 281.6 15.5/22.1 40.8 8.7/14.8	23.45 0.10 2.00 2.00 3.00 4.30 4.30 4.33	8.45 9.10 11.00 11.00 12.00 13.30 13.30 13.33 13.33
S nursday, Z K Z U I H H H H K E	Fed's George Speaks in Denver on the Economic Outloo 13 July 2017 Food Prices MoM RICS House Price Balance ANZ Consumer Confidence Index/MoM Consumer Inflation Expectation Tokyo Avg Office Vacancies Trade Balance CNY Exports/Emports YoY CNY Trade Balance Exports/Imports YoY Bank of England Credit Conditions & Bank Liabilities Su	Jun Jun Jul Jul Jul Jun	0.3	/ 268.58 14.6/21.89 43 9/14	17.0 127.8/3.1 3.6 3.4 281.6 15.5/22.1 40.8 8.7/14.8	23.45 0.10 2.00 2.00 3.00 4.30 4.30 4.33 4.33 9.30	8.45 9.10 11.00 11.00 12.00 13.30 13.30 13.33 13.33 18.30
S nursday, Z K Z U U I H H H H H K E E	Fed's George Speaks in Denver on the Economic Outloo 13 July 2017 Food Prices MoM RICS House Price Balance ANZ Consumer Confidence Index/MoM Consumer Inflation Expectation Tokyo Avg Office Vacancies Trade Balance CNY Exports/Emports Yoy CNY Trade Balance Exports/Imports Yoy Bank of England Credit Conditions & Bank Liabilities Su CPI MoM/YoY CPI EU Harmonized MoM/Yoy	Jun Jun Jul Jul Jun	0.3	/ 268.58 14.6/21.89 43 9/14	17.0 127.8/3.1 3.6 3.4 281.6 15.5/22.1 40.8 8.7/14.8 0.2/1.6 0.2/1.5	23.45 0.10 2.00 2.00 3.00 4.30 4.30 4.33 4.33 9.30 7.00	8.45 9.10 11.00 12.00 13.30 13.33 13.33 18.30 16.00 16.00
S nursday, Z K Z U I H H H H H K E E	Fed's George Speaks in Denver on the Economic Outloo 13 July 2017 Food Prices MoM RICS House Price Balance ANZ Consumer Confidence Index/MoM Consumer Inflation Expectation Tokyo Avg Office Vacancies Trade Balance CNY Exports/Emports YoY CNY Trade Balance Exports/Imports YoY Bank of England Credit Conditions & Bank Liabilities Su CPI MoM/YoY CPI EU Harmonized MoM/YoY New Housing Price Index MoM/YoY	Jun Jun Jul Jul Jul Jun	0.3	/ 268.58 14.6/21.89 43 9/14 0.2/1.6 0.2/1.5 /	17.0 127.8/3.1 3.6 3.4 281.6 15.5/22.1 40.8 8.7/14.8 0.2/1.6 0.2/1.5 0.8/3.9	23.45 0.10 2.00 2.00 3.00 4.30 4.30 4.33 4.33 9.30 7.00 13.30	8.45 9.10 11.00 11.00 12.00 13.30 13.33 13.33 16.00 16.00 22.30
S nursday, Z K Z U I H H H H H K E E E	Fed's George Speaks in Denver on the Economic Outloo 13 July 2017 Food Prices MoM RICS House Price Balance ANZ Consumer Confidence Index/MoM Consumer Inflation Expectation Tokyo Avg Office Vacancies Trade Balance CNY Exports/Emports YoY CNY Trade Balance Exports/Imports YoY Bank of England Credit Conditions & Bank Liabilities Su CPI MoM/YoY CPI EU Harmonized MoM/YoY PNEW Housing Price Index MoM/YoY PPI Final Demand MoM/YoY	Jun Jul Jul Jul Jun Jun Jun Jun Jun Jun Jun Jun Freys Jun F Jun F May Jun	0.3	/ 268.58 14.6/21.89 43 9/14 0.2/1.6 0.2/1.5 / 0/1.8	17.0 127.8/3.1 3.6 3.4 281.6 15.5/22.1 40.8 8.7/14.8 0.2/1.6 0.2/1.5 0.8/3.9 0.0/2.4	23.45 0.10 2.00 2.00 3.00 4.30 4.30 4.33 4.33 9.30 7.00 7.00 13.30 13.30	8.45 9.10 11.00 12.00 13.30 13.33 13.33 16.00 16.00 22.30 22.30
S nursday, Z K Z U U I H H H H K E E E E S S S	Fed's George Speaks in Denver on the Economic Outloo 13 July 2017 Food Prices MoM RICS House Price Balance ANZ Consumer Confidence Index/MoM Consumer Inflation Expectation Tokyo Avg Office Vacancies Trade Balance CNY Exports/Emports Yoy CNY Trade Balance Exports/Imports Yoy CNY Trade Balance Exports/Imports Yoy Bank of England Credit Conditions & Bank Liabilities Su CPI MoM/Yoy CPI EU Harmonized MoM/Yoy New Housing Price Index MoM/Yoy PPI Final Demand MoM/Yoy PPI Ex Food and Energy MoM/Yoy	Jun Jun Jul Jul Jun Jun Jun Jun Jun Jun Jun Jun Jun Frveys Jun F May Jun	0.3	/ 268.58 14.6/21.89 43 9/14 0.2/1.6 0.2/1.5 /	17.0 127.8/3.1 3.6 3.4 281.6 15.5/22.1 40.8 8.7/14.8 0.2/1.6 0.2/1.5 0.8/3.9 0.0/2.4 0.3/2.1	23.45 0.10 2.00 2.00 3.00 4.30 4.30 4.33 4.33 9.30 7.00 7.00 13.30 13.30	8.45 9.10 11.00 12.00 13.30 13.33 13.33 16.00 16.00 22.30 22.30
Suursday, Z Z Z Z J J H H H H H H H H H H H H H H	Fed's George Speaks in Denver on the Economic Outloo 13 July 2017 Food Prices MoM RICS House Price Balance ANZ Consumer Confidence Index/MoM Consumer Inflation Expectation Tokyo Avg Office Vacancies Trade Balance CNY Exports/Emports YoY CNY Trade Balance Exports/Imports YoY Bank of England Credit Conditions & Bank Liabilities Su CPI MoM/YoY CPI EU Harmonized MoM/YoY New Housing Price Index MoM/YoY PPI Fix Food and Energy MoM/YoY PPI Ex Food, Energy, Trade MoM/YoY PPI Ex Food, Energy, Trade MoM/YoY	Jun Jul Jul Jul Jun Jun Jun Jun Jun Jun Jun Jun F Jun F May Jun Jun Jun	0.3	/ 268.58 14.6/21.89 43 9/14 0.2/1.6 0.2/1.5 / 0/1.8 0.2/2 /	17.0 127.8/3.1 3.6 3.4 281.6 15.5/22.1 40.8 8.7/14.8 0.2/1.6 0.2/1.5 0.8/3.9 0.0/2.4 0.3/2.1	23.45 0.10 2.00 2.00 3.00 4.30 4.30 4.33 4.33 9.30 7.00 7.00 13.30 13.30 13.30 13.30	8.45 9.10 11.00 11.00 12.00 13.30 13.33 13.33 13.33 16.00 16.00 22.30 22.30 22.30
suursday, Z Z Z Z J J H H H H H H H H H H H H H H	Fed's George Speaks in Denver on the Economic Outloo 13 July 2017 Food Prices MoM RICS House Price Balance ANZ Consumer Confidence Index/MoM Consumer Inflation Expectation Tokyo Avg Office Vacancies Trade Balance CNY Exports/Emports YoY CNY Trade Balance Exports/Imports YoY Bank of England Credit Conditions & Bank Liabilities Su CPI MoM/YoY CPI EU Harmonized MoM/YoY PNE Housing Price Index MoM/YoY PPI Final Demand MoM/YoY PPI Ex Food and Energy MoM/YoY PPI Ex Food, Energy, Trade MoM/YoY Initial Jobless Claims	Jun Jul Jul Jul Jun Jun Jun Jun Jun Jun F Veys Jun F Jun F Jun Jun Jun Jun Jun Jun Jun Jun Jun	0.3	/ 268.58 14.6/21.89 43 9/14 0.2/1.6 0.2/1.5 / 0/1.8	17.0 127.8/3.1 3.6 3.4 281.6 15.5/22.1 40.8 8.7/14.8 0.2/1.6 0.2/1.5 0.8/3.9 0.0/2.4 0.3/2.1 -0.1/2.1 248.0	23.45 0.10 2.00 2.00 3.00 4.30 4.30 4.33 4.33 9.30 7.00 7.00 13.30 13.30 13.30 13.30 13.30	8.45 9.10 11.00 11.00 12.00 13.30 13.33 13.33 16.00 22.30 22.30 22.30 22.30 22.30
igursday,	Fed's George Speaks in Denver on the Economic Outloo 13 July 2017 Food Prices MoM RICS House Price Balance ANZ Consumer Confidence Index/MoM Consumer Inflation Expectation Tokyo Avg Office Vacancies Trade Balance CNY Exports/Emports Yoy CNY Trade Balance Exports/Imports YoY Bank of England Credit Conditions & Bank Liabilities Su CPI MoM/YoY CPI EU Harmonized MoM/YoY New Housing Price Index MoM/YoY PPI Final Demand MoM/YoY PPI Ex Food and Energy MoM/YoY PPI Ex Food, Energy, Trade MoM/YoY Initial Jobless Claims Bloomberg Consumer Comfort	Jun Jul Jul Jul Jun Jun Jun Jun Jun Jun Jun Jun F Jun F May Jun Jun Jun	0.3	/ 268.58 14.6/21.89 43 9/14 0.2/1.6 0.2/1.5 / 0/1.8 0.2/2 /	17.0 127.8/3.1 3.6 3.4 281.6 15.5/22.1 40.8 8.7/14.8 0.2/1.6 0.2/1.5 0.8/3.9 0.0/2.4 0.3/2.1	23.45 0.10 2.00 2.00 3.00 4.30 4.30 4.33 4.33 9.30 7.00 7.00 13.30 13.30 13.30 13.30 13.30 13.30	8.45 9.10 11.00 11.00 12.00 13.30 13.33 13.33 16.00 16.00 22.30 22.30 22.30 22.30 22.30 22.30 23.45
Suursday, Z Z Z Z Z U H H H H H H H H H H H H H H	Fed's George Speaks in Denver on the Economic Outloo 13 July 2017 Food Prices MoM RICS House Price Balance ANZ Consumer Confidence Index/MoM Consumer Inflation Expectation Tokyo Avg Office Vacancies Trade Balance ENY Exports/Emports Yoy CNY Trade Balance Exports/Imports Yoy Bank of England Credit Conditions & Bank Liabilities Su CPI MoM/Yoy CPI EU Harmonized MoM/Yoy New Housing Price Index MoM/Yoy PPI Final Demand MoM/Yoy PPI Ex Food and Energy MoM/Yoy PPI Ex Food, Energy, Trade MoM/Yoy Initial Jobless Claims Bloomberg Consumer Comfort Fed Chair Yellen Testifies Before Senate Banking Panel	Jun Jul Jul Jul Jun Jun Jun Jun Jun Jun Jun Jun F Jun F May Jun	0.3	/ 268.58 14.6/21.89 43 9/14 0.2/1.6 0.2/1.5 / 0/1.8 0.2/2 /	17.0 127.8/3.1 3.6 3.4 281.6 15.5/22.1 40.8 8.7/14.8 0.2/1.6 0.2/1.5 0.8/3.9 0.0/2.4 0.3/2.1 -0.1/2.1 248.0	23.45 0.10 2.00 2.00 3.00 4.30 4.30 4.33 4.33 9.30 7.00 7.00 13.30 13.30 13.30 13.30 13.30 14.45	8.45 9.10 11.00 11.00 12.00 13.30 13.33 13.33 16.00 16.00 22.30 22.30 22.30 22.30 22.30 23.45 0.00
S nursday, Z X Z Z U H H H H H H H H H H H H H H H H H	Fed's George Speaks in Denver on the Economic Outloo 13 July 2017 Food Prices MoM RICS House Price Balance ANZ Consumer Confidence Index/MoM Consumer Inflation Expectation Tokyo Avg Office Vacancies Trade Balance CNY Exports/Emports YoY CNY Trade Balance Exports/Imports YoY Bank of England Credit Conditions & Bank Liabilities Su CPI MoM/YoY CPI EU Harmonized MoM/YoY PNE Harmonized MoM/YoY PPI Final Demand MoM/YoY PPI Ex Food and Energy MoM/YoY PPI Ex Food, Energy, Trade MoM/YoY Initial Jobless Claims Bloomberg Consumer Comfort Fed Chair Yellen Testifies Before Senate Banking Panel CBO release its analysis of President Trump's fiscal year	Jun Jun Jul Jul Jun Jun Jun Jun Jun Jun Jun F Jun F Jun F May Jun		/ 268.58 14.6/21.89 43 9/14 0.2/1.6 0.2/1.5 / 0/1.8 0.2/2 / 243	17.0 127.8/3.1 3.6 3.4 281.6 15.5/22.1 40.8 8.7/14.8 0.2/1.6 0.2/1.5 0.8/3.9 0.0/2.4 0.3/2.1 -0.1/2.1 248.0	23.45 0.10 2.00 2.00 3.00 4.30 4.30 4.33 4.33 9.30 7.00 7.00 13.30 13.30 13.30 13.30 14.45 15.00 16.00	8.45 9.10 11.00 11.00 12.00 13.30 13.33 13.33 16.00 16.00 22.30 22.30 22.30 22.30 22.30 23.45 0.00
S nursday, Z Z Z U U H H H H H H H H H H H H H H H	Fed's George Speaks in Denver on the Economic Outloo 13 July 2017 Food Prices MoM RICS House Price Balance ANZ Consumer Confidence Index/MoM Consumer Inflation Expectation Tokyo Avg Office Vacancies Trade Balance CNY Exports/Emports Yoy CNY Trade Balance Exports/Imports YoY Bank of England Credit Conditions & Bank Liabilities Su CPI MoM/YoY CPI EU Harmonized MoM/YoY New Housing Price Index MoM/YoY PPI Final Demand MoM/YoY PPI Ex Food and Energy MoM/YoY PPI Ex Food, Energy, Trade MoM/YoY Initial Jobless Claims Bloomberg Consumer Comfort Fed Chair Yellen Testifies Before Senate Banking Panel CBO release its analysis of President Trump's fiscal year Fed's Evans Speaks on current economic and monetary	Jun Jun Jul Jul Jun Jun Jun Jun Jun Jun Jun F Jun F Jun F May Jun		/ 268.58 14.6/21.89 43 9/14 0.2/1.6 0.2/1.5 / 0/1.8 0.2/2 / 243	17.0 127.8/3.1 3.6 3.4 281.6 15.5/22.1 40.8 8.7/14.8 0.2/1.6 0.2/1.5 0.8/3.9 0.0/2.4 0.3/2.1 -0.1/2.1 248.0	23.45 0.10 2.00 2.00 3.00 4.30 4.30 4.33 4.33 9.30 7.00 7.00 13.30 13.30 13.30 13.30 13.30 14.45	8.45 9.10 11.00 11.00 13.30 13.30 13.33 13.33 16.00 16.00 22.30 22.30 22.30 22.30 23.45 0.00 1.30
Suursday, Z Z Z Z Z Z U H H H H H H K S S S S S S S S S S S S S	Fed's George Speaks in Denver on the Economic Outloo 13 July 2017 Food Prices MoM RICS House Price Balance ANZ Consumer Confidence Index/MoM Consumer Inflation Expectation Tokyo Avg Office Vacancies Trade Balance ENY Exports/Emports Yoy CNY Trade Balance Exports/Imports Yoy Bank of England Credit Conditions & Bank Liabilities Su CPI MoM/Yoy CPI EU Harmonized MoM/Yoy New Housing Price Index MoM/Yoy PPI Final Demand MoM/Yoy PPI Ex Food and Energy MoM/Yoy PPI Ex Food, Energy, Trade MoM/Yoy Initial Jobless Claims Bloomberg Consumer Comfort Fed Chair Yellen Testifies Before Senate Banking Panel CBO release its analysis of President Trump's fiscal year Fed's Evans Speaks on current economic and monetary Fed's Evans Speaks in Cambridge, Mass.	Jun Jul Jul Jul Jun Jun Jun Jun Jun Jun F Jun F May Jun		/ 268.58 14.6/21.89 43 9/14 0.2/1.6 0.2/1.5 / 0/1.8 0.2/2 / 243	17.0 127.8/3.1 3.6 3.4 281.6 15.5/22.1 40.8 8.7/14.8 0.2/1.6 0.2/1.5 0.8/3.9 0.0/2.4 0.3/2.1 -0.1/2.1 248.0 48.6	23.45 0.10 2.00 2.00 3.00 4.30 4.30 4.33 4.33 9.30 7.00 7.00 13.30 13.30 13.30 13.30 14.45 15.00 16.00 16.30	8.45 9.10 11.00 11.00 12.00 13.30 13.33 13.33 18.30 16.00 22.30 22.30 22.30 22.30 22.30 22.30 23.45 0.00 1.00 1.30 1.0
Suursday, Z Z Z Z Z Z J J H H H H H H H K S S S S S S S S S S S S	Fed's George Speaks in Denver on the Economic Outloo 13 July 2017 Food Prices MoM RICS House Price Balance ANZ Consumer Confidence Index/MoM Consumer Inflation Expectation Tokyo Avg Office Vacancies Trade Balance CNY Exports/Emports YoY CNY Trade Balance Exports/Imports YoY Bank of England Credit Conditions & Bank Liabilities Su CPI MoM/YoY CPI EU Harmonized MoM/YoY PNE Housing Price Index MoM/YoY PPI Final Demand MoM/YoY PPI Ex Food and Energy MoM/YoY PPI Ex Food, Energy, Trade MoM/YoY Initial Jobless Claims Bloomberg Consumer Comfort Fed Chair Yellen Testifies Before Senate Banking Panel CBO release its analysis of President Trump's fiscal year Fed's Evans Speaks on current economic and monetary Fed's Brainard Speaks in Cambridge, Mass. Monthly Budget Statement	Jun Jun Jul Jul Jun Jun Jun Jun Jun Jun Jun F Jun F Jun F May Jun		/ 268.58 14.6/21.89 43 9/14 0.2/1.6 0.2/1.5 / 0/1.8 0.2/2 / 243	17.0 127.8/3.1 3.6 3.4 281.6 15.5/22.1 40.8 8.7/14.8 0.2/1.6 0.2/1.5 0.8/3.9 0.0/2.4 0.3/2.1 -0.1/2.1 248.0	23.45 0.10 2.00 2.00 3.00 4.30 4.30 4.33 4.33 9.30 7.00 7.00 13.30 13.30 13.30 13.30 14.45 15.00 16.00	8.45 9.10 11.00 11.00 13.30 13.30 13.33 13.33 16.00 16.00 22.30 22.30 22.30 22.30 23.45 0.00 1.30
Suursday, 2 C J H H H C S S S S S S S S S S S S	Fed's George Speaks in Denver on the Economic Outloo 13 July 2017 Food Prices MoM RICS House Price Balance ANZ Consumer Confidence Index/MoM Consumer Inflation Expectation Tokyo Avg Office Vacancies Trade Balance CNY Exports/Emports Yoy CNY Trade Balance Exports/Imports Yoy Bank of England Credit Conditions & Bank Liabilities Su CPI MoM/YoY CPI EU Harmonized MoM/Yoy New Housing Price Index MoM/Yoy PPI Final Demand MoM/YoY PPI Ex Food and Energy MoM/Yoy PPI Ex Food, Energy, Trade MoM/Yoy Initial Jobless Claims Bloomberg Consumer Comfort Fed Chair Yellen Testifies Before Senate Banking Panel CBO release its analysis of President Trump's fiscal year Fed's Evans Speaks on current economic and monetary Fed's Brainard Speaks in Cambridge, Mass. Monthly Budget Statement July 2017	Jun Jun Jul Jul Jun Jun Jun Jun Jun Jun F Jun F May Jun		/ 268.58 14.6/21.89 43 9/14 0.2/1.6 0.2/1.5 / 0/1.8 0.2/2 / 243	17.0 127.8/3.1 3.6 3.4 281.6 15.5/22.1 40.8 8.7/14.8 0.2/1.6 0.2/1.5 0.8/3.9 0.0/2.4 0.3/2.1 -0.1/2.1 248.0 48.6	23.45 0.10 2.00 2.00 3.00 4.30 4.30 4.33 4.33 9.30 7.00 7.00 13.30 13.30 13.30 13.30 14.45 15.00 16.00 16.30	8.45 9.10 11.00 11.00 12.00 13.30 13.33 13.33 18.30 16.00 16.00 22.30 22.30 22.30 22.30 23.45 0.00 1.30 3.00 4.00
Sunursday, y, y	Fed's George Speaks in Denver on the Economic Outloo 13 July 2017 Food Prices MoM RICS House Price Balance ANZ Consumer Confidence Index/MoM Consumer Inflation Expectation Tokyo Avg Office Vacancies Trade Balance CNY Exports/Emports Yoy CNY Trade Balance Exports/Imports Yoy Bank of England Credit Conditions & Bank Liabilities Su CPI MoM/Yoy CPI EU Harmonized MoM/Yoy New Housing Price Index MoM/Yoy PPI Final Demand MoM/Yoy PPI Ex Food and Energy MoM/Yoy PPI Ex Food, Energy, Trade MoM/Yoy Initial Jobless Claims Bloomberg Consumer Comfort Fed Chair Yellen Testifies Before Senate Banking Panel CBO release its analysis of President Trump's fiscal year Fed's Evans Speaks on current economic and monetary Fed's Brainard Speaks in Cambridge, Mass. Monthly Budget Statement July 2017 BusinessNZ Manufacturing PMI	Jun Jul Jul Jul Jun Jun Jun Jun Jun Jun F Jun F May Jun		/ 268.58 14.6/21.89 43 9/14 0.2/1.6 0.2/1.5 / 0/1.8 0.2/2 / 243 t in Victor, Idaho	17.0 127.8/3.1 3.6 3.4 281.6 15.5/22.1 40.8 8.7/14.8 0.2/1.6 0.2/1.5 0.8/3.9 0.0/2.4 0.3/2.1 -0.1/2.1 248.0 48.6	23.45 0.10 2.00 2.00 3.00 4.30 4.30 4.33 4.33 9.30 7.00 7.00 13.30 13.30 13.30 13.30 14.45 15.00 16.30 19.00	8.45 9.10 11.00 12.00 13.30 13.33 13.33 18.30 16.00 22.30 22.30 22.30 22.30 22.30 22.30 23.45 0.00 1.00 1.30 8.30 4.00 8.30
Sunursday, y, y	Fed's George Speaks in Denver on the Economic Outloo 13 July 2017 Food Prices MoM RICS House Price Balance ANZ Consumer Confidence Index/MoM Consumer Inflation Expectation Tokyo Avg Office Vacancies Trade Balance CNY Exports/Emports YoY Bank of England Credit Conditions & Bank Liabilities Su CPI MoM/YoY CPI EU Harmonized MoM/YoY PNE Hand Demand MoM/YoY PPI Final Demand MoM/YoY PPI Ex Food and Energy MoM/YoY PPI Ex Food, Energy, Trade MoM/YoY Initial Jobless Claims Bloomberg Consumer Comfort Fed Chair Yellen Testifies Before Senate Banking Panel CBO release its analysis of President Trump's fiscal year Fed's Evans Speaks on current economic and monetary Fed's Brainard Speaks in Cambridge, Mass. Monthly Budget Statement July 2017 BusinessNZ Manufacturing PMI Industrial Production MoM/YoY	Jun		/ 268.58 14.6/21.89 43 9/14 0.2/1.6 0.2/1.5 / 0/1.8 0.2/2 / 243	17.0 127.8/3.1 3.6 3.4 281.6 15.5/22.1 40.8 8.7/14.8 0.2/1.6 0.2/1.5 0.8/3.9 0.0/2.4 0.3/2.1 -0.1/2.1 248.0 48.6	23.45 0.10 2.00 2.00 3.00 4.30 4.30 4.33 4.33 9.30 7.00 7.00 13.30 13.30 13.30 13.30 14.45 15.00 16.30 19.00	8.45 9.10 11.00 12.00 13.30 13.30 13.33 13.33 16.00 16.00 22.30 22.30 22.30 22.30 22.30 22.30 23.45 0.00 1.30 3.00 1.3
Junisday, 1,4	Fed's George Speaks in Denver on the Economic Outloo 13 July 2017 Food Prices MoM RICS House Price Balance ANZ Consumer Confidence Index/MoM Consumer Inflation Expectation Tokyo Avg Office Vacancies Trade Balance CNY Exports/Emports Yoy CNY Trade Balance Exports/Imports Yoy Bank of England Credit Conditions & Bank Liabilities Su CPI MoM/YoY CPI EU Harmonized MoM/Yoy New Housing Price Index MoM/Yoy PPI Final Demand MoM/YoY PPI Ex Food and Energy MoM/YoY PPI Ex Food, Energy, Trade MoM/YoY Initial Jobless Claims Bloomberg Consumer Comfort Fed Chair Yellen Testifies Before Senate Banking Panel CBO release its analysis of President Trump's fiscal year Fed's Evans Speaks on current economic and monetary Fed's Brainard Speaks in Cambridge, Mass. Monthly Budget Statement July 2017 BusinessNZ Manufacturing PMI Industrial Production MoM/Yoy Trade Balance SA	Jun Jun Jul Jun Jun Jun Jun Jun Jun Jun F Jun F May Jun		/ 268.58 14.6/21.89 43 9/14 0.2/1.6 0.2/1.5 / 0/1.8 0.2/2 / 243 t in Victor, Idaho -23	17.0 127.8/3.1 3.6 3.4 281.6 15.5/22.1 40.8 8.7/14.8 0.2/1.6 0.2/1.5 0.8/3.9 0.0/2.4 0.3/2.1 -0.1/2.1 248.0 48.6	23.45 0.10 2.00 2.00 3.00 4.30 4.30 4.33 4.33 9.30 7.00 7.00 13.30 13.30 13.30 13.30 14.45 15.00 16.30 19.00	8.45 9.10 11.00 11.00 12.00 13.30 13.33 13.33 18.30 16.00 16.00 22.30 22.30 22.30 22.30 22.30 23.45 0.00 1.30 3.00 4.0
Suursday, 1,4 () () () () () () () () () (Fed's George Speaks in Denver on the Economic Outloo 13 July 2017 Food Prices MoM RICS House Price Balance ANZ Consumer Confidence Index/MoM Consumer Inflation Expectation Tokyo Avg Office Vacancies Trade Balance CNY Exports/Emports Yoy CNY Trade Balance Exports/Imports Yoy Bank of England Credit Conditions & Bank Liabilities Su CPI MoM/Yoy CPI EU Harmonized MoM/Yoy New Housing Price Index MoM/Yoy PPI Final Demand MoM/Yoy PPI Ex Food and Energy MoM/Yoy PPI Ex Food, Energy, Trade MoM/Yoy Initial Jobless Claims Bloomberg Consumer Comfort Fed Chair Yellen Testifies Before Senate Banking Panel CBO release its analysis of President Trump's fiscal year Fed's Evans Speaks on current economic and monetary Fed's Brainard Speaks in Cambridge, Mass. Monthly Budget Statement July 2017 BusinessNZ Manufacturing PMI Industrial Production MoM/Yoy Trade Balance SA CPI MoM/Yoy	Jun Jul Jul Jul Jun Jun Jun Jun Jun Jun F Jun F May Jun		/ 268.58 14.6/21.89 43 9/14 0.2/1.6 0.2/1.5 / 0/1.8 0.2/2 / 243 t in Victor, Idaho -23 / 0.1/1.7	17.0 127.8/3.1 3.6 3.4 281.6 15.5/22.1 40.8 8.7/14.8 0.2/1.6 0.2/1.5 0.8/3.9 0.0/2.4 0.3/2.1 -0.1/2.1 248.0 48.6 -88.4 -88.4 -88.6 -0.1/1.9	23.45 0.10 2.00 2.00 3.00 4.30 4.30 4.33 4.33 9.30 7.00 7.00 13.30 13.30 13.30 13.30 14.45 15.00 16.30 19.00 23.30 5.30 10.00 13.30	8.45 9.10 11.00 11.00 12.00 13.30 13.33 13.33 18.30 16.00 22.30 22.30 22.30 22.30 22.30 22.30 21.30 22.30 22.30 23.45 0.00 1.00 1.30
uursday,	Fed's George Speaks in Denver on the Economic Outloo 13 July 2017 Food Prices MoM RICS House Price Balance ANZ Consumer Confidence Index/MoM Consumer Inflation Expectation Tokyo Avg Office Vacancies Trade Balance CNY Exports/Emports YoY Bank of England Credit Conditions & Bank Liabilities Su CPI MoM/YoY CPI EU Harmonized MoM/YoY PNE Hand Demand MoM/YoY PPI Ex Food and Energy MoM/YoY PPI Ex Food, Energy, Trade MoM/YoY Initial Jobless Claims Bloomberg Consumer Comfort Fed Chair Yellen Testifies Before Senate Banking Panel CBO release its analysis of President Trump's fiscal year Fed's Evans Speaks on current economic and monetary Fed's Brainard Speaks in Cambridge, Mass. Monthly Budget Statement July 2017 BusinessNZ Manufacturing PMI Industrial Production MoM/YoY Trade Balance SA CPI MoM/YoY CPI Ex Food and Energy MoM/YoY	Jun Jun Jul Jun Jun Jun Jun Jun Jun Jun F Jun F May Jun		/ 268.58 14.6/21.89 43 9/14 0.2/1.6 0.2/1.5 / 0/1.8 0.2/2 / 243 t in Victor, Idaho -23 / 0.1/1.7 0.2/1.7	17.0 127.8/3.1 3.6 3.4 281.6 15.5/22.1 40.8 8.7/14.8 0.2/1.6 0.2/1.5 0.8/3.9 0.0/2.4 0.3/2.1 -0.1/2.1 248.0 48.6 -88.4 58.5 -3.3/6.8 19.6 -0.1/1.9 0.1/1.7	23.45 0.10 2.00 2.00 3.00 4.30 4.30 4.33 4.33 9.30 7.00 7.00 13.30 13.30 13.30 13.30 14.45 15.00 16.30 19.00 23.30 5.30 10.00 13.30 13.30	8.45 9.10 11.00 11.00 12.00 13.30 13.33 13.33 16.00 16.00 22.30 22.30 22.30 22.30 22.30 22.30 21.30 22.30
J J dday, 14	Fed's George Speaks in Denver on the Economic Outloo 13 July 2017 Food Prices MoM RICS House Price Balance ANZ Consumer Confidence Index/MoM Consumer Inflation Expectation Tokyo Avg Office Vacancies Trade Balance CNY Exports/Emports YoY CNY Trade Balance Exports/Imports YoY Bank of England Credit Conditions & Bank Liabilities Su CPI MoM/YoY CPI EU Harmonized MoM/YoY New Housing Price Index MoM/YoY PPI Final Demand MoM/YoY PPI Ex Food and Energy MoM/YoY PPI Ex Food, Energy, Trade MoM/YoY Initial Jobless Claims Bloomberg Consumer Comfort Fed Chair Yellen Testifies Before Senate Banking Panel CBO release its analysis of President Trump's fiscal year Fed's Evans Speaks on current economic and monetary Fed's Brainard Speaks in Cambridge, Mass. Monthly Budget Statement July 2017 BusinessNZ Manufacturing PMI Industrial Production MoM/YoY Trade Balance SA CPI MoM/YoY CPI Ex Food and Energy MoM/YoY Retail Sales Advance MoM	Jun Jul Jul Jul Jun Jun Jun Jun Jun Jun F Jun F May Jun		/ 268.58 14.6/21.89 43 9/14 0.2/1.6 0.2/1.5 / 0/1.8 0.2/2 / 243 t in Victor, Idaho -23 / 0.1/1.7 0.2/1.7 0.1	17.0 127.8/3.1 3.6 3.4 281.6 15.5/22.1 40.8 8.7/14.8 0.2/1.6 0.2/1.5 0.8/3.9 0.0/2.4 0.3/2.1 -0.1/2.1 248.0 48.6 -88.4 58.5 -3.3/6.8 19.6 -0.1/1.9 0.1/1.7	23.45 0.10 2.00 2.00 3.00 4.30 4.30 4.33 4.33 9.30 7.00 7.00 13.30 13.30 13.30 14.45 15.00 16.30 19.00 23.30 5.30 10.00 13.30 13.30 13.30 13.30 14.35	8.45 9.10 11.00 11.00 12.00 13.30 13.33 13.33 18.30 16.00 16.00 22.30 22.30 22.30 22.30 22.30 23.45 0.00 1.30 3.00 4.00 4.00 4.00 2.00 1.0
Sunursday, y, y	Fed's George Speaks in Denver on the Economic Outloo 13 July 2017 Food Prices MoM RICS House Price Balance ANZ Consumer Confidence Index/MoM Consumer Inflation Expectation Tokyo Avg Office Vacancies Trade Balance CNY Exports/Emports YoY Bank of England Credit Conditions & Bank Liabilities Su CPI MoM/YoY CPI EU Harmonized MoM/YoY PNE Hand Demand MoM/YoY PPI Ex Food and Energy MoM/YoY PPI Ex Food, Energy, Trade MoM/YoY Initial Jobless Claims Bloomberg Consumer Comfort Fed Chair Yellen Testifies Before Senate Banking Panel CBO release its analysis of President Trump's fiscal year Fed's Evans Speaks on current economic and monetary Fed's Brainard Speaks in Cambridge, Mass. Monthly Budget Statement July 2017 BusinessNZ Manufacturing PMI Industrial Production MoM/YoY Trade Balance SA CPI MoM/YoY CPI Ex Food and Energy MoM/YoY	Jun		/ 268.58 14.6/21.89 43 9/14 0.2/1.6 0.2/1.5 / 0/1.8 0.2/2 / 243 t in Victor, Idaho -23 / 0.1/1.7 0.2/1.7	17.0 127.8/3.1 3.6 3.4 281.6 15.5/22.1 40.8 8.7/14.8 0.2/1.6 0.2/1.5 0.8/3.9 0.0/2.4 0.3/2.1 -0.1/2.1 248.0 48.6 -88.4 58.5 -3.3/6.8 19.6 -0.1/1.9 0.1/1.7	23.45 0.10 2.00 2.00 3.00 4.30 4.30 4.33 4.33 9.30 7.00 7.00 13.30 13.30 13.30 13.30 14.45 15.00 16.30 19.00 23.30 5.30 10.00 13.30 13.30 13.30 13.30 13.30	8.45 9.10 11.00 11.00 12.00 13.30 13.33 13.33 16.00 16.00 22.30 22.30 22.30 22.30 22.30 22.30 21.30 22.30
Sunursday, 1, 1, 1, 1, 1, 1, 1, 1, 1, 1, 1, 1, 1,	Fed's George Speaks in Denver on the Economic Outloo 13 July 2017 Food Prices MoM RICS House Price Balance ANZ Consumer Confidence Index/MoM Consumer Inflation Expectation Tokyo Avg Office Vacancies Trade Balance CNY Exports/Emports YoY CNY Trade Balance Exports/Imports YoY Bank of England Credit Conditions & Bank Liabilities Su CPI MoM/YoY CPI EU Harmonized MoM/YoY New Housing Price Index MoM/YoY PPI Final Demand MoM/YoY PPI Ex Food and Energy MoM/YoY PPI Ex Food, Energy, Trade MoM/YoY Initial Jobless Claims Bloomberg Consumer Comfort Fed Chair Yellen Testifies Before Senate Banking Panel CBO release its analysis of President Trump's fiscal year Fed's Evans Speaks on current economic and monetary Fed's Brainard Speaks in Cambridge, Mass. Monthly Budget Statement July 2017 BusinessNZ Manufacturing PMI Industrial Production MoM/YoY Trade Balance SA CPI MoM/YoY CPI Ex Food and Energy MoM/YoY Retail Sales Advance MoM	Jun Jun Jul Jul Jun Jun Jun Jun Jun Jun F Jun F May Jun		/ 268.58 14.6/21.89 43 9/14 0.2/1.6 0.2/1.5 / 0/1.8 0.2/2 / 243 t in Victor, Idaho -23 / 0.1/1.7 0.2/1.7 0.1	17.0 127.8/3.1 3.6 3.4 281.6 15.5/22.1 40.8 8.7/14.8 0.2/1.6 0.2/1.5 0.8/3.9 0.0/2.4 0.3/2.1 -0.1/2.1 248.0 48.6 -88.4 58.5 -3.3/6.8 19.6 -0.1/1.9 0.1/1.7	23.45 0.10 2.00 2.00 3.00 4.30 4.30 4.33 4.33 9.30 7.00 7.00 13.30 13.30 13.30 13.30 14.45 15.00 16.30 19.00 23.30 5.30 10.00 13.30 13.30 13.30 13.30	8.45 9.10 11.00 11.00 12.00 13.30 13.33 13.33 18.30 16.00 16.00 22.30 22.30 22.30 22.30 22.30 23.45 0.00 1.30 3.00 4.00 4.00 4.00 2.00 1.0
Simulars of the state of the st	Fed's George Speaks in Denver on the Economic Outloo 13 July 2017 Food Prices MoM RICS House Price Balance ANZ Consumer Confidence Index/MoM Consumer Inflation Expectation Tokyo Avg Office Vacancies Trade Balance CNY Exports/Emports YoY Bank of England Credit Conditions & Bank Liabilities Su CPI MoM/YoY CPI EU Harmonized MoM/YoY PNE Harmonized MoM/YoY PPI Ex Food and Energy MoM/YoY PPI Ex Food, Energy, Trade MoM/YoY Initial Jobless Claims Bloomberg Consumer Comfort Fed Chair Yellen Testifies Before Senate Banking Panel CBO release its analysis of President Trump's fiscal year Fed's Evans Speaks on current economic and monetary Fed's Brainard Speaks in Cambridge, Mass. Monthly Budget Statement July 2017 BusinessNZ Manufacturing PMI Industrial Production MoM/YoY CPI Ex Food and Energy MoM/YoY Retail Sales Advance MoM Retail Sales Ex Auto and Gas/Control Group Industrial/Manufacturing Production MoM	Jun Jun Jul Jul Jun Jun Jun Jun Jun Jun F May Jun Jun Jun Jul		/ 268.58 14.6/21.89 43 9/14 0.2/1.6 0.2/1.5 / 0/1.8 0.2/2 / 243 t in Victor, Idaho -23 / 0.1/1.7 0.2/1.7 0.1 0.3/0.3	17.0 127.8/3.1 3.6 3.4 281.6 15.5/22.1 40.8 8.7/14.8 0.2/1.6 0.2/1.5 0.8/3.9 0.0/2.4 0.3/2.1 -0.1/2.1 248.0 48.6 -88.4 -88.4 -88.5 -3.3/6.8 19.6 -0.1/1.9 0.1/1.7 -0.3 0.0/0.0	23.45 0.10 2.00 2.00 3.00 4.30 4.30 4.33 4.33 9.30 7.00 7.00 13.30 13.30 13.30 13.30 14.45 15.00 16.30 19.00 23.30 5.30 10.00 13.30 13.30 13.30 13.30 13.30	8.45 9.10 11.00 11.00 12.00 13.30 13.33 18.33 18.30 16.00 22.30 22.30 22.30 22.30 22.30 23.45 0.00 1.30 3.00 4.00 8.30 14.30 19.00 22.30 22.30 23.45
Sunursday, y, y	Fed's George Speaks in Denver on the Economic Outloo 13 July 2017 Food Prices MoM RICS House Price Balance ANZ Consumer Confidence Index/MoM Consumer Inflation Expectation Tokyo Avg Office Vacancies Trade Balance CNY Exports/Emports YoY CNY Trade Balance Exports/Imports YoY Bank of England Credit Conditions & Bank Liabilities Su CPI MoM/YoY CPI EU Harmonized MoM/YoY PPI EN Food and Energy MoM/YoY PPI Ex Food and Energy MoM/YoY PPI Ex Food, Energy, Trade MoM/YoY Initial Jobless Claims Bloomberg Consumer Comfort Fed Chair Yellen Testifies Before Senate Banking Panel CBO release its analysis of President Trump's fiscal year Fed's Evans Speaks on current economic and monetary Fed's Brainard Speaks in Cambridge, Mass. Monthly Budget Statement July 2017 BusinessNZ Manufacturing PMI Industrial Production MoM/YoY Trade Balance SA CPI MoM/YoY CPI Ex Food and Energy MoM/YoY Retail Sales Ex Auto and Gas/Control Group Industrial/Manufacturing Production MoM Fed's Kaplan Speaks in Mexico City	Jun Jun Jul Jun Jun Jun Jun Jun Jun Jun Jun F May Jun Jun Jul Jul Jul Jul Jul Jul Jul Jun		/ 268.58 14.6/21.89 43 9/14 0.2/1.6 0.2/1.5 / 0/1.8 0.2/2 / 243 t in Victor, Idaho -23 / 0.1/1.7 0.2/1.7 0.1 0.3/0.3 0.3/	17.0 127.8/3.1 3.6 3.4 281.6 15.5/22.1 40.8 8.7/14.8 0.2/1.6 0.2/1.5 0.8/3.9 0.0/2.4 0.3/2.1 -0.1/2.1 248.0 48.6 -88.4 58.5 -3.3/6.8 19.6 -0.1/1.9 0.1/1.7 -0.3 0.0/0.0 0.0/-0.4	23.45 0.10 2.00 2.00 3.00 4.30 4.30 4.33 4.33 9.30 7.00 7.00 13.30 13.30 13.30 14.45 15.00 16.30 19.00 23.30 5.30 10.00 13.30 13.30 13.30 13.30 14.45 15.430	8.45 9.10 11.00 11.00 12.00 13.30 13.33 13.33 18.30 16.00 16.00 22.30 22.30 22.30 22.30 22.30 23.45 0.00 1.30 3.00 4.00 8.30 14.30 19.00 22.30 22.30 23.23 23.23 23.23 23.23 23.23 23.23 23.23 23.30 23
S mursday, Z Z Z Z Z Z Z Z Z Z Z Z Z Z Z Z Z Z Z	Fed's George Speaks in Denver on the Economic Outloo 13 July 2017 Food Prices MoM RICS House Price Balance ANZ Consumer Confidence Index/MoM Consumer Inflation Expectation Tokyo Avg Office Vacancies Trade Balance CNY Exports/Emports YoY CNY Trade Balance Exports/Imports YoY Bank of England Credit Conditions & Bank Liabilities Su CPI MoM/YoY CPI EU Harmonized MoM/YoY New Housing Price Index MoM/YoY PPI Final Demand MoM/YoY PPI Ex Food and Energy MoM/YoY PPI Ex Food, Energy, Trade MoM/YoY Initial Jobless Claims Bloomberg Consumer Comfort Fed Chair Yellen Testifies Before Senate Banking Panel CBO release its analysis of President Trump's fiscal year Fed's Evans Speaks on current economic and monetary Fed's Brainard Speaks in Cambridge, Mass. Monthly Budget Statement July 2017 BusinessNZ Manufacturing PMI Industrial Production MoM/YoY Trade Balance SA CPI MoM/YoY CPI Ex Food and Energy MoM/YoY Retail Sales Advance MoM Retail Sales Ex Auto and Gas/Control Group Industrial/Manufacturing Production MoM Fed's Kaplan Speaks in Mexico City U. of Mich. Sentiment/5-10 Yr Inflation	Jun Jun Jul Jul Jun Jun Jun Jun Jun F Jun F May Jun Jun Jun Jul		/ 268.58 14.6/21.89 43 9/14 0.2/1.6 0.2/1.5 / 0/1.8 0.2/2 / 243 t in Victor, Idaho -23 / 0.1/1.7 0.2/1.7 0.1 0.3/0.3 0.3/ 95/	17.0 127.8/3.1 3.6 3.4 281.6 15.5/22.1 40.8 8.7/14.8 0.2/1.6 0.2/1.5 0.8/3.9 0.0/2.4 0.3/2.1 -0.1/2.1 248.0 48.6 -88.4 58.5 -3.3/6.8 19.6 -0.1/1.9 0.1/1.7 -0.3 0.0/0.0 0.0/-0.4	23.45 0.10 2.00 2.00 3.00 4.30 4.30 4.33 4.33 9.30 7.00 7.00 13.30 13.30 13.30 13.30 14.45 15.00 16.30 19.00 23.30 5.30 10.00 13.30 13.30 13.30 13.30 14.45 15.00	8.45 9.10 11.00 11.00 12.00 13.30 13.33 18.33 18.30 16.00 22.30 23.45 0.00 1.00 4.00
Simulars and Simul	Fed's George Speaks in Denver on the Economic Outloo 13 July 2017 Food Prices MoM RICS House Price Balance ANZ Consumer Confidence Index/MoM Consumer Inflation Expectation Tokyo Avg Office Vacancies Trade Balance CNY Exports/Emports YoY Bank of England Credit Conditions & Bank Liabilities Su CPI MoM/YoY CPI EU Harmonized MoM/YoY PNE Harmonized MoM/YoY PPI Final Demand MoM/YoY PPI Ex Food and Energy MoM/YoY PPI Ex Food, Energy, Trade MoM/YoY Initial Jobless Claims Bloomberg Consumer Comfort Fed Chair Yellen Testifies Before Senate Banking Panel CBO release its analysis of President Trump's fiscal year Fed's Evans Speaks on current economic and monetary Fed's Brainard Speaks in Cambridge, Mass. Monthly Budget Statement July 2017 BusinessNZ Manufacturing PMI Industrial Production MoM/YoY CPI Ex Food and Energy MoM/YoY Retail Sales Advance MoM Retail Sales Ex Auto and Gas/Control Group Industrial/Manufacturing Production MoM Fed's Kaplan Speaks in Mexico City U. of Mich. Sentiment/5-10 Yr Inflation Business Inventories	Jun		/ 268.58 14.6/21.89 43 9/14 0.2/1.6 0.2/1.5 / 0/1.8 0.2/2 / 243 t in Victor, Idaho -23 / 0.1/1.7 0.2/1.7 0.1 0.3/0.3 0.3/ 95/ 0.3	17.0 127.8/3.1 3.6 3.4 281.6 15.5/22.1 40.8 8.7/14.8 0.2/1.6 0.2/1.5 0.8/3.9 0.0/2.4 0.3/2.1 -0.1/2.1 248.0 48.6 -88.4 -88.4 -88.5 -3.3/6.8 19.6 -0.1/1.9 0.1/1.7 -0.3 0.0/0.0 0.0/-0.4	23.45 0.10 2.00 2.00 2.00 3.00 4.30 4.30 4.33 4.33 9.30 7.00 7.00 7.00 13.30 13.30 13.30 13.30 14.45 15.00 16.30 19.00 23.30 5.30 10.00 13.30 13.30 13.30 14.45 15.00 16.50 15.00	8.45 9.10 11.00 12.00 13.30 13.30 13.33 13.33 16.00 16.00 22.30 22.30 22.30 22.30 22.30 23.45 0.00 1.30 3.00 4.00 4.00 22.30 23.30 20.00 20
Linuxday, 12 () () () () () () () () () (Fed's George Speaks in Denver on the Economic Outloo 13 July 2017 Food Prices MoM RICS House Price Balance ANZ Consumer Confidence Index/MoM Consumer Inflation Expectation Tokyo Avg Office Vacancies Trade Balance CNY Exports/Emports YoY CNY Trade Balance Exports/Imports YoY Bank of England Credit Conditions & Bank Liabilities Su CPI MoM/YoY CPI EU Harmonized MoM/YoY PNE Harmonized MoM/YoY PPI Final Demand MoM/YoY PPI Ex Food and Energy MoM/YoY PPI Ex Food, Energy, Trade MoM/YoY Initial Jobless Claims Bloomberg Consumer Comfort Fed Chair Yellen Testifies Before Senate Banking Panel CBO release its analysis of President Trump's fiscal year Fed's Evans Speaks on current economic and monetary Fed's Brainard Speaks in Cambridge, Mass. Monthly Budget Statement July 2017 BusinessNZ Manufacturing PMI Industrial Production MoM/YoY Trade Balance SA CPI MoM/YoY CPI Ex Food and Energy MoM/YoY Retail Sales Ex Auto and Gas/Control Group Industrial Jaha Speaks in Mexico City U. of Mich. Sentiment/5-10 Yr Inflation Business Inventories Baker Hughes US Riq Count/Oil Rigs	Jun Jun Jul Jul Jun Jun Jun Jun Jun F Jun F May Jun Jun Jun Jul		/ 268.58 14.6/21.89 43 9/14 0.2/1.6 0.2/1.5 / 0/1.8 0.2/2 / 243 t in Victor, Idaho -23 / 0.1/1.7 0.2/1.7 0.1 0.3/0.3 0.3/ 95/	17.0 127.8/3.1 3.6 3.4 281.6 15.5/22.1 40.8 8.7/14.8 0.2/1.6 0.2/1.5 0.8/3.9 0.0/2.4 0.3/2.1 -0.1/2.1 248.0 48.6 -88.4 58.5 -3.3/6.8 19.6 -0.1/1.9 0.1/1.7 -0.3 0.0/0.0 0.0/-0.4	23.45 0.10 2.00 2.00 3.00 4.30 4.30 4.33 4.33 9.30 7.00 7.00 13.30 13.30 13.30 13.30 14.45 15.00 16.30 19.00 23.30 5.30 10.00 13.30 13.30 13.30 13.30 14.45 15.00	8.45 9.10 11.00 11.00 12.00 13.30 13.33 18.33 18.30 16.00 22.30 23.45 0.00 1.00 4.00
uursday, 1.	Fed's George Speaks in Denver on the Economic Outloo 13 July 2017 Food Prices MoM RICS House Price Balance ANZ Consumer Confidence Index/MoM Consumer Inflation Expectation Tokyo Avg Office Vacancies Trade Balance CNY Exports/Emports YoY Bank of England Credit Conditions & Bank Liabilities Su CPI MoM/YoY CPI EU Harmonized MoM/YoY PNE Harmonized MoM/YoY PPI Final Demand MoM/YoY PPI Ex Food and Energy MoM/YoY PPI Ex Food, Energy, Trade MoM/YoY Initial Jobless Claims Bloomberg Consumer Comfort Fed Chair Yellen Testifies Before Senate Banking Panel CBO release its analysis of President Trump's fiscal year Fed's Evans Speaks on current economic and monetary Fed's Brainard Speaks in Cambridge, Mass. Monthly Budget Statement July 2017 BusinessNZ Manufacturing PMI Industrial Production MoM/YoY CPI Ex Food and Energy MoM/YoY Retail Sales Advance MoM Retail Sales Ex Auto and Gas/Control Group Industrial/Manufacturing Production MoM Fed's Kaplan Speaks in Mexico City U. of Mich. Sentiment/5-10 Yr Inflation Business Inventories	Jun		/ 268.58 14.6/21.89 43 9/14 0.2/1.6 0.2/1.5 / 0/1.8 0.2/2 / 243 t in Victor, Idaho -23 / 0.1/1.7 0.2/1.7 0.1 0.3/0.3 0.3/ 95/ 0.3 /	17.0 127.8/3.1 3.6 3.4 281.6 15.5/22.1 40.8 8.7/14.8 0.2/1.6 0.2/1.5 0.8/3.9 0.0/2.4 0.3/2.1 -0.1/2.1 248.0 48.6 -88.4 58.5 -3.3/6.8 19.6 -0.1/1.9 0.1/1.7 -0.3 0.0/0.0 0.0/-0.4 95.1/2.5 -0.2 940/756	23.45 0.10 2.00 2.00 2.00 3.00 4.30 4.30 4.33 4.33 9.30 7.00 7.00 7.00 13.30 13.30 13.30 13.30 14.45 15.00 16.30 19.00 23.30 5.30 10.00 13.30 13.30 13.30 14.45 15.00 16.50 15.00	8.45 9.10 11.00 12.00 13.30 13.30 13.33 13.33 16.00 16.00 22.30 22.30 22.30 22.30 22.30 23.45 0.00 1.30 3.00 4.00 4.00 22.30 23.30 20.00 20
Source So	Fed's George Speaks in Denver on the Economic Outloo 13 July 2017 Food Prices MoM RICS House Price Balance ANZ Consumer Confidence Index/MoM Consumer Inflation Expectation Tokyo Avg Office Vacancies Trade Balance CNY Exports/Emports YoY CNY Trade Balance Exports/Imports YoY Bank of England Credit Conditions & Bank Liabilities Su CPI MoM/YoY CPI EU Harmonized MoM/YoY PNE Housing Price Index MoM/YoY PPI Final Demand MoM/YoY PPI Final Demand MoM/YoY PPI Ex Food and Energy MoM/YoY PPI Ex Food, Energy, Trade MoM/YoY Initial Jobless Claims Bloomberg Consumer Comfort Fed Chair Yellen Testifies Before Senate Banking Panel CBO release its analysis of President Trump's fiscal year Fed's Evans Speaks on current economic and monetary Fed's Brainard Speaks in Cambridge, Mass. Monthly Budget Statement July 2017 BusinessNZ Manufacturing PMI Industrial Production MoM/YoY Trade Balance SA CPI MoM/YoY CPI Ex Food and Energy MoM/YoY Retail Sales Advance MoM Retail Sales Ex Auto and Gas/Control Group Industrial/Manufacturing Production MoM Fed's Kaplan Speaks in Mexico City U. of Mich. Sentiment/5-10 Yr Inflation Business Inventories Baker Hughes US Riq Count/Oil Rigs g Central Bank Interest Rate Announcements	Jun		/ 268.58 14.6/21.89 43 9/14 0.2/1.6 0.2/1.5 / 0/1.8 0.2/2 / 243 t in Victor, Idaho -23 / 0.1/1.7 0.2/1.7 0.1 0.3/0.3 0.3/ 95/ 0.3	17.0 127.8/3.1 3.6 3.4 281.6 15.5/22.1 40.8 8.7/14.8 0.2/1.6 0.2/1.5 0.8/3.9 0.0/2.4 0.3/2.1 -0.1/2.1 248.0 48.6 -88.4 -88.4 -88.5 -3.3/6.8 19.6 -0.1/1.9 0.1/1.7 -0.3 0.0/0.0 0.0/-0.4	23.45 0.10 2.00 2.00 2.00 3.00 4.30 4.30 4.33 4.33 9.30 7.00 7.00 7.00 13.30 13.30 13.30 13.30 14.45 15.00 16.30 19.00 23.30 5.30 10.00 13.30 13.30 13.30 14.45 15.00 16.50 15.00	8.45 9.10 11.00 12.00 13.30 13.30 13.33 13.33 16.00 16.00 22.30 22.30 22.30 22.30 22.30 23.45 0.00 1.30 3.00 4.00 4.00 22.30 23.30 20.00 20
Source of the control	Fed's George Speaks in Denver on the Economic Outloo 13 July 2017 Food Prices MoM RICS House Price Balance ANZ Consumer Confidence Index/MoM Consumer Inflation Expectation Tokyo Avg Office Vacancies Trade Balance CNY Exports/Emports Yoy CNY Trade Balance Exports/Imports Yoy Bank of England Credit Conditions & Bank Liabilities Su CPI MoM/Yoy CPI EU Harmonized MoM/Yoy New Housing Price Index MoM/Yoy PPI Final Demand MoM/Yoy PPI Ex Food and Energy MoM/Yoy PPI Ex Food, Energy, Trade MoM/Yoy Initial Jobless Claims Bloomberg Consumer Comfort Fed Chair Yellen Testifies Before Senate Banking Panel CBO release its analysis of President Trump's fiscal year Fed's Evans Speaks on current economic and monetary Fed's Brainard Speaks in Cambridge, Mass. Monthly Budget Statement July 2017 BusinessNZ Manufacturing PMI Industrial Production MoM/Yoy Trade Balance SA CPI MoM/Yoy CPI Ex Food and Energy MoM/Yoy Retail Sales Advance MoM Retail Sales Ex Auto and Gas/Control Group Industrial/Manufacturing Production MoM Fed's Kaplan Speaks in Mexico City U. of Mich. Sentiment/5-10 Yr Inflation Business Inventories Baker Hughes US Riq Count/Oil Rigs g Central Bank Interest Rate Announcements oc	Jun Jun Jun Jun Jun Jun Jun Jun Jun F May Jun Jun Jul Jul Jul Jul Jul Jul Jul Jun Jun Jul Jun	y Mountain Summi	/ 268.58 14.6/21.89 43 9/14 0.2/1.6 0.2/1.5 / 0/1.8 0.2/2 / 243 t in Victor, Idaho -23 / 0.1/1.7 0.2/1.7 0.1 0.3/0.3 0.3/ 95/ 0.3 /	17.0 127.8/3.1 3.6 3.4 281.6 15.5/22.1 40.8 8.7/14.8 0.2/1.6 0.2/1.5 0.8/3.9 0.0/2.4 0.3/2.1 -0.1/2.1 248.0 48.6 -88.4 58.5 -3.3/6.8 19.6 -0.1/1.9 0.1/1.7 -0.3 0.0/0.0 0.0/-0.4 95.1/2.5 -0.2 940/756	23.45 0.10 2.00 2.00 2.00 3.00 4.30 4.30 4.33 4.33 9.30 7.00 7.00 7.00 13.30 13.30 13.30 13.30 14.45 15.00 16.30 19.00 23.30 5.30 10.00 13.30 13.30 13.30 14.45 15.00 16.50 15.00	8.45 9.10 11.00 12.00 13.30 13.30 13.33 13.33 16.00 16.00 22.30 22.30 22.30 22.30 22.30 23.45 0.00 1.30 3.00 4.00 4.00 22.30 23.30 20.00 20
Sinursday, Zinursday,	Fed's George Speaks in Denver on the Economic Outloo 13 July 2017 Food Prices MoM RICS House Price Balance ANZ Consumer Confidence Index/MoM Consumer Inflation Expectation Tokyo Avg Office Vacancies Trade Balance CNY Exports/Emports YoY Bank of England Credit Conditions & Bank Liabilities Su CPI MoM/YoY CPI EU Harmonized MoM/YoY PNE Harmonized MoM/YoY PPI Ex Food and Energy MoM/YoY PPI Ex Food, Energy, Trade MoM/YoY Initial Jobless Claims Bloomberg Consumer Comfort Fed Chair Yellen Testifies Before Senate Banking Panel CBO release its analysis of President Trump's fiscal year Fed's Evans Speaks on current economic and monetary Fed's Brainard Speaks in Cambridge, Mass. Monthly Budget Statement July 2017 BusinessNZ Manufacturing PMI Industrial Production MoM/YoY CPI Ex Food and Energy MoM/YoY Retail Sales Advance MoM Retail Sales Ex Auto and Gas/Control Group Industrial/Manufacturing Production MoM Fed's Kaplan Speaks in Mexico City U. of Mich. Sentiment/5-10 Yr Inflation Business Inventories Baker Hughes US Riq Count/Oil Riqs g Central Bank Interest Rate Announcements occ	Jun	y Mountain Summi 0.75% -0.1%	/ 268.58 14.6/21.89 43 9/14 0.2/1.6 0.2/1.5 / 0/1.8 0.2/2 / 243 t in Victor, Idaho -23 / 0.1/1.7 0.2/1.7 0.1 0.3/0.3 0.3/ 95/ 0.3 / 0.75% -0.1%	17.0 127.8/3.1 3.6 3.4 281.6 15.5/22.1 40.8 8.7/14.8 0.2/1.6 0.2/1.5 0.8/3.9 0.0/2.4 0.3/2.1 -0.1/2.1 248.0 48.6 -88.4 -88.4 -88.5 -3.3/6.8 19.6 -0.1/1.9 0.1/1.7 -0.3 0.0/0.0 0.0/-0.4 95.1/2.5 -0.2 940/756	23.45 0.10 2.00 2.00 2.00 3.00 4.30 4.30 4.33 4.33 9.30 7.00 7.00 7.00 13.30 13.30 13.30 13.30 14.45 15.00 16.30 19.00 23.30 5.30 10.00 13.30 13.30 13.30 14.45 15.00 16.50 15.00	8.45 9.10 11.00 12.00 13.30 13.30 13.33 13.33 16.00 16.00 22.30 22.30 22.30 22.30 22.30 23.45 0.00 1.30 3.00 4.00 4.00 22.30 23.30 20.00 20
Sometries of the state of the s	Fed's George Speaks in Denver on the Economic Outloo 13 July 2017 Food Prices MoM RICS House Price Balance ANZ Consumer Confidence Index/MoM Consumer Inflation Expectation Tokyo Avg Office Vacancies Trade Balance CNY Exports/Emports YoY CNY Trade Balance Exports/Imports YoY Bank of England Credit Conditions & Bank Liabilities Su CPI MoM/YoY CPI EU Harmonized MoM/YoY PNE Har Food, Energy MoM/YoY PPI Final Demand MoM/YoY PPI Ex Food and Energy MoM/YoY PPI Ex Food, Energy, Trade MoM/YoY Initial Jobless Claims Bloomberg Consumer Comfort Fed Chair Yellen Testifies Before Senate Banking Panel CBO release its analysis of President Trump's fiscal year Fed's Evans Speaks on current economic and monetary Fed's Brainard Speaks in Cambridge, Mass. Monthly Budget Statement July 2017 BusinessNZ Manufacturing PMI Industrial Production MoM/YoY Trade Balance SA CPI MoM/YoY CPI Ex Food and Energy MoM/YoY Retail Sales Ex Auto and Gas/Control Group Industrial/Manufacturing Production MoM Fed's Kaplan Speaks in Mexico City U. of Mich. Sentiment/5-10 Yr Inflation Business Inventories Baker Hughes US Riq Count/Oil Rigs g Central Bank Interest Rate Announcements oc	Jun	y Mountain Summi	/ 268.58 14.6/21.89 43 3 9/14 0.2/1.6 0.2/1.5 / 0/1.8 0.2/2 / 243 t in Victor, Idaho -23 / 0.1/1.7 0.2/1.7 0.1 0.3/0.3 0.3/ 95/ 0.3 /	17.0 127.8/3.1 3.6 3.4 281.6 15.5/22.1 40.8 8.7/14.8 0.2/1.6 0.2/1.5 0.8/3.9 0.0/2.4 0.3/2.1 -0.1/2.1 248.0 48.6 -88.4 -88.4 -88.4 -88.5 -3.3/6.8 19.6 -0.1/1.9 0.1/1.7 -0.3 0.0/0.0 0.0/-0.4 95.1/2.5 -0.2 940/756	23.45 0.10 2.00 2.00 2.00 3.00 4.30 4.30 4.33 4.33 9.30 7.00 7.00 7.00 13.30 13.30 13.30 13.30 14.45 15.00 16.30 19.00 23.30 5.30 10.00 13.30 13.30 13.30 14.45 15.00 16.50 15.00	8.45 9.10 11.00 12.00 13.30 13.30 13.33 13.33 16.00 16.00 22.30 22.30 22.30 22.30 22.30 23.45 0.00 1.30 3.00 4.00 4.00 22.30 23.30 20.00 20
Sunursday, 12 Z Z Z Z Z Z Z Z Z Z Z Z Z Z Z Z Z Z	Fed's George Speaks in Denver on the Economic Outloo 13 July 2017 Food Prices MoM RICS House Price Balance ANZ Consumer Confidence Index/MoM Consumer Inflation Expectation Tokyo Avg Office Vacancies Trade Balance CNY Exports/Emports Yoy CNY Trade Balance Exports/Imports Yoy Bank of England Credit Conditions & Bank Liabilities Su CPI MoM/Yoy CPI EU Harmonized MoM/Yoy New Housing Price Index MoM/Yoy PPI Final Demand MoM/Yoy PPI Ex Food and Energy MoM/Yoy PPI Ex Food, Energy, Trade MoM/Yoy Initial Jobless Claims Bloomberg Consumer Comfort Fed Chair Yellen Testifies Before Senate Banking Panel CBO release its analysis of President Trump's fiscal year Fed's Evans Speaks on current economic and monetary Fed's Brainard Speaks in Cambridge, Mass. Monthly Budget Statement July 2017 BusinessNZ Manufacturing PMI Industrial Production MoM/Yoy Trade Balance SA CPI MoM/Yoy CPI Ex Food and Energy MoM/Yoy Retail Sales Advance MoM Retail Sales Ex Auto and Gas/Control Group Industrial/Manufacturing Production MoM Fed's Kaplan Speaks in Mexico City U. of Mich. Sentiment/5-10 Yr Inflation Business Inventories Baker Hughes US Riq Count/Oil Rigs g Central Bank Interest Rate Announcements oc	Jun	o.75% -0.1% -0.4%	/ 268.58 14.6/21.89 43 3 9/14 0.2/1.6 0.2/1.5 / 0/1.8 0.2/2 / 243 t in Victor, Idaho -23 / 0.1/1.7 0.2/1.7 0.1 0.3/0.3 0.3/ 95/ 0.3 / 0.75% -0.1% -0.4%	17.0 127.8/3.1 3.6 3.4 281.6 15.5/22.1 40.8 8.7/14.8 0.2/1.6 0.2/1.5 0.8/3.9 0.0/2.4 0.3/2.1 -0.1/2.1 248.0 48.6 -88.4 -88.4 58.5 -3.3/6.8 19.6 -0.1/1.9 0.1/1.7 -0.3 0.0/0.0 0.0/-0.4 95.1/2.5 -0.2 940/756 -0.1% -0.4% 1.00-1.25%	23.45 0.10 2.00 2.00 2.00 3.00 4.30 4.30 4.33 4.33 9.30 7.00 7.00 7.00 13.30 13.30 13.30 13.30 14.45 15.00 16.30 19.00 23.30 5.30 10.00 13.30 13.30 13.30 14.45 15.00 16.50 15.00	8.45 9.10 11.00 12.00 13.30 13.30 13.33 13.33 16.00 16.00 22.30 22.30 22.30 22.30 22.30 23.45 0.00 1.30 3.00 4.00 4.00 22.30 23.30 20.00 20
uursday, 12	Fed's George Speaks in Denver on the Economic Outloo 13 July 2017 Food Prices MoM RICS House Price Balance ANZ Consumer Confidence Index/MoM Consumer Inflation Expectation Tokyo Avg Office Vacancies Trade Balance CNY Exports/Emports Yoy CNY Trade Balance Exports/Imports Yoy Bank of England Credit Conditions & Bank Liabilities Su CPI MoM/Yoy CPI EU Harmonized MoM/Yoy New Housing Price Index MoM/Yoy PPI Final Demand MoM/Yoy PPI Ex Food and Energy MoM/Yoy PPI Ex Food, Energy, Trade MoM/Yoy Initial Jobless Claims Bloomberg Consumer Comfort Fed Chair Yellen Testifies Before Senate Banking Panel CBO release its analysis of President Trump's fiscal year Fed's Evans Speaks on current economic and monetary Fed's Brainard Speaks in Cambridge, Mass. Monthly Budget Statement July 2017 BusinessNZ Manufacturing PMI Industrial Production MoM/Yoy Trade Balance SA CPI MoM/Yoy CPI Ex Food and Energy MoM/Yoy Retail Sales Advance MoM Retail Sales Ex Auto and Gas/Control Group Industrial/Manufacturing Production MoM Fed's Kaplan Speaks in Mexico City U. of Mich. Sentiment/5-10 Yr Inflation Business Inventories Baker Hughes US Riq Count/Oil Rigs g Central Bank Interest Rate Announcements oc	Jun	y Mountain Summi 0.75% -0.1%	/ 268.58 14.6/21.89 43 9/14 0.2/1.6 0.2/1.5 / 0/1.8 0.2/2 / 243 t in Victor, Idaho -23 / 0.1/1.7 0.2/1.7 0.1 0.3/0.3 0.3/ 95/ 0.3 / 0.75% -0.1%	17.0 127.8/3.1 3.6 3.4 281.6 15.5/22.1 40.8 8.7/14.8 0.2/1.6 0.2/1.5 0.8/3.9 0.0/2.4 0.3/2.1 -0.1/2.1 248.0 48.6 -88.4 -88.4 -88.4 -88.5 -3.3/6.8 19.6 -0.1/1.9 0.1/1.7 -0.3 0.0/0.0 0.0/-0.4 95.1/2.5 -0.2 940/756	23.45 0.10 2.00 2.00 2.00 3.00 4.30 4.30 4.33 4.33 9.30 7.00 7.00 7.00 13.30 13.30 13.30 13.30 14.45 15.00 16.30 19.00 23.30 5.30 10.00 13.30 13.30 13.30 14.45 15.00 16.50 15.00	8.45 9.10 11.00 12.00 13.30 13.30 13.33 13.33 16.00 16.00 22.30 22.30 22.30 22.30 22.30 23.45 0.00 1.30 3.00 4.00 4.00 22.30 23.30 20.00 20

Markets Today 10 July 2017

CONTACT DETAILS

Authors

David de Garis Director, Economics +61 3 8641 3045 david.degaris@nab.com.au

Ray Attrill Global Co-Head of FX Strategy +61 2 9237 1848 ray.attrill@nab.com.au

Rodrigo Catril **Currency Strategist** +61 2 9293 7109 rodrigo.h.catril@nab.com.au

Tapas Strickland **Economist** +61 2 9237 1980 tapas.strickland@nab.com.au

Markets Research

Peter Jolly Global Head of Research +61 2 9237 1406 peter.jolly@nab.com.au

Group Economics

Alan Oster **Chief Economist** +61 3 8634 2927 alan_oster@national.com.au

Important Notice

This document has been prepared by National Australia Bank Limited ABN 12 004 044 937 AFSL 230686 ("NAB"). Any advice contained in this document has been prepared without taking into account your objectives, financial situation or needs. Before acting on any advice in this document, NAB recommends that you consider whether the advice is appropriate for your circumstances. NAB recommends that you obtain and consider the relevant Product Disclosure Statement or other disclosure document, before making any decision about a product including whether to acquire or to continue to hold it.

Please click here to view our disclaimer and terms of use.