MARKETS TODAY

While my risk position gently weeps



Good morning

There are plenty of news stories about the muted reaction from markets to the latest escalation on the Korean peninsula. The AUD dipped ever so briefly at the open yesterday but even that modest move was shortlived and rather slight in magnitude. How indeed to price catastrophe? It's certainly not as if the risk has gone away. As Phil Dobbie, our host on The Morning Call podcast mentioned this morning, the potential consequences are abhorrent. It just doesn't bear thinking about. (If you don't get link to listen to *The Morning Call* and would like to, email me.)

The war of strong words over events in North Korea continues. There are calls for the UN Security Council to invoke yet more sanctions, a process that has been going on since 2006 when North Korea detonated its first nuclear device. The US Administration is floating the idea of the US not dealing with any country that deals with North Korea. German Chancellor Merkel and President Trump in a call overnight condemned the test noting it was a "new and unacceptable escalation by the North Korean regime". US UN Ambassador Haley told the UN Security Council "enough is enough" and that North Korea is "begging for war". US Defence Secretary Mattis spoke of a "massive military response" if needed. South Korea is warning that the North is preparing to launch more missiles. China has warned North Korea against launching another missile but regards the Trump Administration threat of tougher trade sanctions as "unacceptable". The Chinese UN Ambassador is calling for a peaceful resolution. As they say, the situation remains fluid.

And yet "risk off" sentiment has hardly become evident. Moves back to "safe haven/risk off" currencies, the Japanese yen and the Swiss Franc, have been very much at the margin, the AUD suffering very little to no collateral damage. Dr Copper, one of the best barometers of actual and prospective momentum in the global economy, is higher again overnight, by 1.20%, continuing on its run higher with other base metals, though Ally gave back some ground overnight. The Korean KOSPI opened 2% lower yesterday, closing down 1.2%. For those that like history, the Dow fell less than 1% in the week the Cuban missile crisis was at its most tense but then rallied after.

US energy markets look to be moving toward normality. Seven Gulf refineries (accounting for 8% of US capacity) are beginning to reboot and come back on line. Gasoline futures are now beginning to steady and WTI is somewhat higher.

There's been little to no data of note overnight, with only the EC Sentix Investor Confidence survey for September and the UK PMI Construction index for August. The Investor Survey rose while the UK index dipped, but at 51.1 is the lowest for a year, if still in

growth territory. With US markets closed for the Labor Day holiday, European equities were lower, following yesterday's APAC lead. Bond yields inched lower, Germany's 10y by 1.3bps and the French yield by 0.5bps.

Coming up

First up this morning there's a smattering of indicators: NZ Q2 Building Work Done, a quarterly pre-GDP partial, the AU AiG PSI Services index, weekly AU Consumer Confidence, the Nikkei PMI Services/ Composite indexes for Japan and NZ's ANZ Commodity Price Index. But there'll likely be greater interest in the 11.30 AU Balance of Payments and Government spending estimates that'll play into another re-think of likely GDP out tomorrow. NAB's pick is net exports as a zero net contributor to growth, but government spending growing 0.5%, providing some support to growth.

Then the market will be in RBA mode with the post-Board statement at 2.30 (no change is priced), with the market interested in any material changes in the Bank's reading of the economy and outlook. Specifically, their latest thinking on Q2 growth after recent partials (any update of Q2 1¾% year ended growth from the August SoMP?; probably not), an improving labour market, improving business conditions, the consumer and housing risks. They dialled up their anxiety a touch last month over household leverage, noting that housing credit continued growing faster than incomes.

The AUD/USD is virtually unchanged from when the RBA last met, 0.80 their technical assumption in their August SoMP forecast.

This week's US trading gets underway tonight. The US Congress resumes with the after effects of Harvey, the debt ceiling, tax policy and the Budget all to address, some more urgently than others, and North Korea. There are two Fed speakers tonight, Fed Governor Lael Brainard, a very thoughtful observer of the economy. When she last spoke on economy and monetary policy she noted that the Fed's long-run miss of its inflation goal undermines the rate hike case. One could imagine that recent data has only solidified that view. Minneapolis Fed President Neel Kashkari is also speaking. He's a voter on the FOMC this year and generally batting back against calls for haste on hiking rates further.

There's another GDT dairy auction again tonight, our BNZ colleagues expecting a small fall in world currency terms.

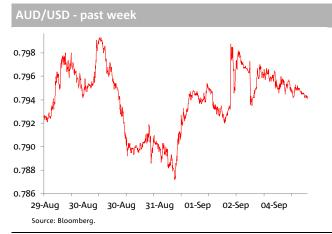
Overnight

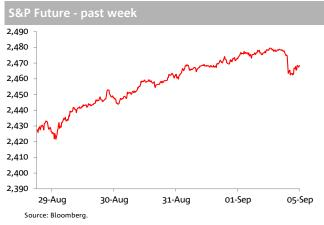
US markets were closed for Labor Day; European equities eased. In commodities, Brent crude oil -0.78% to \$52.34, gold+0.7% to \$1,336, iron ore -1.3% to \$77.86, steam coal +1.1% to \$96.90, met. coal +0.0% to \$207.00. AUD is at 0.7945 and the range since yesterday 5pm Sydney time is 0.7935 to 0.7973.

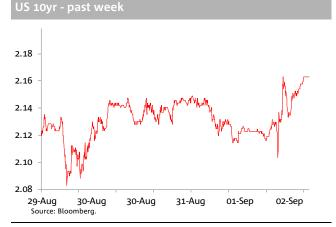
1

Markets Today 5 September 2017

Markets









Coffee

			oreign	Exchang				
				ve 24hr es (**)		o	ther FX	(
	Last	% chge	Low	High			Last	% chge
AUD	0.7945	-0.4	0.7935	0.7973	НК	D ;	7.8250	0.0
NZD	0.7162	0.1	0.7140	0.7183	CN	Υ (5.5309	-0.4
EUR	1.1896	0.3	1.1852	1.1922	SG	D :	1.3574	0.0
GBP	1.2923	-0.2	1.2913	1.2966	IDF	₹ :	13,339	0.2
JPY	109.71	-0.5	109.23	109.93	TH	В	33.16	0.0
CAD	1.2415	0.2	1.2376	1.2429	KR	W	1,133	0.9
AUD/EUR	0.6678	-0.7	0.6670	0.6711	TW	/D	30.05	0.0
AUD/JPY	87.16	-0.8	86.78	87.58	PH	Р	51.19	0.1
AUD/GBP	0.6144	-0.1	0.6124	0.6157	CH	F	0.96	-0.7
AUD/NZD	1.1092	-0.4	1.1076	1.1132	SEI	(7.96	-0.4
AUD/CNH	5.1931	-0.7	5.1854	5.2329				

			Inte	rest Rate	?S			
Indicative Swap Rates				Bend	Benchmark 10 Year Bonds			
	Cash	3mth	2Yr	10Yr		Last	chge	Sprd
USD	1.25	1.32	1.54	2.08	USD 10	2.17	4.87	
AUD	1.50	1.74	1.96	2.80	AUD 10	2.62	-3.60	0.46
NZD	1.75	1.96	2.16	3.10	NZD 10	2.83	-3.80	0.66
EUR	0.00	-0.33	-0.20	0.79	CAD 10	1.91	0.00	-0.25
GBP	0.25	0.28	0.55	1.15	EUR 10	0.37	-1.30	-1.80
JPY	-0.06	-0.03	0.01	0.20	GBP 10	1.06	0.00	-1.11
CAD	0.75	1.34	1.69	2.21	JPY 10	-0.01	-0.80	-2.17

Major Indices					
	Last	% day	% y/y		
Dow	21,988	0.00	18.9		
S&P 500	2,477	0.00	13.6		
Nasdaq	6,435	0.00	22.6		
VIX	10.13	0.00	-15.4		
FTSE	7,411	-0.4	7.5		
DAX	12,102	-0.3	13.3		
CAC 40	5,104	-0.4	12.4		
Nikkei	19,508	-0.9	14.5		
Shanghai	3,380	0.4	10.0		
Hang Seng	27,740	-0.8	17.3		
ASX 200	5,702	-0.4	5.0		

	Last	Chge*
Australia	Last	crige
3 mth bill	98.24	1.00
3 Yr bond	97.8	0.00
10 Yr bond	97.37	3.50
3/10 sprd	0.43	-3.50
SPI	5690.0	11.0

	Commo	dities*
	Look	0/ 4
•	Last	% day
Oil (Brent)	52.34	-0.8
Oil (WTI)	47.37	0.2
Oil (Tapis)	52.65	3.4
Gold	1335.60	0.7
CRB	180.95	0.0
GS Metals	372.1	0.0
Aluminium	2104.0	-0.8
Copper	6891.3	1.2
Nickel	12201.5	1.8
Zinc	3206.5	0.6
Ch. steel	4081.0	2.2
Iron ore	77.9	-1.3
St. Coal	96.9	1.1
Met.coal	207.0	0.0
Wheat Chic.	460.0	0.0
Sugar	13.8	0.0
Cotton	72.6	0.0

Prob. of 25bps hike/cut at next meeting						
	bps	%				
RBA	-0.2	-1.0%				
FED	-1	-2.8%				

0.0

129.1

Please note the high/low FX rates are only an indication. Please refer to your National Dealer for confirmation.

* All near futures contracts, except CRB. GS Metals is Goldman Sachs industrial metals index. Metals prices are CME. Emissions: ICE Dec contracts, Euros

** These are indicative ranges over the past 24 hours; please confirm rates with your NAB dealer
Last is around 6:30am Sydney

Source: Bloomberg

Markets Today 5 September 2017

CALENDAR

uesday,	Economic Indicator	Period	Forecast	Consensus	Actual Previous	GMT	AEST
7	5 September 2017 Volume of All Buildings SA QoQ	20		1.6	. o c	23.45	8.45
Z U	Commonwealth Bank Australia PMI Services/Composite	2Q Aug		1.6	-3.5 57.0/56.7	23.45 0.00	8.45 9.00
U K		Aug		1	57.0/56.7		
J	BRC Sales Like-For-Like YoY	Aug			0.9	0.10	9.10
	AiG Perf of Services Index	Aug			56.4	0.30	9.30
J	ANZ Roy Morgan Weekly Consumer Confidence Index	Sep 3		,	113.5	0.30	9.30
<u>.</u>	Nikkei Japan PMI Services/Composite	Aug		/	52.0/51.8	1.30	10.30
	ANZ Commodity Price	Aug	9.0/0.0	9/0	-0.8	2.00	11.00
	BoP Current Account Balance/Net exports growth contrib		-8.0/0.0	-8/0	-3.0/-0.7	2.30	11.30
J	Government Spending QoQ	2Q	0.5	,	-1.0 54.5/54.0	2.30	11.30
1	Caixin China PMI Services/Composite	Aug	4.5	1.5	51.5/51.9	2.45	11.45
J E	RBA Cash Rate Target	Sep 5	1.5	1.5	1.5	5.30	14.30
-	Markit Germany Services/Composite PMI Markit Eurozone Services/Composite PMI	Aug F		53.4/55.7	53.4/55.7	8.55 9.00	17.55 18.00
		Aug F		54.9/55.8	54.9/55.8		
K -	Markit/CIPS UK Services/Composite PMI	Aug		53.5/54	53.8/54.1	9.30	18.30
	Retail Sales MoM/YoY	Jul		-0.3/2.5	0.5/3.1	10.00	19.00
	GDP SA QoQ/YoY	2Q F		0.6/2.2	0.6/2.2	10.00	19.00
J	RBA Governor Lowe's Remarks at Board Dinner					10.10	19.10
S	Fed's Brainard Speaks to The Economic Club of New York					13.00	22.00
J	RBA Governor Lowe's Remarks at Board Dinner	to d		2.2/	20/24	45.00	0.00
S	Factory Orders/Core Capital GoodsOrders	Jul		-3.3/	3.0/0.4	15.00	0.00
S	Fed's Kashkari Holds Townhall Event in Minneapolis					18.10	3.10
Z	World Dairy Auction, GDT weighted price index				-0.4	Early am NZT	
	ay, 6 September 2017					22.00	0.00
Z	ANZ Job Advertisements MoM	Aug			-1.0	23.00	8.00
S	Fed's Kaplan Speaks in Dallas	t.d		L		0.00	9.00
١	Labor Cash/Real Earnings YoY	Jul	- 61 - 6	0.5/0	-0.4/-0.8	1.00	10.00
U	GDP SA QoQ/YoY	2Q	0.6/1.6	0.8/1.8	0.3/1.7	2.30	11.30
U	RBA's Heath Gives Speech in Tasmania					3.30	12.30
E	Factory Orders MoM/YoY	Jul		0.2/5.8	1.0/5.1	7.00	16.00
Α	Labor Productivity QoQ	2Q			1.4	13.30	22.30
Α	Int'l Merchandise Trade	Jul		-3.3	-3.6	13.30	22.30
IS	Trade Balance	Jul		-44.6	-43.6	13.30	22.30
S	Markit US Services PMI	Aug F		56.9	56.9	14.45	23.45
Α	Bank of Canada Rate Decision	Sep 6		0.75	0.8	15.00	0.00
IS	ISM Non-Manf. Composite	Aug		55.5	53.9	15.00	0.00
S	U.S. Federal Reserve Releases Beige Book	_				19.00	4.00
hursday,	, 7 September 2017						
U	AiG Perf of Construction Index	Aug			60.5	0.30	9.30
U	Retail Sales MoM	Jul	0.1	0.2	0.3	2.30	11.30
U	Trade Balance	Jul	1500	1000	856.0	2.30	11.30
V	Tokyo Avg Office Vacancies	Aug	3		3.2	3.00	12.00
N	Leading Index CI	Jul P		105.1	105.9	6.00	15.00
E	Industrial Production SA MoM/YoY	Jul		0.6/4.6	-1.1/2.4	7.00	16.00
IK	Halifax House Prices MoM/3m YoY	Aug		0.2/2.1	0.4/2.1	8.30	17.30
:H	Foreign Reserves	Aug		,	3080.7	9.25	18.25
C	ECB Main Refinancing/Deposit Facility Rate	Sep 7		0/-0.4	0.0/-0.4	12.45	21.45
c	ECB Marginal Lending Facility/Asset Purchase Target	Sep 7		0.25/60	0.3/60.0	12.45	21.45
:A	Building Permits MoM	Jul		-1	2.5	13.30	22.30
IS	Initial Jobless Claims	Sep 2		242	236.0	13.30	22.30
IS	Nonfarm Productivity/Unit Labour costs	2Q F			0.9/0.6	13.30	22.30
IS				1.2/0.35			
	Bloomberg Consumer Comfort	Sep 3			53.3 60.0	14.45	23.45 0.00
A	Ivey Purchasing Managers Index SA	Aug			00.0	15.00	
IS	Fed's Mester Speaks on Economic Outlook and Monetary	Policy				17.15	2.15
	September 2017	20				22.45	0.45
IZ	Mfg Activity Volume QoQ	2Q			-0.3	23.45	8.45
IS	Fed's Dudley Speaks on U.S. Economic Outlook, Monetar	Policy				0.00	9.00
IS	Fed's George Speaks on the Economic Outlook	-0.5		_ ,	i	1.15	10.15
N	GDP SA QoQ/Annualised QoQ	2Q F	. 6	0.7/3	1.0/4.0	0.50	9.50
	Home Loans/Investment Lending MoM	Jul	1.8	1/	0.5/1.6	2.30	11.30
	Trade Balance CNY	Aug		,	321.2	3.00	12.00
:H							
H H	Exports/Imports YoY CNY	Aug		/	11.2/14.7	3.00	12.00
Н Н Н	Trade Balance	Aug		48.6	46.7	3.45	12.45
:H :H :H :H	Trade Balance ExportsImports YoY			/ 48.6 5.1/10		3.45 3.45	12.45 12.45
:H :H :H :U	Trade Balance ExportsImports YoY RBA's Debelle Participates in Panel in Sydney	Aug Aug			46.7 7.2/11.0	3.45 3.45 4.00	12.45 12.45 13.00
H H H H LU N	Trade Balance ExportsImports YoY RBA's Debelle Participates in Panel in Sydney Machine Tool Orders YoY	Aug Aug Aug P		5.1/10	46.7 7.2/11.0 28.0	3.45 3.45 4.00 7.00	12.45 12.45 13.00 16.00
H H H U N	Trade Balance ExportsImports YoY RBA's Debelle Participates in Panel in Sydney Machine Tool Orders YoY Current Account Balance	Aug Aug Aug P Jul			46.7 7.2/11.0 28.0 23.6	3.45 3.45 4.00 7.00 7.00	12.45 12.45 13.00 16.00 16.00
H H H H I I I I I I I I I I I I I I I I	Trade Balance ExportsImports YOY RBA'S Debelle Participates in Panel in Sydney Machine Tool Orders YOY Current Account Balance Labor Costs SA QoQ/YOY	Aug Aug P Jul 2Q		5.1/10 20.5 /	46.7 7.2/11.0 28.0 23.6 0.5/2.5	3.45 3.45 4.00 7.00 7.00 7.00	12.45 12.45 13.00 16.00 16.00
H H H U N E E E	Trade Balance ExportsImports YoY RBA's Debelle Participates in Panel in Sydney Machine Tool Orders YoY Current Account Balance Labor Costs SA QoQ/YoY Industrial Production MoM/YoY	Aug Aug Aug P Jul 2Q Jul		20.5 / 0.2/0.3	46.7 7.2/11.0 28.0 23.6 0.5/2.5 0.5/0.3	3.45 3.45 4.00 7.00 7.00 7.00 9.30	12.45 12.45 13.00 16.00 16.00 16.00 18.30
H H H IH IU N SE SE SIK	Trade Balance ExportsImports YoY RBA's Debelle Participates in Panel in Sydney Machine Tool Orders YoY Current Account Balance Labor Costs SA QoQ/YoY Industrial Production MoM/YoY Trade Balance	Aug Aug P Jul 2Q		5.1/10 20.5 /	46.7 7.2/11.0 28.0 23.6 0.5/2.5 0.5/0.3 -4564.0	3.45 3.45 4.00 7.00 7.00 7.00	12.45 12.45 13.00 16.00 16.00 16.00 18.30 18.30
H H H U N E E E E K K	Trade Balance ExportsImports YoY RBA's Debelle Participates in Panel in Sydney Machine Tool Orders YoY Current Account Balance Labor Costs SA QoQ/YoY Industrial Production MoM/YoY	Aug Aug Aug P Jul 2Q Jul		20.5 / 0.2/0.3	46.7 7.2/11.0 28.0 23.6 0.5/2.5 0.5/0.3	3.45 3.45 4.00 7.00 7.00 7.00 9.30	12.45 12.45 13.00 16.00 16.00 16.00 18.30
H H H U N E E E E K K	Trade Balance ExportsImports YoY RBA's Debelle Participates in Panel in Sydney Machine Tool Orders YoY Current Account Balance Labor Costs SA QoQ/YoY Industrial Production MoM/YoY Trade Balance	Aug Aug P Jul 2Q Jul Jul		20.5 / 0.2/0.3	46.7 7.2/11.0 28.0 23.6 0.5/2.5 0.5/0.3 -4564.0	3.45 3.45 4.00 7.00 7.00 7.00 9.30 9.30	12.45 12.45 13.00 16.00 16.00 16.00 18.30 18.30
H H H U N E E E E I K I K I I I I I I I I I I I I	Trade Balance ExportsImports YoY RBA's Debelle Participates in Panel in Sydney Machine Tool Orders YoY Current Account Balance Labor Costs SA QoQ/YoY Industrial Production MoM/YoY Trade Balance BoE/TNS Inflation Next 12 Mths	Aug Aug P Jul 2Q Jul Jul		5.1/10 20.5 / 0.2/0.3 -3250	46.7 7.2/11.0 28.0 23.6 0.5/2.5 0.5/0.3 -4564.0	3.45 3.45 4.00 7.00 7.00 7.00 9.30 9.30 9.30	12.45 12.45 13.00 16.00 16.00 16.00 18.30 18.30 18.30
H H H U V E E E K K K K U K	Trade Balance ExportsImports YoY RBA's Debelle Participates in Panel in Sydney Machine Tool Orders YoY Current Account Balance Labor Costs SA QoQ/YoY Industrial Production MoM/YoY Trade Balance BoE/TNS Inflation Next 12 Mths RBA Governor Lowe Gives Speech in Sydney	Aug P Jul 2Q Jul Jul Aug		20.5 / 0.2/0.3	46.7 7.2/11.0 28.0 23.6 0.5/2.5 0.5/0.3 -4564.0 2.8	3.45 3.45 4.00 7.00 7.00 9.30 9.30 9.30 9.30	12.45 12.45 13.00 16.00 16.00 16.00 18.30 18.30 18.30 19.30
H H H U N E E E K K K K K U I K	Trade Balance ExportsImports YoY RBA's Debelle Participates in Panel in Sydney Machine Tool Orders YoY Current Account Balance Labor Costs SA QoQ/YoY Industrial Production MoM/YoY Trade Balance BoE/TNS Inflation Next 12 Mths RBA Governor Lowe Gives Speech in Sydney NIESR GDP Estimate	Aug P Jul 2Q Jul Jul Aug Aug Aug Aug		5.1/10 20.5 / 0.2/0.3 -3250	46.7 7.2/11.0 28.0 23.6 0.5/2.5 0.5/0.3 -4564.0 2.8	3.45 3.45 4.00 7.00 7.00 7.00 9.30 9.30 9.30 10.30 13.00	12.45 12.45 13.00 16.00 16.00 16.00 18.30 18.30 19.30 22.00
H H H H U N E E E K K K K K K U U K K K S I I I I I I I I I I I I I I I I	Trade Balance ExportsImports YOY RBA'S Debelle Participates in Panel in Sydney Machine Tool Orders YOY Current Account Balance Labor Costs SA QoQ/YOY Industrial Production MoM/YOY Trade Balance BoE/TNS Inflation Next 12 Mths RBA Governor Lowe Gives Speech in Sydney NIESR GDP Estimate Net Change in Employment/Unemployment Rate	Aug P Jul 2Q Jul Jul Aug Aug Aug Aug		5.1/10 20.5 / 0.2/0.3 -3250	46.7 7.2/11.0 28.0 23.6 0.5/2.5 0.5/0.3 -4564.0 2.8	3.45 3.45 4.00 7.00 7.00 7.00 9.30 9.30 9.30 10.30 13.00	12.45 12.45 13.00 16.00 16.00 18.30 18.30 18.30 19.30 22.00
H H H H H U V E E E E K K K K K K K K K K K K K K K	Trade Balance ExportsImports YoY RBA's Debelle Participates in Panel in Sydney Machine Tool Orders YoY Current Account Balance Labor Costs SA QoQ/YoY Industrial Production MoM/YoY Trade Balance BoE/TNS Inflation Next 12 Mths RBA Governor Lowe Gives Speech in Sydney NIESR GDP Estimate Net Change in Employment/Unemployment Rate Fed's Harker Speaks on Consumer Finance in Philadelphia	Aug P Jul 2Q Jul Jul Aug Aug Aug Aug		5.1/10 20.5 / 0.2/0.3 -3250	46.7 7.2/11.0 28.0 23.6 0.5/2.5 0.5/0.3 -4564.0 2.8 0.2	3.45 3.45 4.00 7.00 7.00 9.30 9.30 9.30 10.30 13.00 13.45	12.45 12.45 13.00 16.00 16.00 18.30 18.30 18.30 19.30 22.00
H H H H U N N N N N N N N N N N N N N N	Trade Balance ExportsImports YoY RBA's Debelle Participates in Panel in Sydney Machine Tool Orders YoY Current Account Balance Labor Costs SA QoQ/YoY Industrial Production MoM/YoY Trade Balance BoE/TNS Inflation Next 12 Mths RBA Governor Lowe Gives Speech in Sydney NIESR GDP Estimate Net Change in Employment/Unemployment Rate Fed's Harker Speaks on Consumer Finance in Philadelphic Foreign Direct Investment YoY CNY	Aug P Jul 2Q Jul Jul Aug Aug Aug Jul F		5.1/10 20.5 / 0.2/0.3 -3250 15/6.3	46.7 7.2/11.0 28.0 23.6 0.5/2.5 0.5/0.3 -4564.0 2.8 0.2 10.9/6.3	3.45 3.45 4.00 7.00 7.00 9.30 9.30 9.30 10.30 13.00 13.45 8-18 Sep release 15.00	12.45 12.45 13.00 16.00 16.00 16.00 18.30 18.30 18.30 19.30 22.00 22.45
H H H H U V E E E K K K K U K A S S S S S S S S S S S S S S S S S S	Trade Balance ExportsImports YoY RBA's Debelle Participates in Panel in Sydney Machine Tool Orders YoY Current Account Balance Labor Costs SA QoQ/YoY Industrial Production MoM/YoY Trade Balance BoE/TNS Inflation Next 12 Mths RBA Governor Lowe Gives Speech in Sydney NIESR GDP Estimate Net Change in Employment/Unemployment Rate Fed's Harker Speaks on Consumer Finance in Philadelphia Foreign Direct Investment YoY CNY Wholesale Inventories/Trade Sales MoM Baker Hughes U.S. Rig Count	Aug P Jul 2Q Jul Jul Jul Aug Aug Aug Jul		20.5 / 0.2/0.3 -3250 15/6.3	46.7 7.2/11.0 28.0 23.6 0.5/2.5 0.5/0.3 -4564.0 2.8 0.2 10.9/6.3 2.3 0.4/0.7 943.0	3.45 3.45 4.00 7.00 7.00 9.30 9.30 9.30 10.30 13.00 13.45 8-18 Sep release 15.00 18.00	12.45 12.45 13.00 16.00 16.00 16.00 18.30 18.30 19.30 22.00 22.30 22.45
H H H H H U N I E I E I K I K K U K A A I I S S I S I S S I S S I S S I S S S I S S S I S S S I S S S I S S S I S S S I S S S I S S S I S S S I S S I S S I S S I S S I S S I S S I S I S S I S S I S I S S I S I S I S S I S	Trade Balance ExportsImports YoY RBA's Debelle Participates in Panel in Sydney Machine Tool Orders YoY Current Account Balance Labor Costs SA QoQ/YoY Industrial Production MoM/YoY Trade Balance BoE/TNS Inflation Next 12 Mths RBA Governor Lowe Gives Speech in Sydney NIESR GDP Estimate Net Change in Employment/Unemployment Rate Fed's Harker Speaks on Consumer Finance in Philadelphis Foreign Direct Investment YoY CNY Wholesale Inventories/Trade Sales MoM Baker Hughes U.S. Rig Count Consumer Credit	Aug P Jul 2Q Jul Jul Aug Aug Aug Jul F		5.1/10 20.5 / 0.2/0.3 -3250 15/6.3	46.7 7.2/11.0 28.0 23.6 0.5/2.5 0.5/0.3 -4564.0 2.8 0.2 10.9/6.3	3.45 3.45 4.00 7.00 7.00 9.30 9.30 9.30 10.30 13.00 13.45 8-18 Sep release 15.00	12.45 12.45 13.00 16.00 16.00 16.00 18.30 18.30 18.30 19.30 22.00 22.45
H H H U N E E E K K K U I S S H S S S aturday,	Trade Balance ExportsImports YOY RBA'S Debelle Participates in Panel in Sydney Machine Tool Orders YOY Current Account Balance Labor Costs SA QoQ/YOY Industrial Production MoM/YOY Trade Balance BoE/TNS Inflation Next 12 Mths RBA Governor Lowe Gives Speech in Sydney NIESR GDP Estimate Net Change in Employment/Unemployment Rate Fed's Harker Speaks on Consumer Finance in Philadelphis Foreign Direct Investment YOY CNY Wholesale Inventories/Trade Sales MoM Baker Hughes U.S. Rig Count Consumer Credit 9 September 2017	Aug P Jul 2Q Jul Jul Aug Aug Aug Jul F Sep 8 Jul		20.5 / 0.2/0.3 -3250 15/6.3 0.4/	46.7 7.2/11.0 28.0 23.6 0.5/2.5 0.5/0.3 -4564.0 2.8 0.2 10.9/6.3 2.3 0.4/0.7 943.0 12.4	3.45 3.45 4.00 7.00 7.00 9.30 9.30 9.30 10.30 13.00 13.45 8-18 Sep release 15.00 18.00 20.00	12.45 12.45 13.00 16.00 16.00 16.00 18.30 18.30 19.30 22.00 22.30 22.45
H H H H I U N E E E K K K K U K A S S S S S S S S S S S S S S S S S S	Trade Balance ExportsImports YoY RBA's Debelle Participates in Panel in Sydney Machine Tool Orders YoY Current Account Balance Labor Costs SA QoQ/YoY Industrial Production MoM/YoY Trade Balance BoE/TNS Inflation Next 12 Mths RBA Governor Lowe Gives Speech in Sydney NIESR GDP Estimate Net Change in Employment/Unemployment Rate Fed's Harker Speaks on Consumer Finance in Philadelphia Foreign Direct Investment YoY CNY Wholesale Inventories/Trade Sales MoM Baker Hughes U.S. Rig Count Consumer Credit 9 September 2017 CPI YOY	Aug P Jul 2Q Jul Jul Jul Aug Aug Aug Jul		20.5 / 0.2/0.3 -3250 15/6.3	46.7 7.2/11.0 28.0 23.6 0.5/2.5 0.5/0.3 -4564.0 2.8 0.2 10.9/6.3 2.3 0.4/0.7 943.0	3.45 3.45 4.00 7.00 7.00 9.30 9.30 9.30 10.30 13.00 13.45 8-18 Sep release 15.00 18.00	12.45 12.45 13.00 16.00 16.00 16.00 18.30 18.30 19.30 22.00 22.30 22.45
H H H H U N E E K K K K U K A S S H S S aturday, H unday, 1	Trade Balance ExportsImports YoY RBA's Debelle Participates in Panel in Sydney Machine Tool Orders YoY Current Account Balance Labor Costs SA QoQ/YoY Industrial Production MoM/YoY Trade Balance BoE/TNS Inflation Next 12 Mths RBA Governor Lowe Gives Speech in Sydney NIESR GDP Estimate Net Change in Employment/Unemployment Rate Fed's Harker Speaks on Consumer Finance in Philadelphis Foreign Direct Investment YoY CNY Wholesale Inventories/Trade Sales MoM Baker Hughes U.S. Rig Count Consumer Credit 9 September 2017 CPI YOY 10 September 2017	Aug P Jul 22Q Jul Jul Aug Aug Aug Aug Aug Jul F Sep 8 Jul Aug		20.5 / 0.2/0.3 -3250 15/6.3 0.4/ 15	46.7 7.2/11.0 28.0 23.6 0.5/2.5 0.5/0.3 -4564.0 2.8 0.2 10.9/6.3 2.3 0.4/0.7 943.0 12.4	3.45 3.45 4.00 7.00 7.00 9.30 9.30 9.30 10.30 13.00 13.30 13.45 8-18 Sep release 15.00 18.00 20.00	12.45 12.45 13.00 16.00 16.00 16.00 18.30 18.30 19.30 22.00 22.30 22.45
H H H H U N E E K K K K U K A S S H S S S aturday, H unday, 1 H	Trade Balance ExportsImports YOY RBA'S Debelle Participates in Panel in Sydney Machine Tool Orders YOY Current Account Balance Labor Costs SA QoQ/YOY Industrial Production MoM/YOY Trade Balance BoE/TNS Inflation Next 12 Mths RBA Governor Lowe Gives Speech in Sydney NIESR GDP Estimate Net Change in Employment/Unemployment Rate Fed's Harker Speaks on Consumer Finance in Philadelphis Foreign Direct Investment YoY CNY Wholesale Inventories/Trade Sales MoM Baker Hughes U.S. Rig Count Consumer Credit 9 September 2017 CPI YOY 10 September 2017 New Yuan Loans/Aggregate Financing CNY	Aug P Jul 2Q Jul Jul Aug Aug Aug Jul F Sep 8 Jul		20.5 / 0.2/0.3 -3250 15/6.3 0.4/	46.7 7.2/11.0 28.0 23.6 0.5/2.5 0.5/0.3 -4564.0 2.8 0.2 10.9/6.3 2.3 0.4/0.7 943.0 12.4	3.45 3.45 4.00 7.00 7.00 9.30 9.30 9.30 10.30 13.00 13.45 8-18 Sep release 15.00 18.00 20.00	12.45 12.45 13.00 16.00 16.00 16.00 18.30 18.30 19.30 22.00 22.30 22.45
H H H H U N E E K K K K U K A S S H S S S aturday, H unday, 1 H	Trade Balance ExportsImports YoY RBA's Debelle Participates in Panel in Sydney Machine Tool Orders YoY Current Account Balance Labor Costs SA QoQ/YoY Industrial Production MoM/YoY Trade Balance BoE/TNS Inflation Next 12 Mths RBA Governor Lowe Gives Speech in Sydney NIESR GDP Estimate Net Change in Employment/Unemployment Rate Fed's Harker Speaks on Consumer Finance in Philadelphis Foreign Direct Investment YoY CNY Wholesale Inventories/Trade Sales MoM Baker Hughes U.S. Rig Count Consumer Credit 9 September 2017 CPI YOY 10 September 2017	Aug P Jul 22Q Jul Jul Aug Aug Aug Aug Aug Jul F Sep 8 Jul Aug		20.5 / 0.2/0.3 -3250 15/6.3 0.4/ 15	46.7 7.2/11.0 28.0 23.6 0.5/2.5 0.5/0.3 -4564.0 2.8 0.2 10.9/6.3 2.3 0.4/0.7 943.0 12.4	3.45 3.45 4.00 7.00 7.00 9.30 9.30 9.30 10.30 13.00 13.30 13.45 8-18 Sep release 15.00 18.00 20.00	12.45 12.45 13.00 16.00 16.00 16.00 18.30 18.30 19.30 22.00 22.30 22.45
HHHHHHHHHHHHHHHHHHHHHHHHHHHHHHHHHHHHHH	Trade Balance ExportsImports YOY RBA's Debelle Participates in Panel in Sydney Machine Tool Orders YOY Current Account Balance Labor Costs SA QoQ/YOY Industrial Production MoM/YOY Trade Balance BoE/TNS Inflation Next 12 Mths RBA Governor Lowe Gives Speech in Sydney NIESR GDP Estimate Net Change in Employment/Unemployment Rate Fed's Harker Speaks on Consumer Finance in Philadelphis Foreign Direct Investment YOY CNY Wholesale Inventories/Trade Sales MoM Baker Hughes U.S. Rig Count Consumer Credit 9 September 2017 CPI YOY O September 2017 New Yuan Loans/Aggregate Financing CNY or Central Bank Interest Rate Announcements	Aug P Jul 22Q Jul Jul Aug Aug Aug Aug Aug Jul F Sep 8 Jul Aug	1.50%	20.5 / 0.2/0.3 -3250 15/6.3 0.4/ 15	46.7 7.2/11.0 28.0 23.6 0.5/2.5 0.5/0.3 -4564.0 2.8 0.2 10.9/6.3 2.3 0.4/0.7 943.0 12.4	3.45 3.45 4.00 7.00 7.00 9.30 9.30 9.30 10.30 13.00 13.30 13.45 8-18 Sep release 15.00 18.00 20.00	12.45 12.45 13.00 16.00 16.00 16.00 18.30 18.30 19.30 22.00 22.30 22.45
HHHHHHHHHHHHHHHHHHHHHHHHHHHHHHHHHHHHHH	Trade Balance ExportsImports YOY RBA's Debelle Participates in Panel in Sydney Machine Tool Orders YOY Current Account Balance Labor Costs SA QoQ/YoY Industrial Production MoM/YoY Trade Balance BoE/TNS Inflation Next 12 Mths RBA Governor Lowe Gives Speech in Sydney NIESR GDP Estimate Net Change in Employment/Unemployment Rate Fed's Harker Speaks on Consumer Finance in Philadelphis Foreign Direct Investment YoY CNY Wholesale Inventories/Trade Sales MoM Baker Hughes U.S. Rig Count Consumer Credit 9 September 2017 CPI YOY IO September 2017 New Yuan Loans/Aggregate Financing CNY IN Gent Consumer CNA IN CONSUMER IN	Aug P Jul 2Q Jul Jul Jul Aug	1.50%	20.5 / 0.2/0.3 -3250 15/6.3 0.4/ 15 1.6/5.4	46.7 7.2/11.0 28.0 23.6 0.5/2.5 0.5/0.3 -4564.0 2.8 0.2 10.9/6.3 2.3 0.4/0.7 943.0 12.4 1.4/5.5	3.45 3.45 4.00 7.00 7.00 9.30 9.30 9.30 10.30 13.00 13.30 13.45 8-18 Sep release 15.00 18.00 20.00	12.45 12.45 13.00 16.00 16.00 16.00 18.30 18.30 19.30 22.00 22.30 22.45
H unday, 1 H Upcomin ustralia, Canada, B	Trade Balance ExportsImports YoY RBA's Debelle Participates in Panel in Sydney Machine Tool Orders YoY Current Account Balance Labor Costs SA QoQ/YoY Industrial Production MoM/YoY Trade Balance BoE/TNS Inflation Next 12 Mths RBA Governor Lowe Gives Speech in Sydney NIESR GDP Estimate Net Change in Employment/Unemployment Rate Fed's Harker Speaks on Consumer Finance in Philadelphis Foreign Direct Investment YoY CNY Wholesale Inventories/Trade Sales MoM Baker Hughes U.S. Rig Count Consumer Credit 9 September 2017 CPI YOY TO September 2017 New Yuan Loans/Aggregate Financing CNY Ing Central Bank Interest Rate Announcements RBA	Aug P Jul 2 2Q Jul Jul Aug		20.5 / 0.2/0.3 -3250 15/6.3 0.4/ 15 1.6/5.4 950/	46.7 7.2/11.0 28.0 23.6 0.5/2.5 0.5/0.3 -4564.0 2.8 0.2 10.9/6.3 2.3 0.4/0.7 943.0 12.4 1.4/5.5 825.5/1220.0	3.45 3.45 4.00 7.00 7.00 9.30 9.30 9.30 10.30 13.00 13.30 13.45 8-18 Sep release 15.00 18.00 20.00	12.45 12.45 13.00 16.00 16.00 16.00 18.30 18.30 19.30 22.00 22.30 22.45
CH HHHHHHHHHHHHHHHHHHHHHHHHHHHHHHHHHHH	Trade Balance ExportsImports YoY RBA's Debelle Participates in Panel in Sydney Machine Tool Orders YoY Current Account Balance Labor Costs SA QoQ/YoY Industrial Production MoM/YoY Trade Balance BoE/TNS Inflation Next 12 Mths RBA Governor Lowe Gives Speech in Sydney NIESR GDP Estimate Net Change in Employment/Unemployment Rate Fed's Harker Speaks on Consumer Finance in Philadelphis Foreign Direct Investment YoY CNY Wholesale Inventories/Trade Sales MoM Baker Hughes U.S. Rig Count Consumer Credit 9 September 2017 CPI YOY TO September 2017 New Yuan Loans/Aggregate Financing CNY Ing Central Bank Interest Rate Announcements RBA	Aug Aug P Jul 2Q Jul Jul Jul Aug	1.50% -0.4%	20.5 / 0.2/0.3 -3250 15/6.3 0.4/ 15 1.6/5.4	46.7 7.2/11.0 28.0 23.6 0.5/2.5 0.5/0.3 -4564.0 2.8 0.2 10.9/6.3 2.3 0.4/0.7 943.0 12.4 1.4/5.5 825.5/1220.0	3.45 3.45 4.00 7.00 7.00 9.30 9.30 9.30 10.30 13.00 13.30 13.45 8-18 Sep release 15.00 18.00 20.00	12.45 12.45 13.00 16.00 16.00 16.00 18.30 18.30 19.30 22.00 22.30 22.45
HHHHHHHHHHHHHHHHHHHHHHHHHHHHHHHHHHHHHH	Trade Balance ExportsImports YOY RBA's Debelle Participates in Panel in Sydney Machine Tool Orders YOY Current Account Balance Labor Costs SA QoQ/YoY Industrial Production MoM/YoY Trade Balance BoE/TNS Inflation Next 12 Mths RBA Governor Lowe Gives Speech in Sydney NIESR GDP Estimate Net Change in Employment/Unemployment Rate Fed's Harker Speaks on Consumer Finance in Philadelphis Foreign Direct Investment YoY CNY Wholesale Inventories/Trade Sales MoM Baker Hughes U.S. Rig Count Consumer Credit 9 September 2017 CPI YOY 10 September 2017 New Yuan Loans/Aggregate Financing CNY 19 G Central Bank Interest Rate Announcements RBA 100C CB	Aug P Jul 22Q Jul Jul Aug	-0.4%	20.5 / 0.2/0.3 -3250 15/6.3 0.4/ 15 1.6/5.4 950/ 1.50%	46.7 7.2/11.0 28.0 23.6 0.5/2.5 0.5/0.3 -4564.0 2.8 0.2 10.9/6.3 2.3 0.4/0.7 943.0 12.4 1.4/5.5 825.5/1220.0 1.50% 0.75% -0.4% 0.25%	3.45 3.45 4.00 7.00 7.00 9.30 9.30 9.30 10.30 13.00 13.30 13.45 8-18 Sep release 15.00 18.00 20.00	12.45 12.45 13.00 16.00 16.00 16.00 18.30 18.30 19.30 22.00 22.30 22.45
H H H H U U N E E E K K K K K K K K K K K K K K A S S S S S	Trade Balance ExportsImports YoY RBA's Debelle Participates in Panel in Sydney Machine Tool Orders YoY Current Account Balance Labor Costs SA QoQ/YoY Industrial Production MoM/YoY Trade Balance BoE/TNS Inflation Next 12 Mths RBA Governor Lowe Gives Speech in Sydney NIESR GDP Estimate Net Change in Employment/Unemployment Rate Fed's Harker Speaks on Consumer Finance in Philadelphis Foreign Direct Investment YoY CNY Wholesale Inventories/Trade Sales MoM Baker Hughes U.S. Rig Count Consumer Credit 9 September 2017 CPI YoY 10 September 2017 New Yuan Loans/Aggregate Financing CNY 10 Central Bank Interest Rate Announcements RBA BOC CB	Aug Aug P Jul 2Q Jul Jul Jul Aug		20.5 / 0.2/0.3 -3250 15/6.3 0.4/ 15 1.6/5.4 950/	46.7 7.2/11.0 28.0 23.6 0.5/2.5 0.5/0.3 -4564.0 2.8 0.2 10.9/6.3 2.3 0.4/0.7 943.0 12.4 1.4/5.5 825.5/1220.0	3.45 3.45 4.00 7.00 7.00 9.30 9.30 9.30 10.30 13.00 13.30 13.45 8-18 Sep release 15.00 18.00 20.00	12.45 12.45 13.00 16.00 16.00 16.00 18.30 18.30 19.30 22.00 22.30 22.45

Markets Today 5 September 2017

CONTACT DETAILS

Authors

David de Garis Director, Economics +61 3 8641 3045 david.degaris@nab.com.au

Ray Attrill Global Co-Head of FX Strategy +61 2 9237 1848 ray.attrill@nab.com.au

Rodrigo Catril **Currency Strategist** +61 2 9293 7109 rodrigo.h.catril@nab.com.au

Tapas Strickland **Economist** +61 2 9237 1980 tapas.strickland@nab.com.au

Markets Research

Peter Jolly Global Head of Research +61 2 9237 1406 peter.jolly@nab.com.au

Group Economics

Alan Oster **Chief Economist** +61 3 8634 2927 alan_oster@national.com.au

Important Notice

This document has been prepared by National Australia Bank Limited ABN 12 004 044 937 AFSL 230686 ("NAB"). Any advice contained in this document has been prepared without taking into account your objectives, financial situation or needs. Before acting on any advice in this document, NAB recommends that you consider whether the advice is appropriate for your circumstances. NAB recommends that you obtain and consider the relevant Product Disclosure Statement or other disclosure document, before making any decision about a product including whether to acquire or to continue to hold it.

Please click here to view our disclaimer and terms of use.