MARKETS TODAY

Idon't care, I love it



Good morning

I don't care, I love it was the electro pop song of 2012. So it was with the market reaction to the ECB meeting overnight with the Euro higher (+0.9% to 1.2023) and German Bund yields lower (-4.0bps to 0.31%). Those moves came despite an explicit nod by the ECB that they would likely announce a taper of the Asset Purchase Program at the upcoming October meeting and some concern over the recent strength in the Euro. It seems the lack of detail and indecision over tapering dominated, while moves in Bunds helped drive down US Treasury yields to their lowest since November (10-years down 6.6bps to 2.04%).

First up the ECB meeting. As largely foreshadowed by anonymous sources last week, the ECB did not announce a tapering of its €60bn a month Asset Purchase Program that runs until December or beyond if necessary. Instead Draghi noted that the ECB had only held "very preliminary" discussions with an announcement not likely until the 26 October meeting: "we'll announce when we are ready...we think we have much of what we need in October". While Draghi noted that many factors were discussed, the lack of explicit detail and perhaps indecision over the timing and scale of tapering has supported a rally in bonds.

The ECB also noted some concern over the currency, noting that "recent volatility in the exchange rate represents a source of uncertainty" with implications for the medium-term outlook for price stability. The recent euro appreciation also saw the staff's projections of inflation revised down by 0.1% point with 2018 at 1.2% and 2019 at 1.5%. There was some hint of an override in the impact of the higher euro, with it being offset by an improved growth outlook — and the 2017 GDP growth outlook was indeed revised up to 2.2% from 1.9%. Although some fanfare was made of the ECB using a higher Euro assumption of 1.18, it was merely a technical methodology that uses the two week average of the exchange rate to the 14 August.

In the FX space the Euro surged on the news, initially up some 1.1% before settling up 0.9% at 1.2023. Other European currencies were also dragged higher with the Norwegian Krone +0.9% and Swedish Krona +0.8%. The USD in contrast was weaker across the board, with the DXY down 0.6% and at 91.58 is now the lowest we have seen since January 2015. The Yen remains bid (+0.7%) with likely safe haven demand alongside concerns around North Korea. The Aussie (+0.6%) and the Kiwi (+0.4%) were mainly bystanders overnight.

Bond yields were led lower by moves in German Bunds. US Treasury yields fell 6.6bps to 2.04%. Yesterday's resignation of Fed vice-chair Fischer and the pushing out of the debt ceiling showdown to mid-December are also likely weighing – reducing the chances of a December

rate hike. Nevertheless one Fed official remains committed with non-voter Mester noting: "In my view, if economic conditions evolve as anticipated, I believe further removal of accommodation via gradual increases in the fed funds rate will be needed" and that the Fed shouldn't wait until inflation hits 2% before hiking again.

There was little in the way of significant data. Although US Jobless Claims surged to 298k (245k expected), the 62k increase was likely entirely due to Hurrcaine Harvey with jobless claims up 52k in Texas. A further rise is likely in coming weeks. As we go to print Hurricane Irma is forecast to hit Florida on Sunday. Insurance stocks have been sold ahead of the event with the S&P500 Insurance sub-index down 1.9% against an unchanged broader market (S&P500 0.0%; Euro Stoxx 50 +0.4%).

Finally, the Swedish Riksbank also meet overnight and while there was no change to either rates or their own asset purchase program, the growth outlook was revised higher. Nevertheless, the Riksbank governor noted it would be risky to move ahead of other central banks so it seems we are basically waiting on the ECB to move before we see a change in policy in Sweden. According to current forecasts the Riksbank expects to raise rates in the middle of 2018 (unchanged from last meeting).

Coming up

It's quiet in Australia with only Housing Finance Approvals low on the radar (11.30am AEST). The market looks for a 1.0% m/m increase in the number of owner-occupier loan approval; NAB is similar at 1.8% m/m. There are also two RBA speeches which are unlikely to impact on markets too much with Deputy Governor Debelle speaking on 'Interest Rate Benchmarks' (1.00pm AEST) and Governor Lowe at the Bank of China Sydney Branch Anniversary (6.30pm AEST).

US Fed speakers will dominate the morning session with Dudley (voter; 9.00am AEST) and George (non-voter; 10.15am). Dudley is the one to watch given he is seen to be very close to the centre of the FOMC.

Next up and most important is the Chinese trade data released anytime today. Markets look for a slightly slower y/y pace of growth with imports at 10.0% y/y (from 11.0% y/y previously) and exports at 6.0% y/y (from 7.2% previously). The headline trade balance is expected to be in surplus at \$48.5bn, marginally higher than the \$46.7bn in July. Japan also has the final reading for Q2 GDP along with the July Trade Balance (9.50am AEST). The market looks for a downwardly revised Q2 GDP print of 0.7% q/q from the 1.0% q/q previously indicated

Canadian employment data (10.30pm AEST) will garner more attention than usual given the Bank of Canada's hawkish tilt. The market looks for 15k jobs in August and an unchanged unemployment rate at 6.3%. Any data outperformance will likely play into the view of the Bank

Markets Today 8 September 2017

of Canada hiking rates again – markets fully price another hike by January 2017.

Other pieces of data worth noting include the UK Trade Balance and Industrial Production.

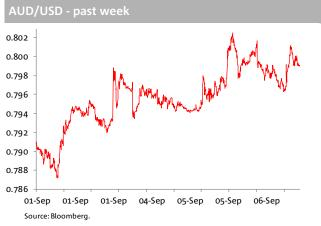
Finally, North Korea is expected to launch an ICBM on Saturday to help celebrate their country's founding. This is likely to add a bid to safe haven currencies into the weekend.

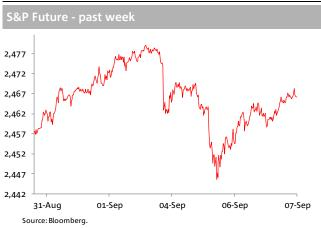
Overnight

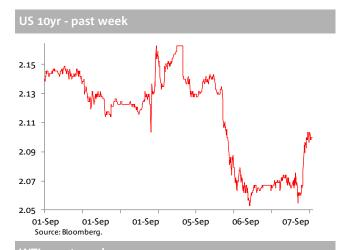
On global stock markets, the S&P 500 was -0.02%. Bond markets saw US 10-years -6.59bp to 2.04%. In commodities, Brent crude oil +0.59% to \$54.52, gold+1.1% to \$1,350, iron ore -1.6% to \$75.61, steam coal -0.3% to \$97.65, met. coal -1.2% to \$200.00. AUD is at 0.8047 and the range since yesterday 5pm Sydney time is 0.7975 to 0.8049.

Markets Today 8 September 2017

Markets









Foreign Exchange							
			Indicative 24hr ranges (**)			Other F	κ
	Last	% chge	Low	High		Last	% chge
AUD	0.8047	0.6	0.7975	0.8049	HKE	7.8131	-0.2
NZD	0.7231	0.4	0.7172	0.7242	CNY	6.4870	-0.6
EUR	1.2023	0.9	1.1914	1.2059	SGD	1.3405	-0.7
GBP	1.3099	0.4	1.3033	1.3116	IDR	13,307	-0.2
JPY	108.44	-0.7	108.05	109.27	THB	33.09	-0.2
CAD	1.2123	-0.8	1.2111	1.2241	KRV	V 1,130	-0.5
AUD/EUR	0.6693	-0.3	0.6668	0.6723	TWI	30.00	-0.2
AUD/JPY	87.27	-0.1	86.89	87.51	PHP	50.86	-0.4
AUD/GBP	0.6143	0.2	0.6117	0.6150	CHF	0.95	-0.6
AUD/NZD	1.1128	0.1	1.1070	1.1145	SEK	7.92	-0.7
AUD/CNH	5.2125	-0.1	5.1968	5.2425			

			Inte	rest Rate	es			
	Indicative Swap Rates				Benchmark 10 Year Bonds			
	Cash	3mth	2Yr	10Yr	<u></u>	Last	chge	Sprd
USD	1.25	1.32	1.50	2.00	USD 10	2.04	-6.59	
AUD	1.50	1.74	1.94	2.75	AUD 10	2.64	3.90	0.60
NZD	1.75	1.95	2.13	3.05	NZD 10	2.76	-1.00	0.72
EUR	0.00	-0.33	-0.20	0.76	CAD 10	1.94	-0.60	-0.10
GBP	0.25	0.28	0.52	1.07	EUR 10	0.31	-4.00	-1.73
JPY	-0.06	-0.03	0.01	0.20	GBP 10	0.97	-3.30	-1.07
CAD	1.00	1.46	1.84	2.22	JPY 10	0.01	-0.20	-2.03

	Last	% day	% y/y
Dow	21,785	-0.10	17.6
S&P 500	2,465	-0.02	12.8
Nasdaq	6,398	0.07	21.1
VIX	11.55	-0.69	-3.3
FTSE	7,397	0.6	8.0
DAX	12,297	0.7	14.4
CAC 40	5,115	0.3	12.2
Nikkei	19,397	0.2	14.4
Shanghai	3,365	-0.6	8.7
Hang Seng	27,523	-0.3	15.1
ASX 200	5,690	0.0	5.6

	Last	Chge*
Australia		
3 mth bill	98.22	0.00
3 Yr bond	97.8	3.00
10 Yr bond	97.43	3.50
3/10 sprd	0.38	-0.50
SPI	5693.0	-19.0

	Commodities*				
	Last	% day			
Oil (Brent)	54.52	0.6			
Oil (WTI)	49.11	-0.1			
Oil (Tapis)	54.85	1.5			
Gold	1350.10	1.1			
CRB	182.87	-0.1			
GS Metals	370.4	0.1			
Aluminium	2088.5	0.0			
Copper	6870.8	-0.1			
Nickel	12095.3	-0.1			
Zinc	3127.5	1.1			
Ch. steel	3986.0	-1.7			
Iron ore	75.6	-1.6			
St. Coal	97.7	-0.3			
Met.coal	200.0	-1.2			
Wheat Chic.	437.3	-1.9			
Sugar	14.0	-1.8			

Prob. of 25bps hike/cut at next meeting						
	bps	%				
RBA	-0.2	-1.0%				
FED	-1	-3.6%				

-0.3

1.0

75.0

129.2

Cotton

Coffee

Please note the high/low FX rates are only an indication. Please refer to your National Dealer for confirmation.

* All near futures contracts, except CRB. GS Metals is Goldman Sachs industrial metals index. Metals prices are CME. Emissions: ICE Dec contracts, Euros
** These are indicative ranges over the past 24 hours; please confirm rates with your NAB dealer

Last is around 6:30am Sydney

Source: Bloomberg

Markets Today 8 September 2017

CALENDAR

	Economic Indicator	Period	Forecast	Consensus	Actual	Previous	GMT	AEST
	7 September 2017 AiG Perf of Construction Index	Aug				60.5	0.30	9.30
	Retail Sales MoM	Jul	0.1	0.2		0.3	2.30	11.30
	Trade Balance	Jul	1500	1000		856.0	2.30	11.30
	Tokyo Avg Office Vacancies	Aug				3.2	3.00	12.00
	Leading Index CI	Jul P		105.1		105.9	6.00 7.00	15.00 16.00
	Industrial Production SA MoM/YoY Halifax House Prices MoM/3m YoY	Jul Aug		0.5/4.6 0.2/2.1		-1.1/2.4 0.4/2.1	8.30	17.30
	Foreign Reserves	Aug		3095		3080.7	9.25	18.25
EC	ECB Main Refinancing/Deposit Facility Rate	Sep 7		0/-0.4		0.0/-0.4	12.45	21.45
	ECB Marginal Lending Facility/Asset Purchase Target	Sep 7		0.25/60		0.3/60.0	12.45	21.45
	Building Permits MoM Initial Jobless Claims	Jul Sep 2		-1 242		2.5 236.0	13.30 13.30	22.30 22.30
	Nonfarm Productivity/Unit Labour costs	2Q F		1.2/0.35		0.9/0.6	13.30	22.30
	Bloomberg Consumer Comfort	Sep 3		,, 55		53.3	14.45	23.45
	Ivey Purchasing Managers Index SA	Aug				60.0	15.00	0.00
	Fed's Mester Speaks on Economic Outlook and Monetary	/ Policy					17.15	2.15
	September 2017 Mfg Activity Volume QoQ	2Q				-0.3	23.45	8.45
	Fed's Dudley Speaks on U.S. Economic Outlook, Moneta					0.5	0.00	9.00
	Fed's George Speaks on the Economic Outlook	,,					1.15	10.15
	GDP SA QoQ/Annualised QoQ	2Q F		0.7/2.9		1.0/4.0	0.50	9.50
	Home Loans/Investment Lending MoM	Jul	1.8	1/		0.5/1.6	2.30	11.30
	Trade Balance CNY Exports/Imports YoY CNY	Aug		334-39 7.7/12.2		321.2 11.2/14.7	3.00 3.00	12.00 12.00
	Trade Balance	Aug Aug		7.7/12.2 48.4		46.7	3.45	12.45
	ExportsImports YoY	Aug		6/10		7.2/11.0	3.45	12.45
AU	RBA's Debelle Participates in Panel in Sydney						4.00	13.00
	Machine Tool Orders YoY	Aug P		30.0		28.0	7.00	16.00
GE GE	Current Account Balance Labor Costs SA QoQ/YoY	Jul 2Q		20.8		23.6 0.5/2.5	7.00 7.00	16.00 16.00
	Industrial Production MoM/YoY	Jul		0.2/0.3		0.5/2.5	9.30	18.30
	Trade Balance	Jul		-3250		-4564.0	9.30	18.30
UK	BoE/TNS Inflation Next 12 Mths	Aug				2.8	9.30	18.30
	RBA Governor Lowe Gives Speech in Sydney	A				0.2	10.30	19.30
UK CA	NIESR GDP Estimate	Aug		15/6.3		0.2 10.9/6.3	13.00 13.30	22.00 22.30
	Net Change in Employment/Unemployment Rate Fed's Harker Speaks on Consumer Finance in Philadelphi	Aug		15/0.3		10.9/0.3	13.45	22.45
	Foreign Direct Investment YoY CNY	Aug				2.3	8-18 Sep release	,5
US	Wholesale Inventories/Trade Sales MoM	Jul F		0.4/		0.4/0.7	15.00	0.00
	Baker Hughes U.S. Rig Count	Sep 8				943.0	18.00	3.00
	Consumer Credit	Jul		15		12.4	20.00	5.00
	9 September 2017 CPI YoY	Aug		1.7/5.7		1.4/5.5	2.30	11.30
	0 September 2017	, lug		2.77 5.7		1.4/ 5.5		
	New Yuan Loans/Aggregate Financing CNY	Aug		950/1300		825.5/1220.0	10-15 Sep release	
	11 September 2017 REINZ House Sales YoY	Aug				-24.5		
	Card Spending Retail MoM/YoY	Aug				-0.5	23.45	8.45
	Machine Orders MoM/YoY	Jul				-1.9	0.50	9.50
	Tertiary Industry Index MoM	Jul				0.0	5.30	14.30
	Machine Tool Orders YoY	Aug P				28.0 222.3	7.00 13.15	16.00 22.15
	Housing Starts Bloomberg Nanos Confidence	Aug Sep 1				222.3		0.00
						59.7	15.00	
						59.7	15.00	
	12 September 2017 ANZ Truckometer Heavy MoM	Aug				59.7 -5.5	15.00 23.00	8.00
JN	12 September 2017 ANZ Truckometer Heavy MoM ANZ Roy Morgan Weekly Consumer Confidence Index	Sep 3				-5.5 113.5	23.00 0.30	8.00 9.30
	12 September 2017 ANZ Truckometer Heavy MoM ANZ Roy Morgan Weekly Consumer Confidence Index PPI MoM	Sep 3 Aug				-5.5 113.5 0.3	23.00 0.30 0.50	8.00 9.30 9.50
AU	12 September 2017 ANZ Truckometer Heavy MoM ANZ Roy Morgan Weekly Consumer Confidence Index PPI MoM NAB Business Conditions/Confidence	Sep 3 Aug Aug				-5.5 113.5 0.3 15.0	23.00 0.30 0.50 2.30	8.00 9.30 9.50 11.30
AU UK	12 September 2017 ANZ Truckometer Heavy MoM ANZ Roy Morgan Weekly Consumer Confidence Index PPI MoM	Sep 3 Aug				-5.5 113.5 0.3	23.00 0.30 0.50	8.00 9.30 9.50
AU UK UK UK	12 September 2017 ANZ Truckometer Heavy MoM ANZ Roy Morgan Weekly Consumer Confidence Index PPI MoM NAB Business Conditions/Confidence CPI MoM/YoY PPI Input NSA MoM/YoY	Sep 3 Aug Aug Aug Aug Aug				-5.5 113.5 0.3 15.0 -0.1 2.4 0.0	23.00 0.30 0.50 2.30 9.30 9.30 9.30	8.00 9.30 9.50 11.30 18.30 18.30
AU UK UK UK UK	12 September 2017 ANZ Truckometer Heavy MoM ANZ Roy Morgan Weekly Consumer Confidence Index PPI MoM NAB Business Conditions/Confidence CPI MoM/YoY CPI Core Yoy PPI Input NSA MoM/YoY PPI Output Core NSA MoM/YoY	Sep 3 Aug Aug Aug Aug Aug Aug				-5.5 113.5 0.3 15.0 -0.1 2.4 0.0 0.1	23.00 0.30 0.50 2.30 9.30 9.30 9.30 9.30	8.00 9.30 9.50 11.30 18.30 18.30 18.30
AU UK UK UK UK UK	12 September 2017 ANZ Truckometer Heavy MoM ANZ Roy Morgan Weekly Consumer Confidence Index PPI MoM NAB Business Conditions/Confidence CPI MoM/YoY CPI Core YoY PPI Input NSA MoM/YoY PPI Output Core NSA MoM/YoY House Price Index YoY	Sep 3 Aug Aug Aug Aug Aug Aug Jul				-5.5 113.5 0.3 15.0 -0.1 2.4 0.0 0.1 4.9	23.00 0.30 0.50 2.30 9.30 9.30 9.30 9.30 9.30 9.30	8.00 9.30 9.50 11.30 18.30 18.30 18.30 18.30
AU UK UK UK UK UK UK US	12 September 2017 ANZ Truckometer Heavy MoM ANZ Roy Morgan Weekly Consumer Confidence Index PPI MoM NAB Business Conditions/Confidence CPI MoM/YoY CPI Core YoY PPI Input NSA MoM/YoY PPI Output Core NSA MoM/YoY House Price Index YoY NFIB Small Business Optimism	Sep 3 Aug				-5.5 113.5 0.3 15.0 -0.1 2.4 0.0 0.1 4.9 105.2	23.00 0.30 0.50 2.30 9.30 9.30 9.30 9.30 9.30 11.00	8.00 9.30 9.50 11.30 18.30 18.30 18.30 18.30 20.00
AU UK UK UK UK UK UK US	12 September 2017 ANZ Truckometer Heavy MoM ANZ Roy Morgan Weekly Consumer Confidence Index PPI MoM NAB Business Conditions/Confidence CPI MoM/YoY CPI Core YoY PPI Input NSA MoM/YoY PPI Output Core NSA MoM/YoY House Price Index YoY	Sep 3 Aug Aug Aug Aug Aug Aug Jul				-5.5 113.5 0.3 15.0 -0.1 2.4 0.0 0.1 4.9	23.00 0.30 0.50 2.30 9.30 9.30 9.30 9.30 9.30	8.00 9.30 9.50 11.30 18.30 18.30 18.30 18.30
AU UK UK UK UK UK US US Wednesda	12 September 2017 ANZ Truckometer Heavy MoM ANZ Roy Morgan Weekly Consumer Confidence Index PPI MoM NAB Business Conditions/Confidence CPI MoM/YoY CPI Core YoY PPI Input NSA MoM/YoY PPI Output Core NSA MoM/YoY House Price Index YoY NFIB Small Business Optimism JOLTS Job Openings ay, 13 September 2017 Food Prices MoM	Sep 3 Aug Aug Aug Aug Aug Aug Jul Aug Jul				-5.5 113.5 0.3 15.0 -0.1 2.4 0.0 0.1 4.9 105.2 6163.0	23.00 0.30 0.50 2.30 9.30 9.30 9.30 9.30 9.30 11.00 15.00	8.00 9.30 9.50 11.30 18.30 18.30 18.30 18.30 18.30 20.00 0.00
AU UK UK UK UK UK US US Wednesda	12 September 2017 ANZ Truckometer Heavy MoM ANZ Roy Morgan Weekly Consumer Confidence Index PPI MoM NAB Business Conditions/Confidence CPI MoM/YoY CPI Core YoY PPI Input NSA MoM/YoY PPI Output Core NSA MoM/YoY House Price Index YoY NFIB Small Business Optimism JOLTS Job Openings 19, 13 September 2017 Food Prices MoM PPI YoY	Sep 3 Aug Aug Aug Aug Aug Jul Aug Jul Aug Jul				-5.5 113.5 0.3 15.0 -0.1 2.4 0.0 0.1 4.9 105.2 6163.0	23.00 0.30 0.50 2.30 9.30 9.30 9.30 9.30 9.30 9.30 9.30 23.45 0.50	8.00 9.30 9.50 11.30 18.30 18.30 18.30 18.30 18.30 0.00 0.00
AU UK UK UK UK UK US US Wednesda NZ	12 September 2017 ANZ Truckometer Heavy MoM ANZ Roy Morgan Weekly Consumer Confidence Index PPI MoM NAB Business Conditions/Confidence CPI MoM/YoY CPI Core YoY PPI Input NSA MoM/YoY PPI Output Core NSA MoM/YoY House Price Index YoY NFIB Small Business Optimism JOLTS Job Openings 19, 13 September 2017 Food Prices MoM PPI YoY Westpac Consumer Conf Index/MoM	Sep 3 Aug Aug Aug Aug Aug Jul Aug Jul Aug Jul				-5.5 113.5 0.3 15.0 -0.1 2.4 0.0 0.1 4.9 105.2 6163.0	23.00 0.30 0.50 2.30 9.30 9.30 9.30 9.30 9.30 11.00 15.00	8.00 9.30 9.50 11.30 18.30 18.30 18.30 18.30 20.00 0.00 8.45 9.50 10.30
AU UK UK UK UK UK US US Wednesda NZ JIN AU	12 September 2017 ANZ Truckometer Heavy MoM ANZ Roy Morgan Weekly Consumer Confidence Index PPI MoM NAB Business Conditions/Confidence CPI MoM/YoY CPI Core YoY PPI Input NSA MoM/YoY PPI Output Core NSA MoM/YoY House Price Index YoY NFIB Small Business Optimism JOLTS Job Openings 39, 13 September 2017 Food Prices MoM PPI YoY Westpac Consumer Conf Index/MoM CPI EU Harmonized MoM/YoY	Sep 3 Aug Aug Aug Aug Aug Aug Aug Jul Aug Jul Aug Jul Aug Aug Jul Aug				-5.5 113.5 0.3 15.0 -0.1 2.4 0.0 0.1 4.9 105.2 6163.0 -0.2 2.6 95.5 0.2	23.00 0.30 0.50 2.30 9.30 9.30 9.30 9.30 9.30 11.00 15.00 23.45 0.50 1.30 7.00	8.00 9.30 9.50 11.30 18.30 18.30 18.30 18.30 18.30 20.00 0.00 8.45 9.50 10.30 16.00
AU UK UK UK UK US US US Wednesda NZ IN AU GE	12 September 2017 ANZ Truckometer Heavy MoM ANZ Roy Morgan Weekly Consumer Confidence Index PPI MoM NAB Business Conditions/Confidence CPI MoM/YoY CPI Core YoY PPI Input NSA MoM/YoY PPI Output Core NSA MoM/YoY House Price Index YoY NFIB Small Business Optimism JOLTS Job Openings 19, 13 September 2017 Food Prices MoM PPI YoY Westpac Consumer Conf Index/MoM	Sep 3 Aug Aug Aug Aug Aug Jul Aug Jul Aug Jul			_	-5.5 113.5 0.3 15.0 -0.1 2.4 0.0 0.1 4.9 105.2 6163.0	23.00 0.30 0.50 2.30 9.30 9.30 9.30 9.30 9.30 11.00 15.00	8.00 9.30 9.50 11.30 18.30 18.30 18.30 18.30 20.00 0.00 8.45 9.50 10.30
AU UK UK UK UK US US Wednesda NZ JN AU GE UK UK	12 September 2017 ANZ Truckometer Heavy MoM ANZ Roy Morgan Weekly Consumer Confidence Index PPI MoM NAB Business Conditions/Confidence CPI MoM/YoY CPI Core YoY PPI Input NSA MoM/YoY PPI Output Core NSA MoM/YoY House Price Index YoY NFIB Small Business Optimism JOLTS Job Openings 19, 13 September 2017 Food Prices MoM PPI YoY Westpac Consumer Conf Index/MoM CPI EU Harmonized MoM/YoY Claimant Count Rate Jobless Claims Change Average Weekly Earnings/ex bonus 3M/YoY	Sep 3 Aug Aug Aug Aug Aug Jul Jul Jul Jul Jul Jul Jul Jul Jul Jul				-5.5 113.5 0.3 15.0 -0.1 2.4 0.0 0.1 4.9 105.2 6163.0 -0.2 2.6 95.5 0.2 2.3 -4.2 2.1	23.00 0.30 0.50 2.30 9.30 9.30 9.30 9.30 9.30 9.30 11.00 15.00 23.45 0.50 1.30 7.00 9.30 9.30 9.30	8.00 9.30 9.50 11.30 18.30 18.30 18.30 18.30 20.00 0.00 8.45 9.50 10.30 16.00 18.30 18.30
AU UK UK UK UK UK US US US Wednesda NZ IN AU GE UK UK	12 September 2017 ANZ Truckometer Heavy MoM ANZ Roy Morgan Weekly Consumer Confidence Index PPI MoM NAB Business Conditions/Confidence CPI MoM/YoY CPI Core YoY PPI Input NSA MoM/YoY PPI Input NSA MoM/YoY HOUSE Price Index YoY NFIB Small Business Optimism JOLTS Job Openings JOLTS	Sep 3 Aug Aug Aug Aug Aug Aug Jul Aug Jul Aug Jul Aug Jul Aug Jul Jul Jul Jul Jul			_	-5.5 113.5 0.3 15.0 -0.1 2.4 0.0 0.1 4.9 105.2 6163.0 -0.2 2.6 95.5 0.2 2.3 -4.2 2.1	23.00 0.30 0.50 2.30 9.30 9.30 9.30 9.30 9.30 11.00 15.00 23.45 0.50 1.30 7.00 9.30 9.30 9.30 9.30 9.30 9.30	8.00 9.30 9.50 11.30 18.30 18.30 18.30 18.30 20.00 0.00 8.45 9.50 10.30 16.00 18.30 18.30 18.30
AU UK UK UK UK US US Wednesda NZ IN AU GE UK UK UK	12 September 2017 ANZ Truckometer Heavy MoM ANZ Roy Morgan Weekly Consumer Confidence Index PPI MoM NAB Business Conditions/Confidence CPI MoM/YoY CPI Core YoY PPI Input NSA MoM/YoY PPI Input NSA MoM/YoY HOuse Price Index YoY NFIB Small Business Optimism JOLTS Job Openings 39, 13 September 2017 Food Prices MoM PPI YoY Westpac Consumer Conf Index/MoM CPI EU Harmonized MoM/YoY Claimant Count Rate Jobless Claims Change Average Weekly Earnings/ex bonus 3M/YoY ILO Unemployment Rate/Employment change 3Mths Industrial Production SA MoM/YoY	Sep 3 Aug Aug Aug Aug Aug Jul Aug Jul Aug Jul Aug Jul Aug Jul				-5.5 113.5 0.3 15.0 -0.1 2.4 0.0 0.1 4.9 105.2 6163.0	23.00 0.30 0.50 2.30 9.30 9.30 9.30 9.30 9.30 11.00 15.00 23.45 0.50 1.30 7.00 9.30 9.30 9.30 9.30 9.30 9.30 9.30	8.00 9.30 9.50 11.30 18.30 18.30 18.30 18.30 20.00 0.00 8.45 9.50 10.30 16.00 18.30 18.30 18.30 19.00
AU UK UK UK UK UK US US US Wednesd: NZ IN AU GE UK UK UK UK UK UK EC EC	12 September 2017 ANZ Truckometer Heavy MoM ANZ Roy Morgan Weekly Consumer Confidence Index PPI MoM NAB Business Conditions/Confidence CPI MoM/YoY CPI Core YoY PPI Input NSA MoM/YoY PPI Output Core NSA MoM/YoY House Price Index YoY NFIB Small Business Optimism JOLTS Job Openings 19, 13 September 2017 Food Prices MoM PPI YoY Westpac Consumer Conf Index/MoM CPI EU Harmonized MoM/YoY Claimant Count Rate Jobless Claims Change Average Weekly Earnings/ex bonus 3M/YoY ILO Unemployment Rate/Employment change 3Mths Industrial Production SA MoM/YoY Employment QoQ/YoY	Sep 3 Aug Aug Aug Aug Aug Aug Aug Jul Aug Jul Aug Jul				-5.5 113.5 0.3 15.0 -0.1 2.4 0.0 0.1 4.9 105.2 6163.0 -0.2 2.6 95.5 0.2 2.3 -4.2 2.1	23.00 0.30 0.50 2.30 9.30 9.30 9.30 9.30 9.30 11.00 15.00 23.45 0.50 1.30 7.00 9.30 9.30 9.30 9.30 9.30 9.30 9.30 9	8.00 9.30 9.50 11.30 18.30 18.30 18.30 18.30 20.00 0.00 8.45 9.50 10.30 16.00 18.30 18.30 18.30 19.00 19.00
AU UK UK UK UK UK US US VS Wednesda NZ IN AU GE UK UK UK UK UC EC CCA	12 September 2017 ANZ Truckometer Heavy MoM ANZ Roy Morgan Weekly Consumer Confidence Index PPI MoM NAB Business Conditions/Confidence CPI MoM/YoY CPI Core YoY PPI Input NSA MoM/YoY PPI Input NSA MoM/YoY HOuse Price Index YoY NFIB Small Business Optimism JOLTS Job Openings 39, 13 September 2017 Food Prices MoM PPI YoY Westpac Consumer Conf Index/MoM CPI EU Harmonized MoM/YoY Claimant Count Rate Jobless Claims Change Average Weekly Earnings/ex bonus 3M/YoY ILO Unemployment Rate/Employment change 3Mths Industrial Production SA MoM/YoY	Sep 3 Aug Aug Aug Aug Aug Jul Aug Jul Aug Jul Aug Jul Aug Jul		0.3		-5.5 113.5 0.3 15.0 -0.1 2.4 0.0 0.1 4.9 105.2 6163.0 -0.2 2.6 95.5 0.2 2.3 -4.2 2.1 4.4 -0.6 0.4	23.00 0.30 0.50 2.30 9.30 9.30 9.30 9.30 9.30 11.00 15.00 23.45 0.50 1.30 7.00 9.30 9.30 9.30 9.30 9.30 9.30 9.30	8.00 9.30 9.50 11.30 18.30 18.30 18.30 18.30 20.00 0.00 8.45 9.50 10.30 16.00 18.30 18.30 18.30 19.00
AU UK UK UK UK UK US US Wednesd: NZ IN AU GE UK	12 September 2017 ANZ Truckometer Heavy MoM ANZ Roy Morgan Weekly Consumer Confidence Index PPI MoM NAB Business Conditions/Confidence CPI MoM/YoY CPI Core YoY PPI Input NSA MoM/YoY PPI Output Core NSA MoM/YoY House Price Index YoY NFIB Small Business Optimism JOLTS Job Openings 19, 13 September 2017 Food Prices MoM PPI YoY Westpac Consumer Conf Index/MoM CPI EU Harmonized MoM/YoY Claimant Count Rate Jobless Claims Change Average Weekly Earnings/ex bonus 3M/YoY ILO Unemployment Rate/Employment change 3Mths Industrial Production SA MoM/YoY Teranet/National Bank HPI MoM/YoY PPI Final Demand MoM/YoY PPI Final Demand MoM/YoY PPI Ex Food and Energy MoM/YoY	Sep 3 Aug Aug Aug Aug Aug Aug Aug Jul Aug Jul Aug Jul		0.3 0.2		-5.5 113.5 0.3 15.0 -0.1 2.4 0.0 0.1 4.9 105.2 6163.0 -0.2 2.6 95.5 0.2 2.3 -4.2 2.1 4.4 -0.6 0.4 2.0 -0.1 -0.1	23.00 0.30 0.50 2.30 9.30 9.30 9.30 9.30 9.30 9.30 11.00 15.00 23.45 0.50 1.30 7.00 9.30 9.30 9.30 9.30 10.00 10.00 13.30 13.30 13.30	8.00 9.30 9.50 11.30 18.30 18.30 18.30 18.30 18.30 20.00 0.00 8.45 9.50 10.30 16.00 18.30 18.30 18.30 19.00 19.00 22.30 22.30 22.30
AU UK UK UK UK UK US US Wednesda NZ IN AU GE UK	12 September 2017 ANZ Truckometer Heavy MoM ANZ Roy Morgan Weekly Consumer Confidence Index PPI MoM NAB Business Conditions/Confidence CPI MoM/YoY CPI Core YoY PPI Input NSA MoM/YoY PPI Output Core NSA MoM/YoY House Price Index YoY NFIB Small Business Optimism JOLTS Job Openings JOLTS	Sep 3 Aug Aug Aug Aug Aug Aug Aug Jul Aug Jul Aug Jul				-5.5 113.5 0.3 15.0 -0.1 2.4 0.0 0.1 4.9 105.2 6163.0 -0.2 2.6 95.5 0.2 2.3 -4.2 2.1 4.4 -0.6 0.4 2.0 -0.1 -0.1 -0.1	23.00 0.30 0.50 2.30 9.30 9.30 9.30 9.30 9.30 9.30 11.00 15.00 23.45 0.50 1.30 7.00 9.30 9.30 9.30 9.30 10.00 10.00 11.30 13.30 13.30 13.30 13.30	8.00 9.30 9.50 11.30 18.30 18.30 18.30 18.30 20.00 0.00 8.45 9.50 10.30 16.00 18.30 18.30 18.30 18.30 20.00 2
AU UK UK UK UK UK UK US Wednesd NZ NI NA NI NA UGE UK	12 September 2017 ANZ Truckometer Heavy MoM ANZ Roy Morgan Weekly Consumer Confidence Index PPI MoM NAB Business Conditions/Confidence CPI MoM/YoY CPI Core YoY PPI Input NSA MoM/YoY PPI Output Core NSA MoM/YoY House Price Index YoY NFIB Small Business Optimism JOLTS Job Openings ay, 13 September 2017 Food Prices MoM PPI YoY Westpac Consumer Conf Index/MoM CPI EU Harmonized MoM/YoY Claimant Count Rate Jobless Claims Change Average Weekly Earnings/ex bonus 3M/YoY ILO Unemployment Rate/Employment change 3Mths Industrial Production SA MoM/YoY Employment QoQ/YoY Teranet/National Bank HPI MoM/YoY PPI Ex Food and Energy MoM/YoY PPI Ex Food, Energy, Trade MoM/YoY Monthly Budget Statement	Sep 3 Aug Aug Aug Aug Aug Aug Aug Jul Aug Jul Aug Jul				-5.5 113.5 0.3 15.0 -0.1 2.4 0.0 0.1 4.9 105.2 6163.0 -0.2 2.6 95.5 0.2 2.3 -4.2 2.1 4.4 -0.6 0.4 2.0 -0.1 -0.1	23.00 0.30 0.50 2.30 9.30 9.30 9.30 9.30 9.30 9.30 11.00 15.00 23.45 0.50 1.30 7.00 9.30 9.30 9.30 9.30 10.00 10.00 13.30 13.30 13.30	8.00 9.30 9.50 11.30 18.30 18.30 18.30 18.30 18.30 20.00 0.00 8.45 9.50 10.30 16.00 18.30 18.30 18.30 19.00 19.00 22.30 22.30 22.30
AU UK UK UK UK UK US US Wednesd: NZ IN AU GE UK	12 September 2017 ANZ Truckometer Heavy MoM ANZ Roy Morgan Weekly Consumer Confidence Index PPI MoM NAB Business Conditions/Confidence CPI MoM/YoY CPI Core YoY PPI Input NSA MoM/YoY PPI Output Core NSA MoM/YoY House Price Index YoY NFIB Small Business Optimism JOLTS Job Openings ay, 13 September 2017 Food Prices MoM PPI YoY Westpac Consumer Conf Index/MoM CPI EU Harmonized MoM/YoY Claimant Count Rate Jobless Claims Change Average Weekly Earnings/ex bonus 3M/YoY ILO Unemployment Rate/Employment change 3Mths Industrial Production SA MoM/YoY Employment QoQ/YoY Terranet/National Bank HPI MoM/YoY PPI Ex Food and Energy MoM/YoY PPI Ex Food, Energy, Trade MoM/YoY Monthly Budget Statement g Central Bank Interest Rate Announcements	Sep 3 Aug Aug Aug Aug Aug Jul Aug Jul Aug Jul Aug Jul Aug Jul Aug Jul Aug		0.2		-5.5 113.5 0.3 15.0 -0.1 2.4 0.0 0.1 4.9 105.2 6163.0 -0.2 2.6 95.5 0.2 2.3 -4.2 2.1 4.4 -0.6 0.4 2.0 -0.1 -0.1 0.0 -42.9	23.00 0.30 0.50 2.30 9.30 9.30 9.30 9.30 9.30 9.30 11.00 15.00 23.45 0.50 1.30 7.00 9.30 9.30 9.30 9.30 10.00 10.00 11.30 13.30 13.30 13.30 13.30	8.00 9.30 9.50 11.30 18.30 18.30 18.30 18.30 20.00 0.00 8.45 9.50 10.30 16.00 18.30 18.30 18.30 18.30 20.00 2
AU UK UK UK UK UK US US Wednesd: NZ IN AU GE UK	12 September 2017 ANZ Truckometer Heavy MoM ANZ Roy Morgan Weekly Consumer Confidence Index PPI MoM NAB Business Conditions/Confidence CPI MoM/YoY CPI Core Yoy PPI Input NSA MoM/YoY PPI Output Core NSA MoM/YoY House Price Index YoY NFIB Small Business Optimism JOLTS Job Openings 39, 13 September 2017 Food Prices MoM PPI YoY Westpac Consumer Conf Index/MoM CPI EU Harmonized MoM/YoY Claimant Count Rate Jobless Claims Change Average Weekly Earnings/ex bonus 3M/YoY ILO Unemployment Rate/Employment change 3Mths Industrial Production SA MoM/YoY Erranet/National Bank HPI MoM/YoY PPI Ex Food and Energy MoM/YoY PPI Ex Food and Energy MoM/YoY Monthly Budget Statement g Central Bank Interest Rate Announcements RBA	Sep 3 Aug Aug Aug Aug Aug Aug Aug Jul Aug Jul Aug Jul	1.50%		_	-5.5 113.5 0.3 15.0 -0.1 2.4 0.0 0.1 4.9 105.2 6163.0 -0.2 2.6 95.5 0.2 2.3 -4.2 2.1 4.4 -0.6 0.4 2.0 -0.1 -0.1 0.0 -42.9	23.00 0.30 0.50 2.30 9.30 9.30 9.30 9.30 9.30 9.30 11.00 15.00 23.45 0.50 1.30 7.00 9.30 9.30 9.30 9.30 10.00 10.00 11.30 13.30 13.30 13.30 13.30	8.00 9.30 9.50 11.30 18.30 18.30 18.30 18.30 20.00 0.00 8.45 9.50 10.30 16.00 18.30 18.30 18.30 18.30 20.00 2
AU UK UK UK UK UK UK US US Wednesda NZ IN AU GE UK	12 September 2017 ANZ Truckometer Heavy MoM ANZ Roy Morgan Weekly Consumer Confidence Index PPI MoM NAB Business Conditions/Confidence CPI MoM/YoY CPI Core YoY PPI Input NSA MoM/YoY PPI Output Core NSA MoM/YoY House Price Index YoY NFIB Small Business Optimism JOLTS Job Openings ay, 13 September 2017 Food Prices MoM PPI YoY Westpac Consumer Conf Index/MoM CPI EU Harmonized MoM/YoY Claimant Count Rate Jobless Claims Change Average Weekly Earnings/ex bonus 3M/YoY ILO Unemployment Rate/Employment change 3Mths Industrial Production SA MoM/YoY Employment QoQ/YoY Teranet/National Bank HPI MoM/YoY PPI Final Demand MoM/YoY PPI Ex Food, Energy, Trade MoM/YoY Monthly Budget Statement g Central Bank Interest Rate Announcements RBA ooC	Sep 3 Aug Aug Aug Aug Aug Aug Aug Jul Aug Jul Aug Jul		1.50%	_	-5.5 113.5 0.3 15.0 -0.1 2.4 0.0 0.1 4.9 105.2 6163.0 -0.2 2.6 95.5 0.2 2.3 -4.2 2.1 4.4 -0.6 0.4 2.0 -0.1 -0.1 -0.1 0.0 -42.9	23.00 0.30 0.50 2.30 9.30 9.30 9.30 9.30 9.30 9.30 11.00 15.00 23.45 0.50 1.30 7.00 9.30 9.30 9.30 9.30 10.00 10.00 11.30 13.30 13.30 13.30 13.30	8.00 9.30 9.50 11.30 18.30 18.30 18.30 18.30 20.00 0.00 8.45 9.50 10.30 16.00 18.30 18.30 18.30 18.30 20.00 2
AU UK UK UK UK UK UK US US Wednesd: NZ IN AU GE UK	12 September 2017 ANZ Truckometer Heavy MoM ANZ Roy Morgan Weekly Consumer Confidence Index PPI MoM NAB Business Conditions/Confidence CPI MoM/YoY CPI Core YoY PPI Input NSA MoM/YoY PPI Output Core NSA MoM/YoY House Price Index YoY NFIB Small Business Optimism JOLTS Job Openings ay, 13 September 2017 Food Prices MoM PPI YoY Westpac Consumer Conf Index/MoM CPI EU Harmonized MoM/YoY Claimant Count Rate Jobless Claims Change Average Weekly Earnings/ex bonus 3M/YoY ILO Unemployment Rate/Employment change 3Mths Industrial Production SA MoM/YoY Employment QoQ/YoY Teranet/National Bank HPI MoM/YoY PPI Final Demand MoM/YoY PPI Ex Food, Energy, Trade MoM/YoY Monthly Budget Statement g Central Bank Interest Rate Announcements RBA ooC	Sep 3 Aug Aug Aug Aug Aug Jul Aug Jul Aug Jul Jul Aug Jul Aug Jul Aug	1.50% -0.4%	0.2	_	-5.5 113.5 0.3 15.0 -0.1 2.4 0.0 0.1 4.9 105.2 6163.0 -0.2 2.6 95.5 0.2 2.3 -4.2 2.1 4.4 -0.6 0.4 2.0 -0.1 -0.1 0.0 -42.9	23.00 0.30 0.50 2.30 9.30 9.30 9.30 9.30 9.30 9.30 11.00 15.00 23.45 0.50 1.30 7.00 9.30 9.30 9.30 9.30 10.00 10.00 11.30 13.30 13.30 13.30 13.30	8.00 9.30 9.50 11.30 18.30 18.30 18.30 18.30 20.00 0.00 8.45 9.50 10.30 16.00 18.30 18.30 18.30 18.30 20.00 2
AU UK UK UK UK UK UK US US Wednesd: NZ IN AU GE UK	12 September 2017 ANZ Truckometer Heavy MoM ANZ Roy Morgan Weekly Consumer Confidence Index PPI MoM NAB Business Conditions/Confidence CPI MoM/YoY CPI Core Yoy PPI Input NSA MoM/YoY PPI Output Core NSA MoM/YoY House Price Index YoY NFIB Small Business Optimism JOLTS Job Openings 39, 13 September 2017 Food Prices MoM PPI YoY Westpac Consumer Conf Index/MoM CPI EU Harmonized MoM/YoY Claimant Count Rate Jobless Claims Change Average Weekly Earnings/ex bonus 3M/YoY ILO Unemployment Rate/Employment change 3Mths Industrial Production SA MoM/YoY Erranet/National Bank HPI MoM/YoY PPI Ex Food and Energy MoM/YoY PPI Ex Food, Energy, Trade MoM/YoY Monthly Budget Statement g Central Bank Interest Rate Announcements RBA	Sep 3 Aug Aug Aug Aug Aug Aug Aug Jul Aug Jul Aug Jul		1.50%	_	-5.5 113.5 0.3 15.0 -0.1 2.4 0.0 0.1 4.9 105.2 6163.0 -0.2 2.6 95.5 0.2 2.3 -4.2 2.1 4.4 -0.6 0.4 2.0 -0.1 -0.1 -0.1 0.0 -42.9	23.00 0.30 0.50 2.30 9.30 9.30 9.30 9.30 9.30 9.30 11.00 15.00 23.45 0.50 1.30 7.00 9.30 9.30 9.30 9.30 10.00 10.00 11.30 13.30 13.30 13.30 13.30	8.00 9.30 9.50 11.30 18.30 18.30 18.30 18.30 20.00 0.00 8.45 9.50 10.30 16.00 18.30 18.30 18.30 18.30 20.00 2
AU UK UK UK UK UK US Wednesda NZ NZ NI N GE UK	12 September 2017 ANZ Truckometer Heavy MoM ANZ Roy Morgan Weekly Consumer Confidence Index PPI MoM NAB Business Conditions/Confidence CPI MoM/YoY CPI Core YoY PPI Output Core NSA MoM/YoY HOUSE Price Index YoY NFIB Small Business Optimism JOLTS Job Openings 19, 13 September 2017 Food Prices MoM PPI YoY Westpac Consumer Conf Index/MoM CPI EU Harmonized MoM/YoY Claimant Count Rate Jobless Claims Change Average Weekly Earnings/ex bonus 3M/YoY ILO Unemployment Rate/Employment change 3Mths Industrial Production SA MoM/YoY Employment QoQ/YoY Teranet/National Bank HPI MoM/YoY PPI Ex Food, Energy, Trade MoM/YoY PPI Ex Food and Energy MoM/YoY Monthly Budget Statement g Central Bank Interest Rate Announcements RBA Joc LB RESERVE J RESERVE	Sep 3 Aug Aug Aug Aug Aug Aug Jul Aug Jul Aug Jul Aug Jul	-0.4%	1.50% -0.4%		-5.5 113.5 0.3 15.0 -0.1 2.4 0.0 0.1 4.9 105.2 6163.0 -0.2 2.6 95.5 0.2 2.3 -4.2 2.1 4.4 -0.6 0.4 2.0 -0.1 -0.1 0.0 -42.9 1.50% 0.75% 0.4% 0.25%	23.00 0.30 0.50 2.30 9.30 9.30 9.30 9.30 9.30 9.30 11.00 15.00 23.45 0.50 1.30 7.00 9.30 9.30 9.30 9.30 10.00 10.00 11.30 13.30 13.30 13.30 13.30	8.00 9.30 9.50 11.30 18.30 18.30 18.30 18.30 20.00 0.00 8.45 9.50 10.30 16.00 18.30 18.30 18.30 18.30 20.00 2

GMT: Greenwich Mean Time; AEST: Australian Eastern Standard Time

Markets Today 8 September 2017

CONTACT DETAILS

Authors

David de Garis Director, Economics +61 3 8641 3045 david.degaris@nab.com.au

Ray Attrill Global Co-Head of FX Strategy +61 2 9237 1848 ray.attrill@nab.com.au

Rodrigo Catril **Currency Strategist** +61 2 9293 7109 rodrigo.h.catril@nab.com.au

Tapas Strickland **Economist** +61 2 9237 1980 tapas.strickland@nab.com.au

Markets Research

Peter Jolly Global Head of Research +61 2 9237 1406 peter.jolly@nab.com.au

Group Economics

Alan Oster **Chief Economist** +61 3 8634 2927 alan_oster@national.com.au

Important Notice

This document has been prepared by National Australia Bank Limited ABN 12 004 044 937 AFSL 230686 ("NAB"). Any advice contained in this document has been prepared without taking into account your objectives, financial situation or needs. Before acting on any advice in this document, NAB recommends that you consider whether the advice is appropriate for your circumstances. NAB recommends that you obtain and consider the relevant Product Disclosure Statement or other disclosure document, before making any decision about a product including whether to acquire or to continue to hold it.

Please click here to view our disclaimer and terms of use.