Agribusiness at a glance November 2024

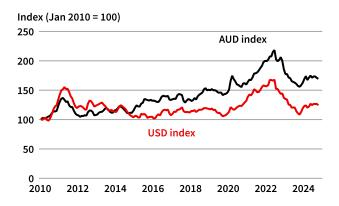


NAB Group Economics

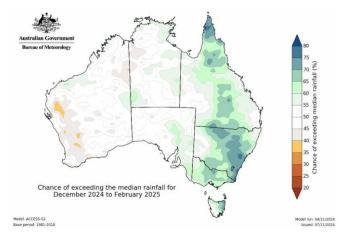
Overview

- The NAB Rural Commodities Index was slightly softer in October – down by 0.8% month-on-month in Australian dollar (AUD) terms. The decline was larger in US dollar terms, down by 1.8%, as the AUD gave up some of the gains it made in September.
- There were divergent trends among individual agricultural commodities. Cattle prices trended lower across October, while barley and oats were also softer. In contrast, wheat prices stabilised following a recovery from its lows of late August.
- Rainfall conditions remained mixed in October with very weak rainfall in Tasmania, western & eastern Victoria, south-eastern NSW, southern Queensland, south-western WA, south-eastern & northern SA and inland NT. In contrast, there was strong rainfall in most of WA, western SA and the north of NT and Queensland.
- The BoM's forecasts for December through February see above average rainfall across most of eastern Australia, while the rest of the country sees broadly average rainfall. Northern and eastern Australia are expected to record unusually high minimum temperatures. Climatic conditions, as measured by the El Nino-Southern Oscillation (ENSO) index, are expected to remain neutral in the near term but edging closer to El Nino (though not reaching) thresholds in mid-autumn.
- From a broader economic perspective, we have pushed our back our forecast for the RBA's first rate cut to May 2025 (from February), given that labour market conditions have been stronger than expected. US economic policy is set to change (following the election of Donald Trump as president) but there remains uncertainty around the timing and scale of these changes. We have lowered the forecast for the AUD/USD to US 66 cents at the end of 2024, reflecting the continuing strength of the US economy and the policy shifts likely under the new US administration, including tariff increases. We now expect the AUD to weaken in the first half of 2025, before moving up to US 67 cents by the end of 2025.

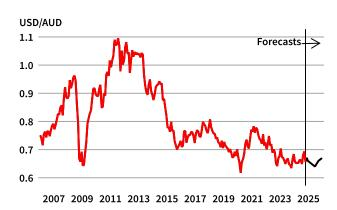
NAB Rural Commodities Index



BOM rainfall forecast - December through February



Weaker AUD outlook post US election



The Forward View Global November 2024

Group Economics

Alan Oster Group Chief Economist +(61 0) 414 444 652

Jacqui Brand Executive Assistant +(61 0) 477 716 540

Dean Pearson Head of Behavioural & Industry Economics +(61 0) 457 517 342

Australian Economics and Commodities

Gareth Spence Head of Australian Economics +(61 0) 422 081 046

Behavioural & Industry Economics

Robert De Iure Senior Economist – Behavioural & Industry Economics +(61 0) 477 723 769

Brien McDonald Senior Economist – Behavioural & Industry Economics +(61 0) 455 052 520

Thao Nguyen Economist – Data & Analytics +(61 0) 451 203 008

International Economics

Tony Kelly Senior Economist +(61 0) 477 746 237

Gerard Burg Senior Economist – International +(61 0) 477 723 768

Global Markets Research

Skye Masters Head of Research Markets, Corporate & Institutional Banking +(61 2) 9295 1196

Important notice

This document has been prepared by National Australia Bank Limited ABN 12 004 044 937 AFSL 230686 ("NAB"). Any advice contained in this document has been prepared without taking into account your objectives, financial situation or needs. Before acting on any advice in this document, NAB recommends that you consider whether the advice is appropriate for your circumstances.

NAB recommends that you obtain and consider the relevant Product Disclosure Statement or other disclosure document, before making any decision about a product including whether to acquire or to continue to hold it.

Please click here to view our disclaimer and terms of use.